

SOUTHERN CALIFORNIA ASSOCIATION OF GOVERNMENTS 900 Wilshire Blvd., Ste. 1700 Los Angeles, CA 90017 T: (213) 236–1800 www.scag.ca.gov

REGIONAL COUNCIL OFFICERS

President Alan D. Wapner, San Bernardino County Transportation Authority

First Vice President Bill Jahn, Big Bear Lake

Second Vice President Randon Lane, Murrieta

Immediate Past President Margaret E. Finlay, Duarte

COMMITTEE CHAIRS

Executive/Administration Alan D. Wapner, San Bernardino County Transportation Authority

Community, Economic & Human Development Peggy Huang, Transportation Corridor Agencies

Energy & Environment Linda Parks, Ventura County

Transportation
Curt Hagman, San Bernardino
County

REGULAR MEETING

EXECUTIVE/ ADMINISTRATION COMMITTEE

Thursday, March 7, 2019 9:00

SCAG MAIN OFFICE 900 Wilshire Blvd., Ste. 1700 Policy B Meeting Room Los Angeles, CA 90017 (213) 236-1800

If members of the public wish to review the attachments or have any questions on any of the agenda items, please contact Tess Rey-Chaput at (213) 236-1908 or via email at REY@scag.ca.gov. Agendas & Minutes for the Executive/Administration Committee are also available at: www.scag.ca.gov/committees

SCAG, in accordance with the Americans with Disabilities Act (ADA), will accommodate persons who require a modification of accommodation in order to participate in this meeting. SCAG is also committed to helping people with limited proficiency in the English language access the agency's essential public information and services. You can request such assistance by calling (213) 236-1908. We request at least 72 hours (three days) notice to provide reasonable accommodations and will make every effort to arrange for assistance as soon as possible.



EXECUTIVE/ADMINISTRATION COMMITTEE AGENDA

Executive/Administration Committee Members – March 2019

1. Hon. Alan Wapner

Chair, SBCTA Representative

2. Hon. Bill Jahn

1st Vice Chair, Big Bear Lake, RC District 11

3. Hon. Randon Lane

2nd Vice Chair, Murrieta, RC District 5

4. Hon. Margaret Finlay

Imm. Past Chair, Duarte, RC District 35

5. Hon. Peggy Huang

CEHD Chair, TCA Representative

6. Hon. James Mulvihill

CEHD Vice Chair, San Bernardino, RC District 7

7. Sup. Linda Parks

EEC Chair, Ventura County Rep.

8. Sup. Luis Plancarte

EEC Vice Chair, Imperial County Rep.

9. Sup. Curt Hagman

TC Chair, San Bernardino County Rep.

10. Hon. Cheryl Viegas-Walker

TC Vice Chair, El Centro, RC District 1

11. Hon. Clint Lorimore

LCMC Chair, Eastvale, RC District 4

12. Hon. Margaret Clark

LCMC Vice Chair, Rosemead, RC District 32

13. Hon. Frank Navarro

Pres. Appt., Colton, RC District 6

14. Hon. Fred Minagar

Pres. Appt., Laguna Niguel, RC District 12

15. Hon. Judy Mitchell

Pres. Appt., Rolling Hills Estates, RC District 40

16. Hon. Carmen Ramirez

Pres. Appt., Oxnard, RC District 45

17. Randall Lewis, Ex-Officio Member, Business Representative



EXECUTIVE/ADMINISTRATION COMMITTEE AGENDA

Southern California Association of Governments 900 Wilshire Boulevard, Suite 1700 – Policy B Meeting Room Los Angeles, California 90017 Thursday, March 7, 2019 9:00 AM

The Executive/Administration Committee may consider and act upon any of the items on the agenda regardless of whether they are listed as Information or Action items.

CALL TO ORDER AND PLEDGE OF ALLEGIANCE

(The Honorable Alan D. Wapner, Chair)

PUBLIC COMMENT PERIOD

Members of the public desiring to speak on items on the agenda, or items not on the agenda, but within the purview of the Committee, must fill out and present a Public Comment Card to the Assistant prior to speaking. Comments will be limited to three (3) minutes per speaker. The Chair has the discretion to reduce the time limit based upon the number of speakers and may limit the total time for all public comments to twenty (20) minutes.

REVIEW AND PRIORITIZE AGENDA ITEMS

ACTION/DISCUSSION ITEM

Item No. 1 - Approval of the Fiscal Year 2019-20 Draft Comprehensive Budget pg. 6
() # @ -))

RECOMMENDED ACTION:

Recommend that the Regional Council: 1) approve the Fiscal Year 2019-20 (FY 2019-20) Draft Comprehensive Budget, which includes the Draft Overall Work Program (OWP), the General Fund Budget and Membership Assessment, the Indirect Cost Budget, and the Fringe Benefits Budget; and 2) authorize the release of the Draft OWP to initiate the 30-day public comment period, and transmit the General Fund Budget and Membership Assessment to the General Assembly on May 2, 2019.

CONSENT CALENDAR

Approval Items

Item No. 2 - Minutes of the Meeting - February 7, 2019	pg. 71
Item No. 3 - Contract amendment that exceeds \$75,000: Contract No. 12- 019-C1, Monthly Managed Information Technology	pg. 76
ltem No. 4 - Contracts \$200,000 or Greater: Contract 19-020-C01, Greater El Monte/Baldwin Park Bike Friendly	pg. 84
Item No. 5 - Contracts \$200,000 or Greater: 19-019-C01, Multimodal Regional Corridor Plan for Arrow Highway	pg. 95
ltem No. 6 - AB 185 (Grayson, Cervantes) — California Transportation Commission: Joint Meetings	pg. 109



EXECUTIVE/ADMINISTRATION COMMITTEE AGENDA

Item No. 7 - SB 168 (Wieckowski) – Climate change: Chief Officer of Climate Adaptation and Resilience.	pg. 113
Receive and File	
Item No. 8 - SCAG Sustainable Communities Program	pg. 116
Item No. 9 - March State and Federal Legislative Monthly Update	pg. 123
Item No. 10 - Purchase Orders more than \$5,000 but less than \$200,000; Contracts more than \$25,000 but less than \$75,000	pg. 126

PRESIDENT'S REPORT

(The Honorable Alan D. Wapner, Chair)

EXECUTIVE DIRECTOR'S REPORT

(Darin Chidsey, Interim Executive Director)

FUTURE AGENDA ITEM/S

ANNOUNCEMENT/S

ADJOURNMENT

The next meeting of the Executive/Administration Committee is scheduled for Thursday, April 4, 2019 at the SCAG main office, 900 Wilshire Boulevard, Suite 1700, Los Angeles, CA 90017



Southern California Association of Governments 900 Wilshire Boulevard, Suite 1700, Los Angeles, California 90017

March 7, 2019

INTERIM

EXECUTIVE DIRECTOR'S

APPROVAL

To: Executive/Administration Committee (EAC)

Regional Council (RC)

Darin Chidsey, Interim Executive Director, 213-236-1836

chidsey@scag.ca.gov

Subject: Approval of the Fiscal Year 2019-20 Draft Comprehensive

Budget

From:

RECOMMENDED ACTION:

Recommend that the Regional Council: 1) approve the Fiscal Year 2019-20 (FY 2019-20) Draft Comprehensive Budget, which includes the Draft Overall Work Program (OWP), the General Fund Budget and Membership Assessment, the Indirect Cost Budget, and the Fringe Benefits Budget; and 2) authorize the release of the Draft OWP to initiate the 30-day public comment period, and transmit the General Fund Budget and Membership Assessment to the General Assembly on May 2, 2019.

STRATEGIC PLAN:

This item supports the following Strategic Plan Goal 7: Secure funding to support agency priorities to effectively and efficiently deliver work products.

EXECUTIVE SUMMARY:

SCAG is required by federal and state law to develop the OWP Budget and the Indirect Cost Budget each year. Additionally, SCAG's Bylaws require the adoption of an annual budget. Staff has developed the FY 2019-20 Draft Comprehensive Budget that includes: the Draft Overall Work Program; the General Fund Budget and Membership Assessment; the Indirect Cost Budget; and the Fringe Benefits Budget. The proposed FY 2019-20 Comprehensive Budget is \$89.1 million, which is \$1.6 million or 1.7% less than the adopted FY 2018-19 Comprehensive Budget of \$90.7 million.

The FY 2019-20 Comprehensive Budget will be submitted to the Regional Council for final approval on May 2, 2019. Additionally, the General Fund Budget and the Membership Assessment will be forwarded to the General Assembly for approval on May 2, 2019.

BACKGROUND:

As a Metropolitan Planning Organization (MPO), SCAG is required by the Federal Highway Administration (FHWA), the Federal Transit Administration (FTA), and the California Department of Transportation (Caltrans) to develop an annual work program, or OWP. The OWP identifies the work that will be accomplished during the fiscal year of July 1, 2019 through June 30, 2020 (FY 2019-20). It discusses the planning priorities, the needs of the region, and the specific programs to meet those needs. The OWP complies with federal and state requirements, including requirements under the federal Fixing America's Surface Transportation Act (FAST Act) and Moving Ahead for Progress in the 21st Century (MAP-21) and under California Senate Bill 375 (SB 375), and it reflects a



concentrated focus on the development of the 2020 Regional Transportation Plan and Sustainable Communities Strategy (2020 RTP/SCS) or Connect SoCal.

On January 22, 2019, SCAG held its annual OWP development and coordination meeting with Caltrans and FHWA representatives. FTA representatives were not in attendance due to the latest government shutdown. SCAG staff presented the proposed FY 2019-20 work program and reported progress on major work initiatives for FY 2018-19.

DISCUSSION:

The proposed FY 2019-20 Comprehensive Budget is \$89.1 million, which includes: the Draft Overall Work Program; the General Fund Budget and Membership Assessment; the Indirect Cost Budget; and the Fringe Benefits Budget.

A major component of the Comprehensive Budget is the OWP. The OWP budget is \$76.8 million, which includes \$38.2 million of metropolitan transportation planning funds known as the Consolidated Planning Grant (CPG); \$13.5 million of Senate Bill (SB) 1 Sustainable Communities Grants; \$9.2 million of Transportation Development Act (TDA) funds; \$6.7 million of other state planning grants; \$3.4 million of other federal planning grants; and \$5.8 million of third party contributions for transportation planning projects.

Another important component of the Comprehensive Budget is the General Fund Budget. The proposed General Fund Budget expenditures for FY 2019-20 are \$3.9 million. The General Fund Budget includes \$1,355,035 from the fund balance for the following Regional Housing Needs Assessment (RHNA) related expenditures:

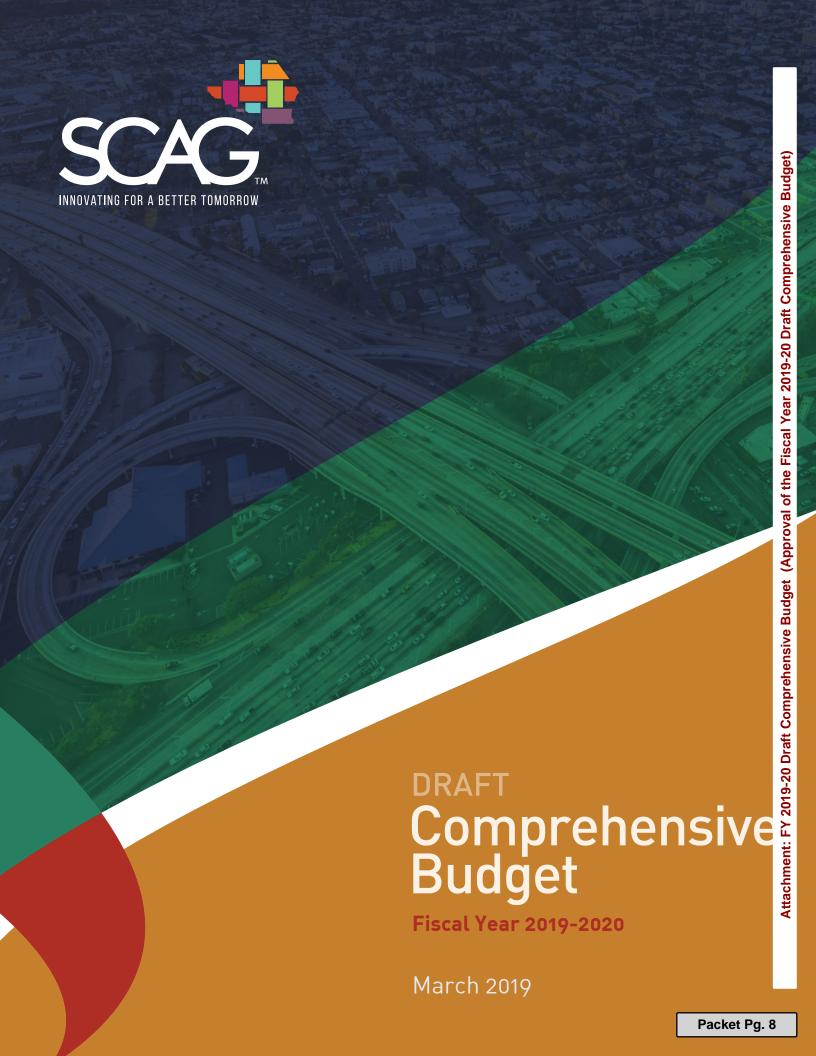
- 1. \$855,035 for the preparation of the 6th cycle RHNA which is scheduled to conclude in fall 2020.
- 2. \$500,000 for financial assistance for subregional entities who accept delegation of the RHNA process. Under State law, SCAG may delegate to a subregional entity the responsibility of preparing a subregional housing need allocation for the jurisdictions within the particular subregional entity. By accepting delegation, the delegate subregion is tasked with all of the responsibilities related to distributing the share of the regional housing need for the jurisdictions within the subregion in accordance with State law.

FISCAL IMPACT:

There is no immediate fiscal impact or budget action necessary as a result of the recommended actions. Staff will return to the Regional Council on May 2, 2019 to recommend adoption of the FY 2019-20 Final Comprehensive Budget.

ATTACHMENT(S):

- 1. FY 2019-20 Draft Comprehensive Budget
- 2. Link to FY 2019-20 Draft OWP and Public Comment Form



Southern California Association of Governments

Comprehensive Budget

Fiscal Year 2019-20

Table of Contents

Section I – Overview	Page
Introduction	3
SCAG Organization	4
Organizational Chart	5
SCAG Strategic Plan	6
The FY 2019-20 Comprehensive Budget	10
Comprehensive Line Item Budget	12
Section II - Budget Components	
Overall Work Program (OWP)	14
o Summary of Revenue Sources	14
o OWP Budget	
o OWP Work Elements	20
FTA Discretionary and Formula Grant Budget	36
TDA Capital & Debt Service Budget	37
General Fund (GF)	38
 What is the General Fund Budget? 	38
o Membership Dues Assessments	38
o General Fund Line Item Budget	39
Fringe Benefits Budget (FB)	42
 What is the Fringe Benefits Budget? 	42
o The Fringe Benefits Budget	43
Indirect Cost Budget (IC)	
 What is the Indirect Cost Budget? 	
 How is the Indirect Cost Budget Funded? 	
o Indirect Cost Budget	
o Indirect Cost Functional Activities	46
Section III - Appendices	
Description of SCAG Budget Line Items	
Membership Assessment	
SCAG Salary Schedule	58



Fiscal Year 2019-2020

SECTION I Overview

Organization

Introduction

This document contains the Southern California Association of Governments (SCAG) or Association Comprehensive Budget for Fiscal Year 2019-20.

The annual budget for consists of:

- The Overall Work Program (OWP)
 A federal, state and locally funded budget consisting of projects related to regional planning in the areas of transportation, housing and the environment.
- FTA Discretionary and Formula Grant Budget
 A budget for federal grant funds of which SCAG is the
 designated recipient and must pass through to eligible
 public agencies for specialized transportation
 programs and projects.
- TDA Capital and Debt Service Budget
 A budget for the local transportation funds that the
 Transportation Commissions in Los Angeles, Orange,
 Riverside and San Bernardino counties allocate to
 SCAG as the multi-county planning agency for the
 region.
- The General Fund (GF)
 A budget that utilizes Association members' dues for activities not eligible for federal and state funding.
- The Indirect Cost Budget (IC)
 The budget for the administrative and operations support of the Association.
- The Fringe Benefits Budget (FB)
 The budget for the fringe benefits and leave time of Association employees.

Organization

SCAG Organization

The Southern California Association of Governments (SCAG), founded in 1965, is a Joint Powers Authority under California state law, established as an association of local governments and agencies that voluntarily convene as a forum to address regional issues. Under federal law, SCAG is designated as a Metropolitan Planning Organization (MPO) and under state law as the Multicounty Designated Transportation Planning Agency for the six (6) county Southern California region. Through SCAG, city and county governments throughout Southern California come together to develop solutions to common problems in transportation, housing, air quality, and other issues.

To foster innovative regional solutions that improve the lives of Southern Californians through inclusive collaboration, visionary planning, regional advocacy, information sharing, and promoting best practices.

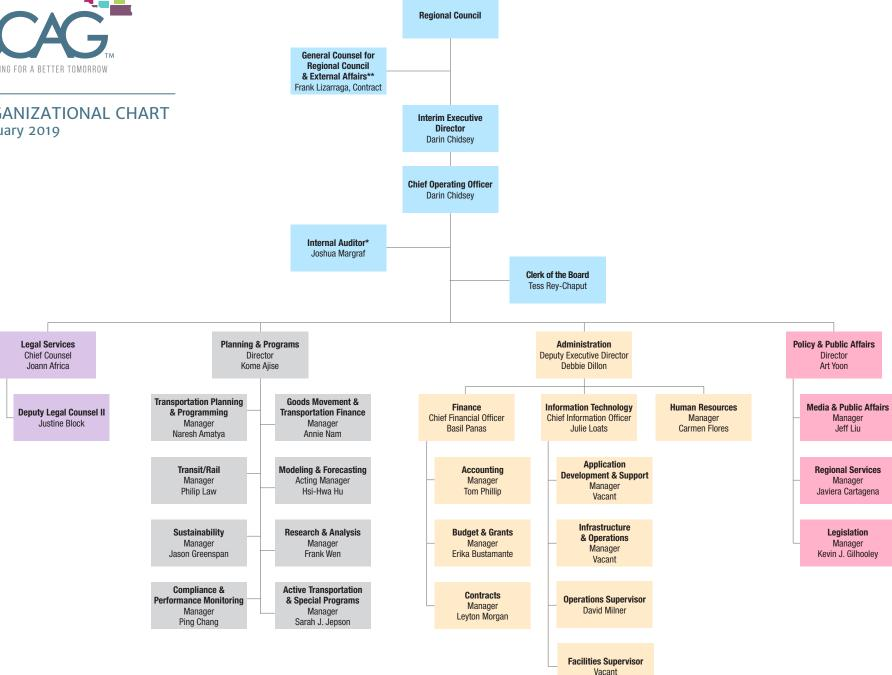
SCAG's primary responsibilities include: the development of the Regional Transportation Plan (RTP), which includes the Sustainable Communities Strategy (SCS); the Federal Transportation Improvement Program (FTIP); the annual Overall Work Program (OWP); and the transportation-related portions of local air quality management plans. Under the federal Clean Air Act, SCAG is responsible for determining if regional transportation plans and programs are in conformity with of applicable state air quality plans. SCAG's additional functions include the intergovernmental review of regionally significant development projects, and the periodic preparation of a Regional Housing Needs Assessment (RHNA).

In addition to the six (6) counties and 191 cities that make up SCAG's region, there are six (6) County Transportation Commissions (CTCs) that hold the primary responsibility for programming and implementing transportation projects, programs and services in their respective counties. The agency also operates via a number of critical partnerships at the local, state and federal levels. In addition to its federal and state funding partners (Federal Highway Administration, Federal Transit Administration, Federal Aviation Administration, California Transportation Commission, California Department of Transportation, etc.), SCAG's planning efforts are closely coordinated with regional transit operators, Tribal Governments and fifteen sub-regional Councils of Governments (COGs) or joint power agencies that represent SCAG's cities and counties.

The framework for developing the FY 2019-20 Comprehensive Budget is SCAG's multi-year Strategic Plan that focuses on SCAG's vision and priorities and improves the organization and its operations. The FY 2019-20 Comprehensive Budget supports Strategic Plan Goal #7 – Secure funding to support agency priorities to effectively and efficiently deliver work products. All the work programs funded in the budget support at least one of the seven Strategic Plan Goals.



ORGANIZATIONAL CHART February 2019



^{*} Takes direction from the Audit Committee

^{**} Takes direction from the Regional Council

Strategic Plan Components

Vision Statement

Southern California's Catalyst for a Brighter Future.

Mission Statement

To foster innovative regional solutions that improve the lives of Southern Californians through inclusive collaboration, visionary planning, regional advocacy, information sharing, and promoting best practices.

Core Values

Be Open

Be accessible, candid, collaborative and transparent in the work we do.

Lead by Example

Commit to integrity and equity in working to meet the diverse needs of all people and communities in our region.

Make an Impact

In all endeavors, effect positive and sustained outcomes that make our region thrive.

Be Courageous

Have confidence that taking deliberate, bold and purposeful risks can yield new and valuable benefits.

Strategic Plan Goals

GOAL#1

Produce innovative solutions that improve the quality of life for Southern Californians.

Objectives

- A. Create plans that enhance the region's strength, economy, resilience and adaptability by reducing greenhouse gas emissions and air pollution.
- B. Be the leading resource for best practices that lead to local implementation of sustainable and innovative projects.
- C. Ensure quality, effectiveness, and implementation of plans through collaboration, pilot testing, and objective, data-driven analysis.
- D. Identify partnership opportunities with the private sector yield public benefits.
- E. Facilitate inclusive and meaningful engagement with diverse stakeholders to produce plans that are effective and responsive to community needs.
- F. Partner with the broader research community to ensure plans are informed by the most recent research and technology.

GOAL#2

Advance Southern California's policy interests and planning priorities through regional, statewide, and national engagement and advocacy.

Objectives

- A. Cultivate dynamic knowledge of the major challenges and opportunities relevant to sustainability and quality of life in theregion.
- B. Develop and implement effective legislative strategies at both the state and federal level.
- C. Advocate for the allocation, distribution and expenditure of resources to meet the region's needs.
- D. Promote and engage partners in a cooperative regional approach to problem-solving.
- E. Act as the preeminent regional convener to shape regional, state and national policies.

GOAL #3

Be the foremost data information hub for the region.

Objectives

- A. Develop and maintain models, tools, and data sets that support innovative plan development, policy analysis and project implementation.
- B. Become the information hub of Southern California by improving access to current, historical, local, and regional data sets that reduce the costs of planning and increase the efficiency of public services.

- C. Allocate resources to accelerate public sector innovation related to big data, open data and smart communities with a focus on social equity in the deployment of new technologies across the region.
- D. Develop partnerships and provide guidance by sharing best practices and promoting collaborative research opportunities with universities, local communities and the private sector regionally, nationally, and internationally.
- E. Facilitate regional conversations to ensure data governance structures are in place at the local and regional level to standardize data sets, ensure timely updates of data, and protect the region's data systems and people.
- F. Model best practices by prioritizing continuous improvement and technical innovations through the adoption of interactive, automated, and state-of-the-art information tools and technologies.

GOAL#4

Provide innovative information and value-added services to enhance member agencies' planning and operations and promote regional collaboration.

Objectives

- A. Promote information-sharing and local cost savings with enhanced services to member agencies through networking events, educational and training opportunities, technical assistance, and funding opportunities.
- B. Provide resources and expertise to support local leaders and agencies in implementing regional plans.
- C. Expand SCAG's ability to address local and regional planning and information needs by prioritizing regular engagement with members to develop innovative, insight-driven, and interactive tools.
- D. Promote data-driven decision making, government transparency, and information as public engagement tools to increase opportunities for the public to inform local and regional policy.
- E. Identify, support, and partner with local champions to foster regional collaboration.

GOAL #5

Recruit, support, and develop a world-class workforce and be the workplace of choice.

Objectives

- A. Integrate the Strategic Plan into SCAG's day-to-day operations by defining roles and responsibilities across the agency.
- B. Prioritize a diverse and cooperative environment that supports innovation, allows for risk-taking, and provides opportunities for employees to succeed.
- C. Encourage interdepartmental collaboration through the use of formal and informal communication methods.
- D. Adopt and support enterprise-wide data tools to promote information sharing across the agency.

- E. Anticipate future organizational needs of the agency by developing a systematic approach to succession planning that ensures leadership continuity and cultivates talent.
- F. Invest in employee development by providing resources for training programs, internal mentorship opportunities, and partnerships with universities.
- G. Foster a culture of inclusion, trust, and respect that inspires relationship-building and employee engagement.

GOAL#6

Deploy strategic communications to further agency priorities and foster public understanding of long-range regional planning.

Objectives

- A. Leverage cutting-edge communication tools and strategies to maximize connectivity and sustain regional partnerships.
- B. Produce clear and consistent communications, media, and promotional campaigns that exemplify agency values and standards.
- C. Enhance the SCAG brand as a respected and influential voice for the region increasing awareness of agency's work and purpose.
- D. Practice robust public engagement, conducting proactive outreach to traditionally underrepresented communities as well as long-termstakeholders.

GOAL#7

Secure funding to support agency priorities to effectively and efficiently deliver work products.

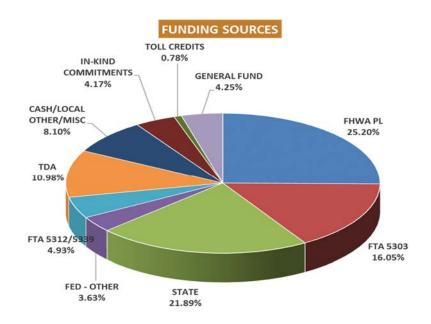
Objectives

- A. Pursue innovative funding opportunities for planning and infrastructure investments.
- B. Maximize efficiency and effectiveness in resource allocation to maintain adequate working capital, appropriate reserves, and investments, and utilize resources in a timely and responsible fashion.
- C. Pioneer best practices and streamline administrative processes to better support agency activities.
- D. Focus resources to maintain and expand programs that are aligned with agency values.

FY 2019-20 Comprehensive Budget

How the Budget is Funded

SCAG receives most of its funding from the Federal Consolidated Planning Grant (CPG) which consists of Metropolitan Planning Funds from the Federal Highway Administration (FHWA PL) and Federal Transit Administration (FTA Section 5303). More information on CPG is detailed on page 14. The following chart illustrates the source and relative value of SCAG's funding sources.



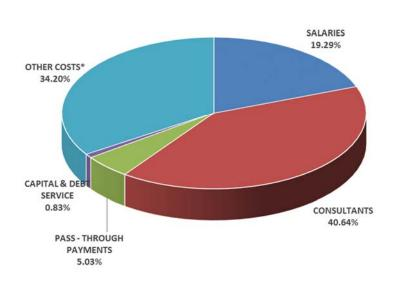
*May not total 100.00% due to rounding

Funding Sources	Amount
FHWA PL	23,324,341
FT A 5303	1 4,857,055
STATE	20,261,097
FED - OTHER	3,362,771
FT A 531 2/5339	4,558,694
TDA	10,163,925
CASH/LOCAL OTHER/MISC	7,498,775
IN-KIND COMMITMENTS	3,858,904
TOLL CREDITS	71 8,703
GENERAL FUND	3,935,464
SUBTOTAL	92,539,729
INDIRECT COST CARRYFORWARD	(3,460,363)
TOTAL REVENUES	89,079,366

How the Budget is Allocated

SCAG allocates its budget into four major categories. The following chart illustrates the relative values of each category.





Expenditures	Amount		
SALARIES	\$ 17,185,200		
CONSULTANTS	36,205,771		
PASS -THROUGH PAYMENTS	4,480,619		
CAPITAL & DEBT SERVICE	739,005		
OTHER COSTS*	30,468,771		
TOTAL EXPENDITURES	\$ 89,079,366		

^{*}Other includes benefits, direct and indirect non-labor costs (see page 12)

Comprehensive Line Item Budget: FY17 through FY20

GL Account	Line Item	FY17 Actuals	FY18 Actuals	FY19 Amend No. 2	FY20 Proposed	% Incr. (Decr)
500XX	Staff	1 4, 468, 552	\$ 14,275,871	\$15,679,498	\$17,185,200	1 0%
54300	Consultant	10,496,007	8,997,306 32,231,134 28,965,555		28,965,552	-1 0%
54302	Non-Profits/IHL	-	-	-	485,000	
54303	Consultant TC	-	-	-	6,265,889	
54340	Legal	234,211	220,154	280,000	360,000	29%
54360	Pass-Through Payments	4,130,075	8,424,962	12,075,472	4,480,619	-63%
55210	Software Support	574,491	51 9, 697	700,309	769,400	10%
55220	Hardware Support	106,523	123,077	86,000	41 5, 000	383%
55230	Computer Mainenance	-	-	2,000	250,000	12400%
55240	Repair-Maintenance	41,676	21,903	15,000	26,500	77%
55250	Cloud Services	_	ı	ı	489,330	
5528X	3rd Party Contributions	3,172,766	2,918,831	4,556,881	4,657,795	2%
55284	Toll C redits	_	1	ı	71 8,703	
55310	Furniture & Fixture Principal	-	97,023	231,850	239,928	3%
55315	Furniture & Fixture Interest	-	19,464	49,426	39,239	-21 %
55320	Audio-Visual Equipment Principal	-	33,766	102,665	133,703	30%
55325	Audio-Visual Equipment Interest	1	6,193	21,886	26,135	19%
55400	Office Rent / Operating Expense	1,643,221	877,112	724,350	1,538,000	112%
55410	Office Rent Satellite	1 50, 701	152,668	245,883	260,000	6%
55415	Off-Site Storage	-	2,947	2,500	5,000	100%
55420	Equipment Leases	86,550	114,674	120,000	1 00,000	-1 7%
55425	Lease Obligation Payment		1,555,787	-	-	
55430	Equipment Repair-Maintenance	60,566	40,551	26,500	1,000	-96%
55435	Security Services	96,653	64,218	100,000	1 00,000	0%
55440	Insurance	174,857	150,011	199,089	238,385	20%
55441	Payroll / Bank Fees	29,867	25,593	27,500	27,500	0%
55445	Taxes	4,849	5,659	5,000	5,000	0%
55460	Materials & Equipment < \$5,000	1 44,636	1,440,975	1 4,000	64,000	357%
55510	Office Supplies	81,782	84,206	93,800	73,800	-21 %
55520	Graphic Supplies	7,976	5,119	7,500	7,500	0%
55530	Telephone	178,371	177,299	170,000	1 95,000	15%
55540	Postage	10,134	305	10,000	12,000	20%
55550	Delivery Services	5,918	3,587	1	5,000	
55580	Outreach/Advertisement	_	74,156	1	50,000	
55600	SCAG Memberships	178,220	151,396	200,450	1 92,200	-4%
55610	Professional Memberships	11,396	11,514	11,500	15,500	35%
55620	Resource Materials/Ssubscriptions	427,997	451,350	988,756	1,007,255	2%
55700	Depreciation - Furniture & Fixture	38,110	80,790	232,000	1 85,000	-20%
55710	Depreciation - Computer	17,126		35,000	-	-1 00%
5571 5	Amortization - Software	161,873	161,873	250,000	1,684	-99%
55720	Amortization - Lease	7,534	35,007	70,000	62,500	-11%
55725	Fixed Asset Write-Down	-	15,548	-	-	
55730	Capital Outlay	-	1,656,202	300,000	300,000	0%
55800	Recruitment - Advertising	10,968	12,937	20,000	25,000	25%
55801	Recruitment - Other	43,434	20,676	38,000	45,000	18%
5581 0	Public Notices	47,562	5,894	58,500	59,500	2%
55820	Staff Training		70	20,000	30,000	50%
55830	Networking Meetings/Special Events	35,006	18,942	30,000	27,000	-1 0%
55840	Training Registration	-		65,000	65,000	0%
55860	Scholarships	24,000	36,000	32,000	32,000	0%
55910	RC/Committee Meetings	5,199	22,032	20,000	25,000	25%
55912	RC Retreat	9,796	9,734	5,000	10,000	1 00%
55914	RC General Assembly	496,545	557,488	375,000	672,000	79%

Comprehensive Line Item Budget: FY17 thru FY20 (continued)

GL Account	Line Item	FY17 Actuals	FY18 Actuals	FY19 Amend No. 2	FY20 Proposed	% Incr. (Decr)
5591 5	Demographic Workshop	27,551	26,785	26,785 18,000 28,000		56%
5591 6	Economic Summit	92,328	108,378	80,000	100,000	25%
55918	Housing Summit	107,565	ı	40,000	20,000	-50%
55920	Other Meeting Expense	1 35, 901	127,825	126,000	131,500	4%
55925	RHNA Subregional Delegation	1	1	1	500,000	
55930	Miscellaneous Other	157,472	192,421	1,022,281	81 3, 31 1	-20%
55940	Stipend-RC Meetings	209,340	191,350	207,422	21 0, 485	1%
55950	Temporary Help	81,493	177,077	38,500	1 05,000	173%
55980	Contingency - General Fund	15,390	907,338	-	-	
561 00	Printing	28, 229	29,713	126,362	68,000	-46%
581 00	Travel	21 8, 697	232,040	366,750	427, 491	17%
581 01	Travel - Local	63,114	72,254	44,250	73,500	66%
58110	Mileage	78,095	88,011	70,400	76,000	8%
581 50	Staff Lodging Expense	8, 41 1	13,294	-	13,500	
58200	Travel-Registration Fees	88,289	53,445	5,000	-	-1 00%
58800	RC Sponsorships	1 44,058	184,596	135,000	200,000	48%
59090	Expense - Local Cash	-	1,592,130	9,767,224	6,268,529	-36%
60110	Retirement-PERS	3,818,058	3,737,123	4,607,315	5,396,689	17%
601 20	Retirement-PARS	72,418	73,867	73,621	75,094	2%
60200	Health Insurance - Active Employees	1,252,185	1,212,326	1,353,600	1,478,400	9%
60201	Health Insurance - Retirees PAYG0	526,584	537,875	636,009	636,009	0%
60202	Health Insurance - Retirees GASB 45	398,309	317,727	242,805	242,805	0%
6021 0	Dental Insurance	185,370	180,804	217,049	235,826	9%
60220	Vision Insurance	51,563	50,173	59,632	65,501	10%
60225	Life Insurance	85,127	86,181	83,863	78,190	-7%
60240	Medicare Tax Employers Share	207,324	204,226	21 8, 855	240,863	10%
60245	Social Security Tax Employers	24,147	19,210	38,250	-	-1 00%
60250	Medicare Tax ER - Interns	-	-	1	6,917	
60255	Social Security ER - Interns	ı	-	ı	36,491	
60300	Tuition Reimbursement	34,886	39,836	32,832	43,776	33%
60310	Transit Passes	137,564	1 40,382	156,639	137,749	-1 2%
60315	Bus Passes NT - Interns	-	-	1	38,093	
60320	Carpool Reimbursement	420	420	420	420	0%
60400	Workers Compensation Insurance	1 68, 588	132,586	170,048	170,048	0%
60405	Unemployment Compensation Insurance	20,308	34,585	35,000	35,000	0%
60410	Miscellaneous Employee Benefits	58,934	80,273	66,035	66,954	1%
60415	SCAG 457 Match	1 43,631	81,129	120,500	96,500	-20%
60450	Benefits Administrative Fees	3,592	3,204	2,914	3,508	20%
60500	Automobile Allowance	16,420	18,420	18,420	1 4, 400	-22%
	Total	46,076,506	54,627,570	90,710,445	89,079,366	-2%

^{*}Totals may not add due to rounding



Fiscal Year 2019-2020

SECTION II

Budget Components

Overall Work Program (OWP)

The Flow of Funds

Traditionally, the majority of OWP funding has come to SCAG via the Federal appropriations process. Some funding has been directly allocated to SCAG, and some has "passed through" via the California Department of Transportation (Caltrans).

Summary of Revenue Sources

Consolidated Planning Grant (CPG)

In 1997, FHWA/FTA instituted a transportation planning funds process called the Consolidated Planning Grant (CPG). In California, the four CPG fund sources are described below.

Federal Highway Administration (FHWA) Metropolitan Planning (FHWA PL)

Metropolitan Planning funds, otherwise known as PL funds, are available for MPOs to carry out the metropolitan transportation planning process required by 23 U.S.C. 134, including development of metropolitan area transportation plans and transportation improvement programs.

The state must make all federally authorized PL funds available to the MPOs in accordance with a formula developed by the state, in consultation with the MPOs and approved by the FHWA.

Federal Transit Administration Metropolitan Planning, Section 5303 (FTA §5303)

All MPOs with an urbanized area receive FTA §5303 funds each year to develop transportation plans and programs. The percentage of the California apportionment of FTA §5303 each MPO receives is determined by a formula agreed to by the MPOs, Caltrans and FTA.

The FTA §5303 formula has two components, a base allocation and a population component which distributes funds according to the MPOs percentage of statewide urbanized area population as of the most recent decennial census.

The Sustainable Transportation Planning Grant Program was developed to align with Caltrans' updated mission and other State priorities by providing two discretionary grants, Sustainable Communities and Strategic Partnerships, and includes a combination of State and federal funding. The Grant Program runs on an annual cycle and awards roughly \$10 million in grant funding available. In FY 2017-18, the grants were substantially augmented with passage of Senate Bill (SB) 1, The Road Repair and Accountability Act of 2017. SB 1 adds approximately \$25 million in Sustainable Communities grants and \$20 million over three years for Adaptation Planning grants.

FHWA State Planning and Research Part I – Strategic Partnership Grants (SP&R)

Caltrans is authorized by FHWA to award grants to MPOs for regional transportation planning studies with a statewide or multi-regional perspective and benefit. Caltrans awards these grants through an annual, competitive selection process.

FTA State Planning and Research, Section 5304 Sustainable Communities Grants (FTA §5304)

The FTA authorized Caltrans to competitively award grants to MPOs for projects that demonstrate consistency with the program's objectives and projects with the transit component addressing multimodal planning projects that focus on transit.

Senate Bill (SB) 1 Formula Grants

Senate Bill (SB) 1, the Road Repair and Accountability Act of 2017, authorized the grant funding to support and implement Regional Transportation (RTP) Sustainable Communities Strategies (SCS) and to ultimately achieve the State's greenhouse gas (GHG) reduction target. The SB1 formula funds for the MPOs reflect the same formula used to distribute FHWA PL funds.

Beginning in FY 2017-18, approximately \$12.5 million in Sustainable Communities Formula Grants from SB 1 will reside under the Sustainable Transportation Planning Grant Program and will be allocated via formula (consistent with the FHWA PL formula) annually by ORP to the 18 MPOs for furthering the region's RTP SCS.

Local Funds

Each of the funding sources described above requires that local cash or in-kind services be provided as match. The Association uses a combination of the following sources for match:

Transportation Development Act (TDA)

State of California Public Utilities Code Section 99233.2 authorizes the Transportation Commissions in Los Angeles, Orange, Riverside, and San Bernardino counties to allocate up to ¾ of 1 percent of their local transportation funds to SCAG as the multi-county planning agency for the region. As the largest source of non-federal funding received by SCAG, TDA is used to fund local initiatives and to provide cash match as needed for projects funded with state or federal funds.

Cash Match/Local Funds

Funding from local agencies is provided to SCAG to serve as matching funds to the CPG and other grants that require local match for consultant expenditures as a condition of receiving grant funds. For example, the CPG requires a match of 11.47%. In addition, local agencies such as Transportation Commissions periodically provide funding for specific projects such as localized modeling work.

In-Kind Match

The CPG and other grants accept in-kind match, as well as cash match, to fulfill the local match requirement for staff costs that is a condition of receiving grant funds. In-kind match reflect services, such as staff time, provided by a local agency in support of the work funded by a grant.

FTA Pass-Through Funds

As the Designated Recipient of Section 5339 and Section 5312 FTA funds, SCAG is required to pass them through to eligible public agencies. SCAG administers these grant programs which provide capital funding to replace, rehabilitate and purchase buses, vans, and fixed guide-way, as well as to construct related facilities and to purchase related equipment.

Special Grant Funds

SCAG receives various discretionary grant funds to carry out a wide array of planning programs such as Go Human Campaign, Pedestrian and Bicycle Safety Program, Clean Cities Coalition, Future Communities Pilot Program, and Sustainable Communities Grant Program.

AB2766/Mobile Source Air Pollution Reduction Review Committee (MSRC) Funds

State Health & Safety Code Section 44225 (AB2766) established the Mobile Source Air Pollution Reduction Review Committee to develop a work program to fund projects which help reduce air pollution from motor vehicles within the South Coast Air District. MSRC provides to SCAG the financial assistance which primarily supports Go Human Campaign and Future Communities Pilot Program.

Office of Traffic Safety (OTS) Pedestrian and Bicycle Safety Funds

California Office of Traffic Safety competitively award to various agencies for projects that increase awareness of traffic rules, rights, and responsibilities among different age groups.

Department of Energy/National Energy Tech Lab Funds

The Department of Energy/National Energy Tech Lab provides financial assistance to fund projects which provide technical aid and targeted outreach, within the coalition's territory, to raise awareness and foster a greater understanding of alternative fuels and advanced vehicle technologies in order to increase the market and decrease petroleum dependence.

Active Transportation Program (ATP) Funds

The Active Transportation Program was created by Senate Bill 99 (Chapter 359, Statues of 2013) and Assembly Bill 101 (Chapter 354, Statues of 2013) to encourage increased use of active modes of transportation, such as biking and walking. The ATP program is funded from various federal and state funds appropriated in the annual Budget Act. Caltrans provides the administrative oversight for the Programs and ensures that the terms and conditions of the California Transportation Commission's guidelines.

OWP Document

The core regional transportation planning document is the OWP and its core product is completion of the Regional Transportation Plan (RTP). The OWP is developed by SCAG on an annual basis and:

- Introduces the agency
- Provides users with an overview of the region
- Focuses on the SCAG regional planning goals and objectives

The OWP serves as the planning structure that SCAG must adhere to for the state fiscal year, which is July 1 through June 30 of the following calendar year. The OWP includes three component pieces:

1. Regional Prospectus

The prospectus section provides the context for understanding the work activities proposed and gives information about the region. It includes, but is not limited to:

- The region's regional planning approach
- The agency's organizational structure and interagency arrangements
- An overview of governmental and public involvement
- The progress made towards implementing the RTP/SCS

2. Work Elements

The Work Element identifies specific planning work to be completed during the term of the OWP, as well as a narrative of previous, on-going and future year's work to be completed. It also includes the sources and uses of funds.

3. Budget Revenue & Expenditure Reports
These summary reports are a listing of all the work elements in the OWP by funding sources and expenditure category.

The OWP, in conjunction with the Overall Work Program Agreement (OWPA) and the regional planning Master Fund Transfer Agreement (MFTA), constitutes the annual funding agreement between the State and SCAG. Although the OWP includes all planning projects to be undertaken by SCAG during the fiscal year, the OWPA and MFTA do not include special federal and state grants.

OWP Budget

The OWP Budget can be viewed two ways: The first is a line item budget displaying how the OWP budget is allocated. The second is a chart showing the same budget by project and major budget category.

Following the budget tables are brief descriptions of each project in the OWP.

Cost Category	FY19	9 Amend No. 2	FY	'20 Proposed	Incr (Decr)
500XX Staff	\$	8,217,078	\$	8,658,862	\$ 441,784
54300 Consultant		30,287,112		27,340,402	(2,946,710)
54302 Non-Profits/IHL		-		485,000	485,000
54303 Consultant TC		-		6,265,889	6,265,889
54340 Legal		-		200,000	
55210 Software support		247,231		250,000	2,769
55250 Cloud Services		-		489,330	
5528X Third party contribution		4,556,881		4,657,795	100,914
55284 Toll Credits		-		718,703	718,703
55520 Graphic supplies		5,000		5,000	-
55540 Postage		-		2,000	
55580 Outreach/Advertisement		-		50,000	50,000
55610 Professional membership		-		2,500	2,500
55620 Resource materials/subscriptions		931,456		934,455	2,999
55810 Public notices		56,000		57,000	1,000
55830 Networking Meetings/Special Events		3,500		3,500	-
55920 Other meeting expense		83,500		54,000	(29,500)
55930 Miscellaneous other		943,934		603,702	(340,232)
56100 Printing		75,862		15,000	(60,862)
58100 Travel		249,750		252,250	2,500
58101 Travel-local		2,500		17,500	15,000
58110 Mileage		25,800		24,000	(1,800)
58200 Travel-registration		5,000		-	(5,000)
Sub-total	\$	45,690,604	\$	51,086,888	\$ 5,396,284
51000 Fringe benefits	\$	6,151,162	\$	6,638,311	\$ 487,149
51001 Indirect costs	\$	13,442,164	\$	19,094,136	\$ 5,651,972
Total	\$	65,283,930	\$	76,819,335	\$ 11,535,405

^{*}Totals may not add due to rounding

This table shows the same budget by work element and major budget category.

		FY20 Proposed Budget			
	Work Element	Total *	Staff	Consultant	Consultant TC
010	System Planning	2,140,330	1,640,330	50,000	450,000
015	Transportation Finance	1,284,488	834,488	-	450,000
020	Environmental Planning	1,842,346	1,242,346	-	600,000
025	Air Quality and Conformity	597,055	597,055	-	-
030	Federal Transportation Improvement Program (FTIP)	2,866,474	2,866,474	-	-
045	Geographic Information Systems (GIS)	3,766,615	3,139,827	-	626,788
050	Active Transportation Planning	2,990,026	2,540,026	-	450,000
055	Regional Forecasting, Socioeconomic Technical & Policy Analysis	3,372,599	2,562,199	210,400	600,000
060	Corridor Planning	167,759	167,759	-	-
065	Sustainability Program	2,593,295	1,682,394	550,000	360,901
070	Modeling	7,709,688	6,598,158	489,330	622,200
080	Performance Assessment & Monitoring	931,971	931,971	-	-
090	Public Information and Communications	3,866,737	3,235,737	-	631,000
095	Regional Outreach and Public Participation	4,201,175	3,876,175	-	325,000
100	Intelligent Transportation Systems (ITS)	543,234	243,234	-	300,000
120	OWP Development and Administration	1,283,731	1,283,731	-	-
130	Goods Movement	2,185,113	1,735,113	-	450,000
140	Transit and Rail Planning	1,954,837	1,177,740	377,097	400,000
145	Sustainable Communities, Strategic Partnerships and Adaption Planning Grant Program	4,084,208	606,987	3,477,221	-
160	Project Management	793,151	793,151	-	-
225	Special Grant Projects	6,829,455	876,073	5,953,382	-
230	Regional Aviation and Airport Ground Access Planning	375,994	375,994	-	-
265	Express Travel Choices Phase III	49,378	49,378	-	-
266	Regional Significant Locally - Funded Projects	137,695	37,695	100,000	-
267	Clean Cities Program	131,870	131,870	-	-
275	Sustainable Communities Program	9,855,525	699,878	9,155,647	-
280	Future Communities Initiative	6,678,087	1,436,432	5,241,655	-
290	Research, Planning and Engagement for Sustainable Communities	3,586,499	1,361,499	2,225,000	-
	Total Direct Costs	76,819,335	42,723,714	27,829,732	6,265,889

^{*}Totals may not add due to rounding

^{*}Includes indirect costs, fringe benefits, non-labor and in-kind match.

OWP Work Elements

The following section provides a summary of each OWP Work Element and the Strategic Plan Goal it supports.

010 System Planning Manager: Naresh Amatya

Program Objective:

Transportation System Planning involves long-term planning for system preservation, system maintenance, optimization of system utilization, and strategic system expansion of all modes of transportation for people and goods in the six-county region, including Imperial, Los Angeles, Orange, Riverside, San Bernardino, and Ventura. The RTP/SCS is the primary vehicle SCAG uses to achieve our transportation system planning goals and objectives. As the MPO for this region, one of SCAG's major responsibilities is to develop, administer, and update the RTP/SCS. The primary objective of this work element is to ensure SCAG is fulfilling its roles and responsibilities in this area as the designated MPO and RTPA for this region. The focus of FY 2019-20 will be to continue to manage, guide, and monitor progress of the 2016 RTP/SCS and develop the 2020 RTP/SCS (Connect SoCal). SCAG will ensure that Connect SoCal is consistent with state and federal requirements while addressing the region's transportation needs.

Strategic Plan:

Supports Goal #1 - Produce innovative solutions that improve the quality of life for Southern Californians.

Supports Goal #2 - Advance Southern California's policy interests and planning priorities through regional, statewide, and national engagement and advocacy.

015 Transportation Finance

Manager: Annie Nam

Program Objective:

This work program is critical to addressing some of SCAG's core activities—specifically, satisfying federal planning requirements on financial constraint; ensuring a reasonably available revenue forecast through the RTP/SCS planning horizon, and addressing system level operation and maintenance cost analyses along with capital cost evaluation of transportation investments. In FY 2019-20, this work program will continue development of the Connect SoCal financial plan.

Strategic Plan:

Supports Goal #1 - Produce innovative solutions that improve the quality of life for Southern Californians.

Supports Goal #7 – Secure funding to support agency priorities to effectively and efficiently deliver work products.

020 Environmental Planning

Manager: Ping Chang

Program Objective:

Prepare environmental documentation to ensure regulatory compliance with applicable federal and state laws. Review environmental plans, programs and projects of regional significance. Monitor changes in environmental compliance requirements such as OPR's update to the State California Environmental Quality Act (CEQA) Guidelines and recent case laws regarding CEQA litigation. The focus of FY 2019-20 will be developing Connect SoCal Programmatic Environmental Impact Report (PEIR), pursuant to CEQA and to provide stakeholder support regarding CEQA implementation. SCAG will integrate its programs within the PEIR as mitigation measures in an effort to reduce region wide impacts. Under this program, SCAG will also develop and disseminate strategies related to Planning and Environment Linkages (PEL), utilizing resources from the U.S. Department of Transportation (DOT) and Federal Highway Administration (FHWA). On environmental justice, SCAG staff will also monitor potential changes to EJ requirements and related policies (i.e. SB1000, AB617), provide support services to member agencies, as needed, to ensure regulatory compliance, and provide on-going outreach opportunities with local jurisdictions and EJ stakeholders to discuss and collect input on environmental justice issues relevant to the region by means of the Environmental Justice Working Group. And SCAG staff will use these outreach opportunities to monitor implementation of EJ policies and assist local jurisdictions that may benefit from SCAG's wide range of EJ analysis and data.

Strategic Plan:

Supports Goal #1 - Produce innovative solutions that improve the quality of life for Southern Californians.

Supports Goal #2 – Advance Southern California's policy interests and planning priorities through regional, statewide, and national engagement and advocacy.

025 Air Quality and Conformity

Manager: Ping Chang

Program Objective:

Oversee and/or perform regional transportation conformity and GHG emission analyses. Ensure that the RTP/SCS, FTIP and their amendments meet federal transportation Conformity requirements and state SB 375 regional GHG emission reduction targets. Oversee and/or provide

support for SCAG air quality planning, analysis, documentation and policy implementation. This includes collaboration with the California Air Resources Board (ARB) and local air districts in the SCAG region in developing air quality management plans/state implementation plans (AQMPs/SIPs), including new transportation conformity emission budgets to meet federal transportation conformity requirements. Facilitate federally required interagency consultation via SCAG's Transportation Conformity Working Group (TCWG), including the processing and acting as clearinghouse for the particulate matter (PM) hot spot analysis for transportation projects within the region. Continue the process to ensure the timely implementation of transportation control measures (TCMs). Continue to track and participate in relevant air quality rulemaking. Collaborate with six County Transportation Commissions in the SCAG region to compile, review, and upload federally required information for projects funded by the Congestion Mitigation and Air Quality Improvement Program (CMAQ).

Strategic Plan:

Supports Goal #1 - Produce innovative solutions that improve the quality of life for Southern Californians.

Supports Goal #2 - Advance Southern California's policy interests and planning priorities through regional, statewide, and national engagement and advocacy.

030 Federal Transportation Improvement Program (FTIP) Manager: Naresh Amatya

Program Objective:

The Federal Transportation Improvement Program (FTIP) is a multimodal list of capital improvement projects programmed over a six-year period. The FTIP is the program that implements the RTP. The currently approved FTIP is the 2019 FTIP and was federally approved and found to conform on December 17, 2019. The program contains approximately \$34.6 billion worth of projects beginning FY 2018-19 to FY 2023-24. The FTIP must include all federally funded transportation projects in the region, as well as all regionally significant transportation projects and projects for which approval from a federal agency is required regardless of funding source. The FTIP is developed to incrementally implement the programs and projects in the RTP/SCS in accordance with federal and state requirements. The FTIP is amended on an on-going basis, as necessary, thereby allowing projects consistent with the RTP/SCS to move forward toward implementation.

Strategic Plan:

Supports Goal #2 - Advance Southern California's policy interests and planning priorities through regional, statewide, and national engagement and advocacy.

045 Geographic Information Systems (GIS)

Manager: Frank Wen

Program Objective:

To support SCAG's ongoing role as a Regional Information Center and manager for all data and information related to Southern California and to provide data support and mapping capabilities to better serve the needs of the agency and our partner agencies. This program will also provide data and information to stakeholders to promote economic development and enhance the effectiveness of decision-makers. Additional goals include discovering and developing cutting edge web-GIS applications and tools for data sharing and innovative planning; providing advanced spatial analytics and visualization for insights of data and information; providing an interconnected platform for integrated planning and regional collaboration.

A top priority will be to develop a Regional Data Platform (RDP) in support of Goals 3, 4 and 6 of SCAG Strategic Plan; continue on the implementation and development of an Enterprise GIS system (including GIS hardware/software, GIS database, GIS analysis, and GIS applications) that will serve as the guide for meeting Objective #4 of the SCAG Strategic Plan; keep to provide GIS training, data cleanup/updating/sharing/standardizing and other value-added GIS services and products to our local jurisdictions. The program will play essential and critical roles to Connect SoCal development and other SCAG plans and programs.

Strategic Plan:

Supports Goal #1 - Produce innovative solutions that improve the quality of live for Southern Californians;

Supports Goal #2 - Advance Southern California's policy interests and planning priorities through regional, statewide, and national engagement and advocacy;

Supports Goal #3 - Be the foremost data information hub for the region; and

Supports Goal #4 - Provide innovative information and value-added services to enhance member agencies' planning and operations and promote regional collaboration.

Supports Goal #6 - Deploy strategic communications to further agency priorities and foster public understanding of long-range regional planning.

050 Active Transportation Planning

Manager: Sarah Jepson

Program Objective:

Staff will finalize the active transportation and public health components of Connect SoCal, as well as, play a significant role in the stakeholder engagement and outreach process to ensure the plan resonates and empowers countywide and local agencies to advance policies and projects that align with regional

planning goals. Staff will continue to research and explore opportunities and partnerships to implement the core regional active transportation strategies, including initiating a new study on reducing the vehicles miles travelled associated with school trips. In addition, staff will develop partnerships and strategies that are coordinated with the rapid deployment of micro-mobility services to advance complete streets goals and reduce the use of SOVs for short trips. Staff will also work with Caltrans, counties and individual cities to fund local active transportation plans and multi-jurisdictional active transportation projects that are part of the RTP/SCS.

Staff will also continue to manage the Regional Active Transportation Program, including providing technical assistance to project sponsors, managing planning and program grants, tracking project delivery, and preparing program amendments, as necessary. Staff will provide leadership and input at the state and regional level to ensure future funding cycles align with regional planning goals. Through continued collaboration with the California Transportation Commission, Caltrans and the Southern California Regional Transportation Planning Agencies, SCAG will also work to improve the application and allocation procedures.

As part of this work element, staff will also provide public health analyses and technical assistance to guide and support local planning efforts that advance regional policies. This includes continued collaboration on the Caltrans Strategic Highway Safety Plan Challenge Areas related to active transportation and providing technical support on safety performance measures.

Efforts will also be continued to expand regional capability to measure the impact of active transportation investments, including through better data collection, modeling and co-benefit analysis (focusing on greenhouse gas emissions, public health and the economy).

Strategic Plan:

Supports Goal #1 - Produce innovative solutions that improve the quality of life for Southern Californians.

Supports Goal #2 - Advance Southern California's policy interests and planning priorities through regional, statewide, and national engagement and advocacy.

Supports Goal #4 - Provide innovative information and value-added services to enhance member agencies' planning and operations and promote regional collaboration.

055 Regional Forecasting, Socioeconomic Technical & Policy Analysis Manager: Frank Wen

Program Objective:

The key focus of this work element is to collect, compile, assess, analyze, and research socioeconomic,

technology advancement, and demographic data and their trends, develop value-added information products, including but not limited to regional and county-level population, household and employment estimates and projections, policy and regional planning implications in housing, land use, transportation, economy, job creation, innovative financing mechanisms, etc. which will be used for implementing and evaluating the 2016 Regional Transportation Plan and Sustainable Communities Strategy (RTP/SCS), and developing the innovative strategies for Connect SoCal. Essential to the program is the development of state-of-the-art growth forecasting methodology and best practices in environmental justice, land use, housing, construction and socioeconomic trends analysis.

This program also addresses the following: promote and advance in-house research and capacity with trainings and teaching research methodology, data, analytical tools—GIS, statistics, programming across the agency. Collaboration with universities, research institutes and international planning partners and peer agencies jointly conduct research and data sharing on important and emerging regional challenges and issues. Serve as the regional data and information hub, promote data and information driven decision making process and outcome. Additional program objectives include actively promote and advocate SCAG's innovative planning practices and experiences across the nation and internationally by organizing and conducting summits, workshops, symposiums, participation, presentation at key conferences, and publications in the peer-reviewed journals.

Strategic Plan:

Supports Goal #1 - Produce innovative solutions that improve the quality of live for Southern Californians:

Supports Goal #2 - Advance Southern California's policy interests and planning priorities through regional, statewide, and national engagement and advocacy;

Supports Goal #3 - Be the foremost data information hub for the region; and

Supports Goal #4 - Provide innovative information and value-added services to enhance member agencies' planning and operations and promote regional collaboration.

Supports Goal #6 - Deploy strategic communications to further agency priorities and foster public understanding of long-range regional planning.

060 Corridor Planning Manager: Naresh Amatya

Program Objective:

Provide input to the RTP/SCS on the design concept and scope of major transportation corridor investments, as identified upon the completion of corridor planning studies conducted under this work element and in partnership with other agencies. Ensure that corridor planning studies are completed in accordance with

federal transportation planning requirements as identified in 23 CFR 450.

Strategic Plan:

Supports Goal #1 - Produce innovative solutions that improve the quality of life for Southern Californians.

Supports Goal #2 - Advance Southern California's policy interests and planning priorities through regional, statewide, and national engagement and advocacy.

065 Sustainability Program

Manager: Jason Greenspan

Program Objective:

SCAG's Sustainability Program is a core effort for implementing the 2016 Regional Transportation Plan and Sustainable Communities Strategy (RTP/SCS). The program demonstrates that the region can achieve both mobility and air quality goals through local land use and policy changes along with targeted transportation investments. The program also focuses on developing regional resiliency strategies; explores pressing issues and possible challenges Southern California's residents may face in the coming decades; and considers ways to address potential disruptions to anticipated regional development patterns and transportation investments.

Strategic Plan:

Supports Goal #1 - Produce innovative solutions that improve the quality of life for Southern Californians.

070 Modeling

Manager: Hsi-Hwa Hu

Program Objective:

Provide data and modeling services for the development and implementation of the RTP/SCS, FTIP, and other major land use and transportation planning initiatives. Analyze socioeconomic data and build analytical foundations for planning activities. Develop demographic and employment growth forecast through collaborating with local jurisdictions and peer planning agencies and building consensus. Continue to provide small area socioeconomic data for scenario planning and transportation modeling. Provide member agencies tools to analyze the impacts of their land use and planning decisions. Develop, maintain and improve SCAG's modeling tools to more effectively forecast travel demand and estimate resulting air quality. Maintain a leadership role in the Southern California modeling community by coordinating the Region's modeling activities and by providing technical assistance and data services to member agencies and other public institutions. Promote model consistency through an active subregional modeling program. Continue ongoing modeling collaboration with SCAG's partners to advance the region's modeling practices.

Strategic Plan:

Supports Goal #3 - Be the Foremost Data Information Hub for the Region.

080 Performance Assessment & Monitoring

Manager: Ping Chang

Program Objective:

Consistent with federal performance-based planning and monitoring guidance, provide performance assessment and monitoring of the SCAG region, particularly the implementation of the 2016 RTP/SCS and development of Connect SoCal. Tasks include the monitoring and assessment of regional growth and development trends, transportation system performance, environmental quality, regional sustainability and climate resilience, public health, and the socioeconomic well-being of the SCAG population, including household income and housing affordability. The results of the monitoring and assessment program provide the basis for informed policy-making and support plan implementation, particularly in relation to regional transportation planning and required federal performance monitoring and reporting. This program also works with the California Department of Transportation in the coordination and data collection mandated under the Highway Performance Monitoring System (HPMS).

Strategic Plan:

Supports Goal #4 - Provide innovative information and value-added services to enhance member agencies' planning and operations and promote regional collaboration.

090 Public Information & Communications

Manager: Jeff Liu

Program Objective:

Develop and execute a comprehensive external communications program that informs diverse audiences about SCAG programs, plans, initiatives and services through various email and social media channels, engagement with local media, video production, websites and print collateral.

Strategic Plan:

Supports Goal #6 - Deploy strategic communications to further agency priorities and foster public understanding of long-range regional planning.

095 Regional Outreach & Public Participation

Manager: Javiera Cartagena

Program Objective:

Engage regional stakeholders in the SCAG planning and programming process through the support and enhancement of outreach efforts to local governments, Tribal Governments, and members of the various stakeholder entities, including community, environmental, business, and academic groups, as well as other interested parties. The SCAG Regional Offices are critical components in these efforts, with SCAG staff assigned to an office in each county in the SCAG region.

Strategic Plan:

Supports Goal #2 - Advance Southern California's policy interests and planning priorities through regional, statewide, and national engagement and advocacy; Goal #4 - Provide innovative information and value-added services to enhance member agencies' planning and operations and promote regional collaboration.

100 Intelligent Transportation Systems (ITS)

Manager: Philip Law

Program Objective:

Continue engaging with regional stakeholders on ITS and ITS related matters, including use and maintenance of the updated Regional ITS Architecture. Maintain the web-accessible Architecture and provide documentation to maximize usability of the Architecture and ensure on-going maintenance. Seek to provide training and educational opportunities to stakeholders on ITS related topics in partnership with FHWA/Caltrans as opportunities become available.

Strategic Plan:

Supports Goal #1 - Produce innovative solutions that improve the quality of life for Southern Californians.

120 OWP Development & Administration

Manager: Erika Bustamante

Program Objective:

Develop, administer, and monitor the Overall Work Program (OWP). The OWP is a required function of SCAG as the Metropolitan Planning Organization (MPO) for this region and provides a detailed description of the planning activities that will be completed by the MPO and its partners in the fiscal year.

Strategic Plan:

Supports Goal #7 – Secure funding to support agency priorities to effectively and efficiently deliver work products.

130 Goods Movement

Manager: Annie Nam

Program Objective:

This work program focuses on integrating freight related transportation initiatives into the regional transportation planning process, including efforts to refine and support the implementation of the Comprehensive Regional Goods Movement Plan and Implementation Strategy. This strategy includes proposals set forth in the 2016 RTP/SCS.

Strategic Plan:

Supports Goal #2 - Advance Southern California's policy interests and planning priorities through regional, statewide, and national engagement and advocacy.

Supports Goal #7 – Secure funding to support agency priorities to effectively and efficiently deliver work products.

140 Transit and Rail Planning

Manager: Philip Law

Program Objective:

Support and engage transit and rail operations in corridor and regional planning efforts and in further refining the transit and rail strategies for inclusion in Connect SoCal. Monitor FTA rulemaking and guidance related to new provisions for performance based planning and coordinate with transit operators to address specific requirements related to transit safety and transit asset management (TAM), as they relate to metropolitan transportation planning. Assess and monitor regional transit system performance. Work with transit operators through the Regional Transit Technical Advisory Committee to ensure stakeholder input and participation in the metropolitan transportation planning process, consistent with the SCAG MOUs with the transit operators.

Strategic Plan:

Supports Goal #1 - Produce innovative solutions that improve the quality of life for Southern Californians.

145 Sustainable Communities, Strategic Partnerships and Adaptation Planning Grant Program

Manager: Erika Bustamante

Program Objective:

To encourage local and regional planning that furthers state goals; to identify and address statewide, interregional, or regional transportation deficiencies on the State highway system; and to support planning actions at the local and regional levels that advance climate change efforts on the transportation system.

Strategic Plan:

Supports Goal #2 - Advance Southern California's policy interests and planning priorities through regional, statewide, and national engagement and advocacy;

Supports Goal #4 - Provide innovative information and value-added services to enhance member agencies' planning and operations and promote regional collaboration.

160 Project Management

Manager: Kome Ajise

Program Objective:

Improve SCAG's project management practices to support our project managers in delivering quality products and services on time and within budget through the development of a Project Management Manual and training's that outlines the project management processes and procedures that all SCAG project managers will be expected to follow.

Strategic Plan:

Supports Goal #1 – Produce innovative solutions that improve the quality of life for Southern Californians.

Supports Goal #7 – Secure funding to support agency priorities to effectively and efficiently deliver work products.

225 Special Grant Projects

Manager: Sarah Jepson

Program Objective:

To fund and participate in environmental and transportation specialized projects with funding from discretionary grants and/or local funds contributed by local jurisdictions. Grants assist the region and local agencies to better integrate land use, technology and transportation planning to develop alternatives for addressing growth, sustainability and to assess efficient infrastructure investments

that meet community needs. In addition, staff has secured multiple grants to support Go Human, a Regional Active Transportation Safety and Encouragement Campaign. The Campaign will be implemented in partnership with the six county health departments and six county transportation commissions and aims to increase levels of active transportation while reducing collisions. The multi-faceted campaign will include partnering with local agencies on demonstration projects, coordinating safety trainings and workshops, and increasing public awareness of the rules of the road through outreach and advertising partnerships,

SCAG will also administer an ATP grant to develop a regional template for active transportation plans in disadvantaged communities. The template will be used to partner with at least six cities to prepare active transportation plans.

Strategic Plan:

Supports Goal #1 - Produce innovative solutions that improve the quality of live for Southern Californians:

Supports Goal #2 - Advance Southern California's policy interests and planning priorities through regional, statewide, and national engagement and advocacy;

Supports Goal #4 - Provide innovative information and value-added services to enhance member agencies' planning and operations and promote regional collaboration.

230 Regional Aviation & Airport Ground Access Planning

Manager: Naresh Amatya

Program Objective:

Continue to monitor progress of the 2016 RTP/SCS Aviation Program and support policies and actions, including promotion of regionalization at airports within the region, and continue to prepare for updating the Regional Aviation Element in Connect SoCal.

Strategic Plan:

Supports Goal #1 - Produce innovative solutions that improve the quality of life for Southern Californians.

Supports Goal #2 - Advance Southern California's policy interests and planning priorities through regional, statewide, and national engagement and advocacy.

265 Express Travel Choices Phase III

Manager: Annie Nam

Program Objective:

Develop an implementation strategy for mobility innovations and incentives.

Strategic Plan:

Supports Goal #1 - Produce innovative solutions that improve the quality of life for Southern Californians.

Supports Goal #7 - Secure funding to support agency priorities to effectively and efficiently deliver.

266 Regional Significant Locally-Funded Projects

Manager: Erika Bustamante

Program Objective:

This work program funds projects with local funds that are not eligible for Federal planning funds.

Strategic Plan:

Supports Goal #4 - Provide innovative information and value-added services to enhance member agencies' planning and operations and promote regional collaboration.

267 Clean Cities Program

Manager: Jason Greenspan

Program Objective:

Administer the U.S. Department of Energy (DOE) Clean Cities Program for the SCAG Clean Cities Coalition, including performing outreach and marketing in support of expanding alternative fuels in the SCAG region through on going funds from DOE and funds from the California Energy Commission (CEC). Partner with public and private entities to displace petroleum gasoline use by encouraging purchase of alternative vehicles, increasing efficiency of existing fleet vehicles, and reduction of vehicle miles traveled (VMT).

Strategic Plan:

Supports Goal #4 - Provide innovative information and value-added services to enhance member agencies' planning and operations and promote regional collaboration.

275 Sustainable Communities Program

Manager: Jason Greenspan

Program Objective:

The Sustainable Communities Program (SCP) is a proven, recognized and effective framework for

deploying essential planning resources throughout the SCAG region. This collaborative initiative provides assistance to member local jurisdictions to coordinate sustainable transportation, land use and regional policies and issues in local planning. The SCP seeks to provide needed planning resources to local jurisdictions for sustainability planning efforts; develop local plans that support the implementation of the 2016 RTP/SCS; and increase the region's competitiveness for federal and state funds. The program seeks planning solutions to local growth challenges and results in strategies that promote local and regional sustainability through the integration of transportation and land use, with particular focus on developing and practical strategies to reduce greenhouse gases. It will continue to be a critical tool in achieving SB 375 targets and other State goals aimed at reducing GHG emissions. The three main program categories – Integrated Land Use; Active Transportation; and Green Region Initiative – provides a framework for supporting State priorities and reducing vehicle miles travelled (VMT).

Strategic Plan:

Supports Goal #1 - Produce innovative solutions that improve the quality of live for Southern Californians;

Supports Goal #2 - Advance Southern California's policy interests and planning priorities through regional, statewide, and national engagement and advocacy;

Supports Goal #4 - Provide innovative information and value-added services to enhance member agencies' planning and operations and promote regional collaboration.

280 Future Communities Initiative

Manager: Frank Wen & Philip Law

Program Objective:

The Future Communities Initiative, guided by the Emerging Technologies Committee, includes early action items aimed at harnessing the power of new technologies, big data, open data as well as enhanced analytics to promote innovation in regional and local planning and reduce transportation demand. Tools and resources provided through the initiative will enable more informed regional and local policy making, increase the efficiency of public service delivery, and ensure the financial sustainability of future cities. The Future Communities Initiative will play a key role in reducing VMT and GHG emissions by modernizing regional land-use and transportation planning tools, fostering data-driven collaboration with SCAG's partner agencies, and providing local agencies with planning resources to pilot new technologies and initiatives to reduce travel demand.

Strategic Plan:

Supports Goal #1 - Produce innovative solutions that improve the quality of live for Southern Californians;

Supports Goal #3 - Be the foremost data information hub for the region.

Supports Goal #4 - Provide innovative information and value-added services to enhance member agencies' planning and operations and promote regional collaboration.

290 Research, Planning, and Engagement for Sustainable Communities Manager: Jason Greenspan

Program Objective:

SCAG staff initiated implementation of the 2016 RTP/SCS immediately after its adoption, and has since launched research, planning and studies in preparation for the 2020 SCS. Much of SCAG's research and planning is focused on reducing single occupancy vehicle trips and transportation related GHG through: advancing mode shift; transportation demand management; operational efficiency; system accessibility; and integration of future transportation, employment and land use.

Strategic Plan:

Supports Goal #1 - Produce innovative solutions that improve the quality of live for Southern Californians.

Supports Goal #2 - Advance Southern California's policy interests and planning priorities through regional, statewide, and national engagement and advocacy.

FTA Discretionary and Formula Grant Budget

FTA Discretionary and Formula Grant Budget

What is the FTA Discretionary and Formula Grant Budget?

SCAG is the Designated Recipient of Federal Transit Administration (FTA) Urbanized Area Formula Grants under 49 U.S.C. Section 5307 for the large urbanized areas (UZAs) with populations of 200,000 or more (according to the latest U.S. Census) in the SCAG region. Pursuant to the two-year transportation reauthorization bill that was signed into Law on July 6, 2012, the Moving Ahead for Progress in the 21st Century Act (MAP-21; P.L. 112-131), funding is authorized for 49 U.S.C. Section 5339 Bus and Bus Facilities Formula Grants Program and U.S.C. Section 5312 National Research & Technology Program to SCAG due to being the Section 5307 Designated Recipient.

As the Designated Recipient, SCAG is responsible to apply for and pass through Section 5339 and Section 5312 grant funds for specialized transportation programs and projects, which provide capital funding to replace, rehabilitate and purchase buses, vans, fixed guide-way, as well as to construct related facilities and purchase related equipment.

FTA Discretionary and Formula Grant Budget

The following table shows the FTA Discretionary and Formula Grant line item budget.

Cost Category	F	Y19 Amend No. 2	F۱	Y20 Proposed	Incr (Decr)
500XX Staff	\$	58,477	\$	50,282	\$ (8,1 95)
54360 Pass Through Payments		12,075,472		4,480,619	\$ (7,594,853)
55930 Miscellaneous other		64,847		78,051	\$ 13,204
59090 Expense - Local Cash		9,767,224		6,268,529	\$ (3,498,695)
Sub-total	\$	21,966,020	\$	10,877,481	\$ (11,088,539)
51 000 Fringe benefits	\$	46,162	\$	39,926	\$ (6,236)
51 001 Indirect costs	\$	97,894	\$	113,203	\$ 15,309
Total	\$	22,110,076	\$	11,030,610	\$ (11,079,466)

TDA Capital and Debt Service Budget

TDA Capital and Debt Service Budget

What is the TDA Budget?

State of California Public Utilities Code Section 99233.2 authorizes the Transportation Commissions in Los Angeles, Orange, Riverside and San Bernardino counties to allocate up to ¾ of 1 percent of their local transportation funds to SCAG as the multi-county planning agency for the region. SCAG uses TDA to fund local initiatives and to provide cash match as needed for projects funded with state or federal funds.

TDA Capital and Debt Service Budget

In FY 2019-20, the TDA budget includes \$9,424,920 for SCAG consultants and staff related costs, and \$739,005 for capital purchases and debt service payments for furniture/fixtures and audio visual equipment for the new SCAG offices.

The following table shows the TDA line item budget.

	F۱	19 Amend No. 2	FY	20 Proposed	lr	ncr (Decr)
REVENUES:						
TDA Revenue	\$	5,722,249	\$	6,106,028	\$	383,779
Transfer from Fund Balance		758,341		4.057.897		3,299,556
Total Revenues		6,480,590		10,163,925		3,683,335
EXPENDITURES:						
500XX Staff	\$	596,478	\$	1,481,117	\$	884,639
54300 SCAG consultant		4,011,423		3,739,799		(271,624)
54302 Non-Profits/IHL		_		55,629		55,629
55250 Cloud Services		_		56,127		56,127
55920 Other meeting expense		3,344		1,376		(1,968)
55930 Miscellaneous other		106,326		172,829		66,503
581 00 Travel		6,459		34,598		28,139
58110 Mileage		1,500		-		(1,500)
Sub-total		4,725,530		5,541,475		81 5,945
51 000 Fringe benefits - Reg Staff		253,779		856,862		603,083
51 003 Fringe benefits - Intern		_		82,086		82,086
51 001 Indirect Cost		795,454		2,944,497		2,149,043
Non-Capital	\$	5,774,763	\$	9,424,920	\$	3,650,157
55310 F&F Principal		231.850		239.928		8.078
5531 5 F&F Interest		49,426		27,635		(21,791)
55320 AV Principal		102,665		133,703		31,038
55325 AV Interest		21,886		6,390		(15,496)
55730 Capital Outlay		300,000		300,000		
55930 Miscellaneous Other		_		31,349		31,349
Capital & Debt Service	\$	705,827	\$	739,005	\$	33,178
Total Expenditures	\$	6,480,590	\$	10,163,925	\$	3,683,335

General Fund Budget (GF)

What is the General Fund Budget?

The General Fund (GF) has been established to: provide support to the Regional Council (RC) and its Subcommittees for the costs of stipends and travel; fund costs not eligible for grant reimbursement; provide a source of working capital; finance program expenditures, which must be paid prior to sending requisitions to certain federal and state grantors; and authorize establishment of, and borrowing from, a line of credit. The General Fund is not an available resource to fund project costs otherwise chargeable to grants.

The RC is responsible for conducting the affairs of SCAG pursuant to Article V (A) 4 of the By-Laws. Among other duties, the RC reviews and may revise, amend, increase or decrease the proposed annual GF budget as prepared by the Chief Financial Officer. The RC submits the approved GF budget to members of the General Assembly (GA) at least thirty (30) days before the annual meeting for review. After adoption of the budget and the annual assessment schedule by the GA, the RC controls all GF expenditures in accordance with the budget.

Membership Dues Assessments

The By-Laws require the Executive Director to annually submit the GF budget to the RC. Upon its adoption, the GA fixes membership assessment for all members of SCAG in amounts sufficient to provide the funds required by the GF budget. Member dues are calculated in accordance with the guidelines of the By-Laws.

General Fund Line Item Budget

The following table shows General Fund revenues and expenditures by task.

		FY18 ACTUAL	FY19 AMEND NO.2 BUDGET	FY 20 PRO PO SED BUDG ET	NO.	19 AMEND 2 TO FY20 ROPOSED CR (DECR)
	Marsharship Duan					
	Membership Dues: Counties	300,111	307,523	315,098		7,575
	Cities	1,577,575	1,637,939	1,680,031		42,092
	Commissions	88,500	88,500	88,500		-
	Transportation Corridor Agency	10,000	10,000	10,000		-
	Air Districts	10,000	10,000	10,000		-
	Sub-total	1,986,186	\$ 2,053,962	\$ 2,103,629	\$	49,667
REVENUE:	Into an at	102 /1 /	05.000	05 000		
	Interest O ther	1 03,61 6 38,702	95,000 1 21,650	95,000 41,800		- (79,850)
	G eneral Assembly Sponsorships & Registrations	392,095	340,000	340,000		(77,630)
	Proceeds of Financing	1,943,484	0.0,000	0 .0,000		-
	Transfer from Fund Balance	-	-	1,355,035		1,355,035
	Sub-total	2,477,898	\$ 556,650	\$ 1,831,835	\$	1,275,185
	Total Revenues	4,464,084	\$ 2,610,612	\$ 3,935,464	\$	1,324,852
	1 otal Nevendes	-	2,010,012	\$ 0,700,404	<u> </u>	1,024,002
EXPENDITURES:						
	Regional Council:					
	Staff Time	110	9,904	10,102		198
	Legal Services	114,943	1 05,000	120,000		15,000
	Miscellaneous O ther	1,165	1,000	-		(1,000)
	Networking Mtgs/Special Events	495	15,000	1,000		(1 4,000)
	O ther Meeting Expense	6,673	20,000	10,000		(10,000)
Task .01	Printing	-	500	-		(500)
Regional Council	RC/Committee Meeting	22,032	20,000	25,000		5,000
	RC Retreat	9,734	5,000	10,000		5,000
	Stipends Travel - Outside	191,350	207,422	210,485		3,063 35,000
	Travel - Local	59,082 35,803	25,000 20,000	60,000 35,000		15,000
	Travel - Reg Fees	8,331	20,000	35,000		1 3,000
	Mileage - Local	23,606	15,000	25,000		10,000
	Task sub-total	473,325	\$ 443,826	\$ 506,587	\$	62,761
	- 1			_		
	External Legislative:					
	Staff Time	-	6,575	5,717		(858)
Task 0.02	Federal Lobbyist	-	100,000	115,000		15,000
Legislative	Other Meeting Expense	23,358	20,000	40,000		20,000
	Resource Materials / Subscriptions	3,216	-	2,000		2,000
	State Lobbyist	92,399	95,850	100,000		4,150
L	Task sub-total	118,974	\$ 222,425	\$ 262,717	\$	40,292
	RHNA:					
Task .03	Staff Time	56,193	195,782	211,357		15,575
	RHNA Subregional Delegation	-	-	500,000		500,000
RHNA	Legal Services	_	50,000	-		(50,000)
	Task sub-total	56,193	\$ 245,782	\$ 711,357	\$	465,575

General Fund Line Item Budget (continued...)

Other Non-Labor: Bank Fees			FY18 ACTUAL	FY19 AMEND NO.2 BUDGET	FY20 PR0 P0 SED BUDG ET	FY19 AMEND NO. 2 TO FY20 PROPOSED INCR (DECR)
Bank Fees		Jan. 11				
Contingency			12.050	12 500	12 500	
Demographic Workshop 26,785 18,000 28,000 10,000 20,000 100,000 20,000 100,000 20,000 100,000 20,000 100,000 20,000 100,000 20,000 100,000 20,000 100,000 20,000 100,000 20,000 100,000 100,000 20,000 100,000 100,000 20,000 100,00			1	12,500	12,500	-
Economic Summit		,		18 000	28 000	10 000
Housing Summit						
Legal Services			100,376			1
Miscellaneous Other			65.813	,	20,000	
Task 0.04		_	1	6.000	90.475	84,475
Other Non-Labor Professional Memberships 10,630 11,500 11,500 -	Task 0.04				-	
Non-Labor Professional Memberships SCAB Consultant 323,528 60,000 76,400 16,400 5CAB Consultant 323,528 60,000 76,400 16,400 7.500 5CAB Consultant 323,528 60,000 32,000 32,000 32,000 -	Other		1	.,	25.000	1 ' '
SCAG Memberships 52,717 108,500 116,000 7,500 Scholarships 36,000 32,000 32,000 - 32,000 - 32,000 56,000 17 17 17 - 1 - 1 18 18 18 18 18	Non-Labor		1	11,500		_
Scholarships 36,000 32,000 32,000 5.00		·	323,528	60,000	76,400	16,400
Scholarships 36,000 32,000 32,000 5,000		SCAG Memberships	52.717	108.500	116.000	7.500
Sponsorships 181,596 135,000 200,000 65,000 Travel 1,968 4,500 2,500 (2,000) 1,000 1,0		Scholarships	36,000	32,000	32,000	_
Travel - Local 1.456 500 1.500 1.000 1.500		Sponsorships	181,596	135,000	200,000	65,000
Staff Lodging Expense 13,244		Travel	1,968	4,500	2,500	(2,000)
Mileage - Local		Travel - Local	1,456	500	1,500	1,000
Task sub-total		Staff Lodging Expense	13,294	-	13,500	13,500
Staff Time		Mileage - Local				-
Staff Time		Task sub-total	1,872,851	\$ 529,000	\$ 729,875	\$ 200,875
Staff Time		Conord Accombin				
Task .06		,	2 222	24 272	20 (22	2.051
Task .06						,
Task .06	T	•	1	- 373,000	-	277,000
Travel - Outside			1	25,000	25,000	-
Mileage	G A	Travel - 0 utside	15,232	-	-	-
Task sub-total 627,538			1	-	-	-
Task .07		1				-
Task .07		l ask sub-total	627,538	\$ 429,372	\$ 728,423	\$ 299,051
Task .07		I easehold Improvements:				
LHI SCAG Consultant Task sub-total Task sub-total	Task .07	•	391.092	_	_	_
Task .10 Capital Outlay > \$5K: Capital Outlay 360.781 - - -	LHI	1	1 46,006	-	_	-
Capital Capital Outlay 360,781 - - - -		Task sub-total	537,097	\$ -	\$ -	\$ -
Capital Capital Outlay 360,781 - - - -		To the state of				
Task .11		1 '	2/0.701			
Task .11	Сарітаї	Capital Outlay		- -		-
Public Records Administration		J	300,781	.	.	-
Public Records Administration	Task .11	Public Records Administration:				
International Collaboration: Staff Time 9,003 9,514 9,958 444 Task .14 Printing - 5,000 5,000 - International Travel 14,860 5,000 30,000 25,000 Collaboration Travel - Local 177 - - - Mileage 57 - - -			1,786	20,658	21,153	495
Staff Time 9,003 9,514 9,958 444 Task .1 4 Printing - 5,000 5,000 - International Travel 14,860 5,000 30,000 25,000 Collaboration Travel - Local 177 - - - Mileage 57 - - -	Administration		1,786			\$ 495
Staff Time 9,003 9,514 9,958 444 Task .1 4 Printing - 5,000 5,000 - International Travel 14,860 5,000 30,000 25,000 Collaboration Travel - Local 177 - - - Mileage 57 - - -		7				
Task .14 Printing - 5,000 5,000 - International Collaboration Travel Local Mileage 14,860 5,000 30,000 25,000 57 - - - - -						
International Travel 14,860 5,000 30,000 25,000 Collaboration Travel - Local 177 - -	Task 1%		9,003		,	444
Collaboration Travel - Local 177 - - -		1 -	1 / 840			25 000
Mileage 57			I .		-	25,500
24,097 \$ 19,514 \$ 44,958 \$ 25,444			57	-	-	-
]	24,097	\$ 19,514	\$ 44,958	\$ 25,444

General Fund Line Item Budget (continued...)

		FY18 ACTUAL	19 AMEND 2 BUDGET		FY 20 ROPO SED BUDG ET	NO.	19 AMEND 2 TO FY20 ROPOSED CR (DECR)
Task .20	Go Human Events:						
Go Human Events	G o Human	229	-		-		-
		229	\$ -	\$	-	\$	-
	Debt Service, F&F and AV						
	F&F Principal	97,023	-		_		-
Task .22	F&F Interest	19,464	-		-		-
Debt Service,	AV Principal	33,766	-		-		-
F&F and AV	AV Interest	6,193	-		-		-
		156,446	\$ -	\$	-	\$	-
Task .23	Other Labor:						
Other	Staff Time	10,893	10,924		1 4,1 47		3,223
Labor	Stan Fine	10,070	10,724		1 -1,1 -17		0,220
		10,893	\$ 10,924	\$	1 4,1 47	\$	3,223
	Total for all tasks	4,240,210	\$ 1,921,501	\$	3,019,217	\$	1,097,716
	Allocated Fringe Benefits		220,821		238,890		18,069
	Allocated Indirect Costs	,	468,290	_	677,357		209,067
	Total	4,430,734	\$ 2,610,612	\$	3,935,464	\$	1,324,852

^{*}Totals may not add due to rounding

Fringe Benefits Budget

Fringe Benefits Budget (FB)

What is the Fringe Benefits Budget?

Fringe benefits (FB) are employee-associated costs such as leave expenses (vacation, holidays, personal floating holidays, sick leave, etc.), health plan expenses, retirement plan expenses, workers' compensation insurance, unemployment insurance, bus/rail/carpool expenses, tuition reimbursement expenses, and deferred compensation expenses. These costs are expressed as a rate for full-time regular staff. The rate is the pooled costs of the fringe benefits divided by the total salaries for full-time regular staff.

To participate in SCAG's fringe benefits program, staff must hold benefits-eligible positions as regular, at-will or limited-term positions. Some of these programs provide staff and their families with financial protection if they become ill or disabled. Others are designed to aid them in preparing for retirement or in meeting educational costs they incur for themselves. Others are designed to allow staff and their family's time to recreate and spend time together.

The employee-associated costs are related to SCAG's full-time staff to generate a fringe benefits burden rate. The fringe benefits burden is applied to all staff charges in OWP, General Fund and Indirect projects.

A rate is applied to all OWP, GF and IC salaries, e.g., for every \$1,000 of salaries, the FB budget is \$794.03 (79.40%).

Some part-time staff, interns, and temporary employees are eligible for SCAG's limited fringe benefits. Part-time staff, interns, and temporary employee benefits are calculated separately and are not part of the fringe benefits burden rate.

Fringe Benefits Budget

Fringe Benefits Budget

The following table shows the Fringe Benefits line item budget.

GL Account	Line Item	FY19 Amend No. 2	FY20 Proposed	Incr (Decr)
60002	Sick leave	272,404	328,780	56,376
60004	PFH	245,056	295,067	50,011
60003	Holiday	571,934	657,175	85,241
60001	Vacation	1,023,687	1,044,560	20,873
60032	Sick - Interns	-	15,900	15,900
60110	PERS	4,607,315	5,396,689	789,374
601 20	PARS	73,621	75,094	1,473
60200	Health insurance - actives	1,353,600	1,478,400	124,800
60201	Health insurance - retirees PAYGO	636,009	636,009	-
60202	Health insurance - retirees GASB 45	242,805	242,805	_
60210	Dental insurance	217,049	235,826	18,777
60220	Vision insurance	59,632	65,501	5,869
60225	Life insurance	83,863	78,190	(5,673)
60240	Medicare tax employers - regular staff	21 8,855	240,863	22,008
60245	Social security tax employers - regular staff	38,250	-	(38,250)
60250	Medicare tax employers - interns	-	6,917	6,917
60255	Social security tax employers - interns	-	36,491	36,491
60300	Tuition reimbursement	32,832	43,776	10,944
60310	Bus passes - regular staff	156,639	137,749	(18,890)
60315	Bus passes - interns	-	38,093	38,093
60320	Carpool reimbursement	420	420	-
60400	W orkers compensation	170,048	170,048	-
60405	Unemployment compensation Insurance	35,000	35,000	-
60410	Miscellaneous employee benefits	66,035	66,954	91 9
60415	SCAG 457 match	120,500	96,500	(24,000)
60450	Benefits administrative fees	2,914	3,508	594
60500	Automobile allowance	18,420	1 4, 400	(4,020)
		10,246,888	11,440,715	1,193,827

^{*}Totals may not add due to rounding

Indirect Cost Budget

Indirect Cost Budget (IC)

What is the Indirect Cost Budget?

The Indirect Cost Budget is established to provide funding for staff salaries, fringe benefits and other non-labor costs that are not attributable to an individual direct program project, except on a pro-rata basis. The Indirect Cost Allocation Plan (ICAP) is based on Caltrans guidelines and requires their approval.

How is the Indirect Cost Budget Funded?

An IC rate, approved by Caltrans, is applied to all productive staff salaries and fringe costs. For example, for every \$1,000 of direct salaries and fringe, the IC budget is \$1,254.95 (125.50%). A review of the comprehensive line item budget chart on page 12 shows the impact of this concept. Notice that the OWP (pg.18) and General Fund (pg.39) budgets have each allocated funds for indirect costs which represents each budget component's share of funding the Indirect Cost program.

Indirect Cost Budget

Indirect Cost Budget

The following table shows the IC budget by category.

GL Account	Cost Category	FY19 Amend No. 2		FY20 Proposed	lr	ncr (Decr)
	Staff	\$ 5,011,133	\$	5,833,775	\$	822,642
54300	SCAG consultant	1,688,172	:	1,333,750		(354, 422)
54340	Legal	125,000	1	40,000		(85,000)
55210	Software support	453,078	1	51 9, 400		66,322
55220	Hardware support	86,000	1	41 5,000		329,000
55230	Computer maintenance	2,000	1	250,000		248,000
55240	Repair-maintenance	15,000	ı	26,500		11,500
55315	Furniture & Fixture Interest	_		11,604		11,604
55325	Audio-visual Equipment Interest	_		19,745		19,745
55400	Office rent / Operating expense	724,350	1	1,538,000		813,650
55410	Office rent satellite	245,883	:	260,000		1 4,117
55415	Off-site Storage	2,500	1	5,000		2,500
55420	Equipment leases	120,000	1	100,000		(20,000)
55430	Equip repairs and maintenance	26,500	1	1,000		(25,500)
55435	Security Services	100,000	1	100,000		-
55440	Insurance	199,089		238,385		39,296
55441	Payroll / bank fees	15,000	1	15,000		-
55445	Taxes	5,000	1	5,000		-
55460	Materials & equipment < \$5K	14,000	1	64,000		50,000
55510	Office supplies	73,800	1	73,800		-
55520	Graphic Supplies	2,500	1	2,500		_
55530	Telephone	170,000	1	195,000		25,000
55540	Postage	10,000	1	10,000		_
55550	Delivery services	-		5,000		5,000
55600	SCAG memberships	91,950	1	76,200		(15,750)
55610	Professional memberships	-		1,500		1,500
55620	Resource materials	57,300	1	70,800		13,500
55700	Depreciation - furniture & fixture	232,000	1	185,000		(47,000)
55710	Depreciation - computer	35,000	1	-		(35,000)
55715	Amortization - software	250,000	1	1,684		(248, 31 6
55720	Amortization - lease	70,000	1	62,500		(7,500)
55800	Recruitment adverting	20,000	1	25,000		5,000
55801	Recruitment - other	38,000	1	45,000		7,000
55810	Public notices	2,500	1	2,500		-
55820	In House Training	20,000	1	30,000		10,000
55830	Networking Meetings/Special Events	11,500	1	22,500		11,000
55840	Training Registration	65,000	1	65,000		_
55920	Other meeting expense	2,500	1	2,500		_
55930	Miscellaneous other	6,500	1	9,500		3,000
55950	Temporary help	38,500	1	105,000		66,500
561 00	Printing	20,000		23,000		3,000
581 00	Travel	82,500		82,800		300
581 01	Travel - local	21,250		19,500		(1,750
58110	Mileage	26,100	1	23,500		(2,600)
	Sub-total	\$ 10,179,605	\$	11,915,943	\$	1,736,338
51 000 Fringe	benefits - regular staff	3,828,743		4,508,334		679,591
51 003 Fringe	benefits - interns	_		15,315		1 5,31 5
	Total	\$ 14,008,348	\$	16,439,592	\$	2,431,244

^{*}Totals may not add due to rounding

Indirect Cost Budget

IC Functional Activities

The Indirect Cost budget is spread across several functional areas within the agency. The following chart describes the functional areas.

Group	Area	Functional Activity
Administration	Finance	Finance is responsible for all financial activities of the agency, including accounting, budget & grants, investment policy, contracts, procurement, internal audits, and directing outside audits.
	Human Resources	Human Resources (HR) is responsible for staff recruitment, employee relations, training, employee benefits, maintaining personnel records, and administration of personnel rules and systems.
	Information Technology	Information Technology (IT) supports IT operations, computers for office staff, modeling and GIS capabilities, phone systems, video conferencing and networks as well as Facilities/property management forall of SCAG offices.
Agency-wide Management		The Agency-wide Management section is responsible for the management of staff, the budget, and day-to-day operations of the departments. The Executive Director is the official representative of the agency and its policies.
Legal Services		Legal Services is responsible for all internal and external legal affairs of the Association.
Policy & Public Affairs	Legislation	This unit is responsible for interfacing with the legislative processes at the federal and state level.
	Regional Services & Public Affairs	The primary responsibility of this unit is to maintain and expand governmental, community and private sector participation in the regional planning work of SCAG. This is done by working with cities and counties, local government officials, community and business interest groups.



Comprehensive Budget

Fiscal Year 2019-2020

SECTION III
Appendices

Description of Budget Line Item

The following chart shows budget line items and a description.

Account/Line Item	Description
500XX Staff	Staff wages including non-worktime.
54300 Consultant	Outside experts retained to provide special expertise.
54302 Non-Profits/IHL	Partnerships with non-profit organizations and institutes of higher learning (IHL).
54303 Consultant TC	Same as 54300 above. Toll credits are used in lieu of local matching funds, which allows for work to be 100% funded with federal funds.
54340 Legal	Outside legal experts retained to provide special expertise.
54360 Pass-Through Payments	Payments received by SCAG but passed through to other agencies.
55210 Software Support	Fees paid for telephone support and updates of SCAG's high end desktop and network software.
55220 Hardware Support	Fees paid for maintenance and repair contracts on SCAG's computer servers.
55230 Computer Maintenance	Fees paid for maintenance on SCAG computers.
55240 Repair - Maintenance	Processes that do not enhance function or extend the useful life of an asset are expensed as repairs.
55250 Cloud Services	Monthly recurring costs for cloud compute and storage capacity.
5528X 3rd Party Contribution	Like-kind contribution from other agencies that are match for SCAG's grants.
55284 Toll Credits	Toll credits are earned when the state funds a capital transportation investment with toll revenues earned on existing toll facilities. Toll credits that can be used as a substitution for local matching funds, which allows for work to be 100% funded with federal funds.
55310 Furniture & Fixture Principal	Principal paid for furniture and fixture.
55315 Furniture & Fixture Interest	Interest paid for furniture and fixture.
55320 Audio-visual Equipment Principal	Principal paid for audio-visual equipment.
55325 Audio-visual Equipment Interest	Interest paid for audio-visual equipment.
55400 Office Rent / Operating Expense	Rent and operating expense paid for SCAG's main office.

Account/Line Item	Description
55410 Office Rent Satellite	Rent paid for SCAG's satellite offices.
55415 Off-site Storage	Fees paid for off-site storage.
55420 Equipment Leases	Fees paid for copier, telephone, postage, equipment, etc.
55425 Lease Obligation Payment	Lease obligation payable to the landlord of the Los Angeles office in FY18.
55430 Equipment Repairs - Maintenance	Fees paid to outside vendors to repair SCAG owned equipment.
55435 Security Services	The cost of physical security services at SCAG's locations.
55440 Insurance	SCAG's liability insurance.
55441 Payroll / Bank Fees	Fees paid for payroll processing & bank services.
55445 Taxes	Personal property taxes levied on SCAG's assets.
55460 Materials & Equipment <\$5,000	Used to buy capital equipment with unit costs under \$5,000 (it's not necessary to capitalize and depreciate).
55510 Office Supplies	Routine office supplies and paper for copy machines.
55520 Graphic Supplies	Materials used in the production of documents for agency communications, presentations, etc.
55530 Telephone	SCAG's monthly telephone fees paid for both voice and data lines.
55540 Postage	Postage and delivery fees.
55550 Delivery Services	Cost of outside courier delivery and other non-USPS services.
55580 Outreach/Advertisement	Cost of advertising and public outreach for SCAG programs and services.
55600 SCAG Memberships	Pays for SCAG to belong to various organizations.
55610 Professional Memberships	Fees paid on behalf of SCAG employees to belong to certain professional organizations.
55620 Resource Materials / Subscriptions	Fees for book purchases, subscriptions and data acquisition.
55700 Depreciation - Furniture & Fixtures	The general fund buys assets that have a cost greater than \$5,000 using account 55730, Capital Outlay. The cost is recovered when depreciation is charged to a grant using this account.

Account/Line Item	Description
55710 Depreciation - Computer	Same as 55700 above.
compater	
55715 Amortization – Software	To account for amortization of software.
55720 Amortization – Lease	To account for amortization of leasehold improvements.
55725 Fixed Asset Write-Down	Adjustments to the carrying cost of capitalized assets.
55730 Capital Outlay	Fixed asset purchases greater than \$5,000. The cost is recovered when depreciation is charged to a grant.
55800 Recruitment - Advertising	Advertising in certain journals and publications regarding job opportunities at SCAG.
55801 Recruitment – Other	Moving expenses and cost of sponsoring foreign employees (visas).
55810 Public Notices	Legal advertising that SCAG must undertake to support certain programs or grants.
55820 Staff Training	Used to provide access to outside training opportunities or to bring experts for in-house training.
55830 Networking Meetings / Special Events	Cost of informational events attended by SCAG staff and elected officials.
55840 Training Registration	Training registration cost for staff.
55860 Scholarships	Contributions by SCAG to offset the educational expense of selected students.
55910 RC/Committee Meetings	Pays for the food and other expenses associated with hosting RC and committee meetings.
55912 RC Retreat	The RC holds an annual off-site retreat. This budget pays for the actual meeting expenses such as meals and conference facilities.
55914 RC General Assembly	The by-laws require an annual meeting of the membership. This budget pays for the actual meeting expenses such as meals and conference facilities.
55915 Demographic Workshop	Pays for the meeting expenses of the annual workshop that addresses demographic issues.
55916 Economic Summit	Pays for the meeting expenses of the annual summit that addresses economic issues.
55918 Housing Summit	Pays for the expenses of the annual summit that addresses housing issues.
55920 Other Meeting Expense	Pays for other, non-food expenses related to meeting support.
55925 RHNA Subregional Delegation	Financial assistance for subregional entities who accept delegation of the RHNA process.

Account/Line Item	Description
55930 Miscellaneous Other	Pays for other, minor expenses not categorized elsewhere.
55940 Stipend-RC Meeting	Stipends paid to RC Members for attending meetings.
55950 Temporary Help	SCAG occasionally uses employment agencies to provide short term staffing.
55980 Contingency – General Fund	Funds available for unforeseen spending.
56100 Printing	Pays for outside printing costs of SCAG publications and brochures.
58100 Travel	Pays for staff and RC travel on behalf of SCAG projects.
58101 Travel – Local	Travel inside the SCAG region.
58110 Mileage	Cost of automobile travel at the IRS rate per mile.
58150 Staff Lodging Expense	General funds used to pay for staff lodging expenses, under certain conditions, greater than state or federal guidelines.
58200 Travel-Registration Fees	Pays for conference and seminar registration fees.
58800 RC Sponsorships	General funds allocated to events supported by RC actions.
59090 Expense-Local Cash	Cash contributions from local agencies for projects funded with federal pass-through funds from SCAG.
60110 Retirement-PERS	Pays for employee share of contributions to PERS.
60120 Retirement-PARS	SCAG contribution to the supplemental defined benefit retirement plan.
60200 Health Insurance – Active Employees	SCAG contribution for employee health insurance
60201 Health Insurance - Retirees PAYGO	Retiree health insurance premiums paid to CalPERS.
60202 Health Insurance - Retirees GASB 45	Retiree health insurance premiums paid to the California Employers' Retiree Benefit Trust, as computed by an actuary.
60210 Dental Insurance	SCAG contribution for employee dental insurance
60220 Vision Insurance	SCAG contribution for employee vision insurance
60225 Life Insurance	SCAG cost of life insurance for each benefit-eligible employee.

Account/Line Item	Description
60240 Medicare Tax Employer Share	SCAG pays a percentage of 1.45% (of payroll) contribution to Medicare for all employees hired after 1986.
60245 Social Security Tax Employers	Employer's share of social security on wages paid.
60250 Medicare Tax ER – Interns	SCAG pays a percentage of 1.45% (of payroll) contribution to Medicare for all employees hired after 1986.
60255 Social Security ER – Interns	Employer's share of social security on wages paid.
60300 Tuition Reimbursement	All employees can participate in a tuition reimbursement program for work related classes.
60310 Transit Passes	All employees who utilize public transportation to commute are eligible to be reimbursed up to a specified maximum.
60315 Bus Passes NT – Interns	Interns who utilize public transportation to commute are eligible to be reimbursed up to a specified maximum.
60320 Carpool Reimbursement	Eligible employees who are members of a carpool receive a specified monthly allowance.
60400 Workers Compensation Insurance	This is mandated insurance for employees that provides a benefit for work-related injuries.
60405 Unemployment Comp Insurance	Payments for unemployment insurance claims filed by former employees.
60410 Miscellaneous Employee Benefits	The cost of SCAG's Employee Assistance Program.
60415 SCAG 457 Match	SCAG managers and directors receive matching funds for 457 Plan deferred compensation contributions.
60450 Benefits Administrative Fees	These fees pay for third parties who administer SCAG's cafeteria plan.
60500 Automobile Allowance	Allowances payable to executives in accordance with employment contracts.

SOUTHERN CALIFORNIA ASSOCIATION OF GOVERNMENTS

	UNINC POP COUNTIES/TOTAL POP CITIES	ASSESSMENTS 2019-20
COUNTIES (6)		
IMPERIAL LOS ANGELES ORANGE RIVERSIDE SAN BERNARDINO VENTURA	40,007 1,057,162 129,278 385,953 311,659 97,865	7,291 135,177 37,250 61,573 54,533 19,274
SUB-TOTAL	2,021,924	315,098
<u>CITIES (189)</u>		
ADELANTO AGOURA HILLS ALHAMBRA ALISO VIEJO ANAHEIM APPLE VALLEY ARCADIA ARTESIA AVALON AZUSA BALDWIN PARK BANNING BARSTOW	35,293 20,878 86,665 51,950 357,084 73,984 57,704 16,792 3,867 49,954 76,708 31,282	3,844 2,228 8,712 5,423 34,587 7,511 5,968 1,841 466 5,234 7,769 3,464 2,563
BARSTOW BEAUMONT BELL BELLFLOWER BELL GARDENS BEVERLY HILLS BIG BEAR LAKE BLYTHE BRADBURY BRAWLEY BREA BUENA PARK BURBANK CALABASAS	24,411 48,237 36,325 77,682 43,051 34,504 5,512 19,389 1,069 27,417 44,890 83,995 107,149 24,296	2,563 5,071 3,942 7,861 4,580 3,770 622 2,087 201 3,098 4,754 8,459 10,903 2,552

SOUTHERN CALIFORNIA ASSOCIATION OF GOVERNMENTS

	UNINC POP	
	COUNTIES/TOTAL	ASSESSMENTS
	POP CITIES	2019-20
CALEXICO	41,199	4,404
CALIMESA	8,876	941
CALIPATRIA	7,488	810
CAMARILLO	68,741	7,014
CANYON LAKE	11,018	1,294
CARSON	93,799	9,388
CATHEDRAL CITY	54,791	5,692
CERRITOS	50,058	5,244
CHINO	86,757	8,721
CHINO HILLS	83,159	8,380
CLAREMONT	36,446	3,954
COACHELLA	45,635	4,824
COLTON	53,724	5,591
COMMERCE	13,067	1,488
CORONA	168,574	16,724
COSTA MESA	115,296	11,675
COVINA	49,006	5,144
CUDAHY	24,343	2,557
CULVER CITY	39,860	4,277
CYPRESS	49,978	5,236
DANA POINT	34,071	3,729
DESERTHOT SPRINGS	29,742	3,318
DIAMOND BAR	57,460	5,945
DOWNEY	114,146	11,567
DUARTE	22,013	2,336
EASTVALE	64,855	6,646
EL CENTRO	46,315	4,889
EL MONTE	117,204	11,856
EL SEGUNDO	16,784	1,840
FILLMORE	15,953	1,762
FONTANA	212,000	20,839
FOUNTAIN VALLEY	56,920	5,894
FULLERTON	144,214	14,416
GARDEN GROVE	176,896	17,513
GARDENA	61,246	6,304
GLENDALE	205,536	20,227
GLENDORA	52,703	5,494
GRAND TERRACE	12,524	1,437
HAWAIIAN GARDENS	14,666	1,640

SOUTHERN CALIFORNIA ASSOCIATION OF GOVERNMENTS

	UNINC POP	
	COUNTIES/TOTAL	ASSESSMENTS
	POP CITIES	2019-20
HAWTHORNE	88,772	8,912
HEMET	83,166	8,381
HERMOSA BEACH	19,673	2,114
HESPERIA	94,829	9,486
HIDDEN HILLS	1,892	279
HIGHLAND	54,761	5,689
HOLTVILLE	6,501	716
HUNTINGTON BEACH	202,648	19,953
HUNTINGTON PARK	59,473	6,136
IMPERIAL	19,372	2,086
INDIAN WELLS	5,574	628
INDIO	87,883	8,828
INDUSTRY	437	141
INGLEWOOD	113,559	11,511
IRVINE	276,176	26,921
IRWINDALE	1,450	237
JURUPA VALLEY	106,054	10,800
LA CANADA FLINTRIDGE	20,683	2,210
LA HABRA	62,850	6,456
LA HABRA HEIGHTS	5,454	617
LA MIRADA	49,590	5,199
LA PALMA	15,948	1,761
LA PUENTE	40,686	4,355
LA QUINTA	41,204	4,405
LA VERNE	33,260	3,652
LAGUNA BEACH	23,309	2,459
LAGUNA HILLS	31,818	3,515
LAGUNA NIGUEL	65,377	6,695
LAGUNA WOODS	16,597	1,823
LAKE ELSINORE	63,365	6,504
LAKE FOREST	84,845	8,540
LAKEW00D	81,179	8,193
LANCASTER	161,485	16,052
LAWNDALE	33,607	3,685
LOMA LINDA	23,946	2,519
LOMITA	20,715	2,213
LONG BEACH	478,561	46,099
LOS ALAMITOS	11,863	1,374
LOS ANGELES	4,054,400	385,446
LYNW00D	72,015	7,324

SOUTHERN CALIFORNIA ASSOCIATION OF GOVERNMENTS

	UNINC POP	
	COUNTIES/TOTAL	ASSESSMENTS
	POP CITIES	2019-20
MALIBU	12,957	1,478
MANHATTAN BEACH	35,991	3,911
MENIFEE	91,902	9,209
MISSION VIEJO	95,987	9,596
MONROVIA	38,787	4,175
MONTCLAIR	39,326	4,227
MONTEBELLO	64,327	6,596
MONTEREY PARK	62,240	6,398
MOORPARK	37,044	4,010
MORENO VALLEY	207,629	20,425
MURRIETA	113,541	11,509
NEEDLES	5,177	591
NEWPORT BEACH	87,182	8,761
NORCO	26,761	3,036
NORWALK	107,546	10,941
OJAI	7,679	828
ONTARIO	177,589	17,578
OXNARD	206,499	20,318
PALM DESERT	52,769	5,500
PALM SPRINGS	47,706	5,021
PALMDALE	158,905	15,808
PALOS VERDES ESTATES	13,519	1,531
PARAMOUNT	56,000	5,807
PASADENA	144,388	14,432
PERRIS	77,837	7,876
PICO RIVERA	64,260	6,589
PLACENTIA	52,755	5,499
POMONA	155,687	15,503
PORTHUENEME	23,929	2,518
RANCHO CUCAMONGA	176,671	17,491
RANCHO MIRAGE	18,738	2,026
RANCHO PALOS VERDES	42,723	4,548
REDLANDS	71,196	7,247
REDONDO BEACH	68,677	7,008
RIALTO	107,041	10,893
RIVERSIDE	325,860	31,629

SOUTHERN CALIFORNIA ASSOCIATION OF GOVERNMENTS

	UNINC POP	
	COUNTIES/TOTAL	ASSESSMENTS
	POP CITIES	2019-20
ROLLING HILLS	1,939	284
ROLLING HILLS ESTATES	8,111	869
ROSEMEAD	55,267	5,737
SAN BERNARDINO	221,130	21,704
SAN BUENAVENTURA	111,269	11,294
SAN CLEMENTE	65,543	6,711
SAN DIMAS	34,507	3,770
SAN FERNANDO	24,602	2,581
SAN GABRIEL	40,920	4,378
SAN JACINTO	48,146	5,062
SAN JUAN CAPISTRANO	36,759	3,983
SAN MARINO	13,272	1,508
SANTA ANA	338,247	32,802
SANTA CLARITA	216,589	21,274
SANTA FE SPRINGS	18,335	1,987
SANTA MONICA	92,416	9,257
SANTA PAULA	31,138	3,451
SEAL BEACH	25,984	2,962
SIERRA MADRE	10,986	1,291
SIGNAL HILL	11,749	1,363
SIMIVALLEY	128,760	12,951
SOUTH EL MONTE	20,882	2,229
SOUTH GATE	98,133	9,799
SOUTH PASADENA	26,047	2,968
STANTON	39,470	4,240
TEMECULA	113,181	11,475
TEMPLE CITY	36,411	3,950
THOUSAND OAKS	130,196	13,087
TORRANCE	149,245	14,893
TUSTIN	82,344	8,303
TWENTYNINE PALMS	27,046	3,063
UPLAND	77,017	7,798
VERNON	209	120
VICTORVILLE	123,701	12,472
VILLA PARK	5,951	664
WALNUT	30,457	3,386
WEST COVINA	108,245	11,007

SOUTHERN CALIFORNIA ASSOCIATION OF GOVERNMENTS

	UNINC POP	
	COUNTIES/TOTAL	ASSESSMENTS
	POP CITIES	2019-20
WEST HOLLYWOOD	36,723	3,980
WESTLAKE VILLAGE	8,358	892
WESTMINSTER	94,476	9,453
WESTMORLAND	2,325	320
WILDOMAR	36,287	3,939
WHITTIER	87,369	8,779
YORBA LINDA	69,121	7,050
YUCCA VALLEY	21,834	2,319
YUCAIPA	54,651	5,679
SUB-TOTAL	16,804,301	1,680,031
GRAND TOTAL-ASSESSMENTS	18,826,225	1,995,129
COMMISSIONS		
SBCTA	2,174,938	25,000
RCTC	2,415,955	25,000
VCTC	859.073	10,000
ICTC	190,624	3,500
Transportation Corridor Agency	170,024	10,000
OCTA	3,221,103	25,000
Air Districts	3,221,103	10,000
SUB-TOTAL	8,861,693	108,500
TOTAL MEMBERSHIP AND ASSESSMENTS		0.100.700
TOTAL MEMBERSHIP AND ASSESSMENTS	_	2,103,629

SCAG Salary Schedule

	Ranges						
Classification	Minimum	Minimum	Midpoint	Midpoint	Maximum	Maximum	
		Hourly		Hourly		Hourly	Time Base
1 Accountant I	\$58,178.59	\$27.97	\$66,897.73	\$32.16	\$75,616.86	\$36.35	Monthly
2 Accountant II	\$63,404.97	\$30.48	\$72,91 4.44	\$35.06	\$82,423.91	\$39.63	Monthly
3 Accountant III	\$70,390.48	\$33.84	\$80,945.23	\$38.92	\$91,499.98	\$43.99	Monthly
4 Accounting Systems Analyst	\$77,987.86	\$37.49	\$89,689.86	\$43.12	\$1 01,391.87	\$48.75	Monthly
5 Accounting Technician	\$45,533.28	\$21.89	\$52,365.83	\$25.18	\$59,198.37	\$28.46	Hourly
6 Administrative Assistant	\$51,601.11	\$24.81	\$59,329.32	\$28.52	\$67,057.54	\$32.24	Hourly
7 Assistant Analyst to the Ex Director	\$67,996.53	\$32.69	\$78,185.33	\$37.59	\$88,374.12	\$42.49	Monthly
8 Assistant Internal Auditor	\$77,919.09	\$37.46	\$89,595.17	\$43.07	\$1 01,271.25	\$48.69	Monthly
9 Assistant Regional Planner	\$64,738.25	\$31.12	\$74,459.67	\$35.80	\$84,181.09	\$40.47	Monthly
10 Assistant to the Executive Director	\$109,205.74	\$52.50	\$1 25,590.61	\$60.38	\$1 41,975.48	\$68.26	Monthly
11 Associate Analyst to the Ex Director	\$80,762.57	\$38.83	\$92,874.29	\$44.65	\$1 04,986.00	\$50.47	Monthly
12 Associate IT Projects Manager	\$75,474.55	\$36.29	\$86,798.40	\$41.73	\$98,122.25	\$47.17	Monthly
13 Associate Regional Planner	\$75,474.55	\$36.29	\$86,798.40	\$41.73	\$98,122.25	\$47.17	Monthly
14 Budget and Grants Analyst I	\$63,546.15	\$30.55	\$73,076.84	\$35.13	\$82,607.52	\$39.72	Monthly
15 Budget and Grants Analyst II	\$74,530.67	\$35.83	\$85,71 4.00	\$41.21	\$96,897.32	\$46.59	Monthly
16 Chief Counsel/Director of Legal Services	\$190,459.68	\$91.57	\$219,032.54	\$105.30	\$247,605.40	\$119.04	Monthly
17 Chief Financial Officer	\$1 81,261.12	\$87.14	\$208,452.89	\$100.22	\$235,644.66	\$117.04	Monthly
18 Chief Information Officer	\$172,531.61	\$82.95	\$1 98,420.47	\$95.39	\$224,309.33	\$1 07.84	Monthly
19 Chief O perating O fficer	\$208,165.25	\$1 00.08	\$239,390.04	\$115.09	\$270,61 4.82	\$1 30.1 0	Monthly
20 Clerk of the Board	\$97,598.59	\$46.92	\$112,231.74	\$53.96	\$1 26,864.89	\$60.99	Monthly
21 Community Engagement Specialist	\$61,491.14	\$29.56	\$70,713.50	\$34.00	\$79,935.86	\$38.43	Monthly
22 Contracts Administrator I	\$63,546.15	\$30.55	\$73,076.84	\$35.13	\$82,607.52	\$39.72	Monthly
23 Contracts Administrator II	\$74,530.67	\$35.83	\$85,71 4.00	\$41.21	\$96,897.32	\$46.59	Monthly
24 Contracts and Purchasing Assistant	\$51,567.57	\$24.79	\$59,308.92	\$28.51	\$67,050.26	\$32.24	Hourly
25 Database Administrator	\$86,563.38	\$41.62	\$99,545.41	\$47.86	\$112,527.45	\$52.24	Monthly
26 Department Manager	\$137,635.68	\$66.17	\$1 58,281.03	\$76.10	\$178,926.38	\$86.02	Monthly
27 Deputy Clerk of the Board	\$78,041.60	\$37.52	\$89,806.08	\$43.18	\$1 70,720.36	\$48.83	Monthly
28 Deputy Director (Division)	\$1 58,51 2.27	\$37.32 \$76.21	\$182,290.42	\$87.64	\$206,068.56	\$99.07	Monthly
29 Deputy Executive Director	\$1 98,068.68	\$95.23	\$227,788.10	\$1 09.51	\$257,507.53	\$123.80	Monthly
30 Deputy Legal Counsel I	\$1 00,262.18	\$48.20	\$115,307.18	\$55.44	\$130,352.19	\$62.67	Monthly
31 Deputy Legal Counsel II	\$1 20,31 4.1 8	\$57.84	\$138,368.18	\$66.52	\$156,422.19	\$75.20	Monthly
32 Division Director	\$172,531.61	\$82.95	\$1 98,420.47	\$95.39	\$224,309.33	\$107.84	Monthly
33 Executive Assistant	\$76,044.80	\$36.56	\$89,481.60	\$43.02	\$102,918.40	\$49.48	Monthly
34 GIS Analyst	\$74,780.16	\$35.95	\$85,997.18	\$41.34	\$97,21 4.21	\$46.74	Monthly
35 Grants Administrator	\$90,195.04	\$43.36	\$1 03,71 3.58	\$49.86	\$117,232.13	\$56.36	Monthly
36 Graphics Designer	\$60,134.18	\$28.91	\$69,154.67	\$33.25	\$78,175.15	\$37.58	Monthly
37 Human Resources Analyst	\$69,600.02	\$33.46	\$80,033.69		\$90.467.35	\$43.49	Monthly
	\$59,674.57	\$33.46 \$28.69		\$38.48 \$32.99	\$77,574.28		Hourly
38 Human Resources Assistant	\$137,635.68		\$68,624.42		\$178,926.38		
39 Internal Auditor		\$66.17	\$1 58,281.03	\$76.10		\$86.02	Monthly
40 Lead Accountant	\$98,383.51	\$47.30 \$42.24	\$113,144.86	\$54.40 \$7.0 04	\$1 27,906.21 \$117 224 12	\$61.49 ¢54.24	Monthly
41 Lead Budget & Grants Analyst	\$90,187.33	\$43.36 \$27.20	\$103,706.73	\$49.86 \$20.55	\$117,226.13	\$56.36	Monthly
42 Lead Graphics Designer	\$71,536.61 \$1.00.205.77	\$34.39 \$52.50	\$82,260.92 \$1.25.500.41	\$39.55	\$92,985.24 \$1,41,075,49	\$44.70	Monthly
43 Lead IT Projects Manager	\$1 09,205.74	\$52.50	\$1 25,590.61	\$60.38	\$1 41,975.48	\$68.26	Monthly
44 Lead 0 perations Technician	\$71,598.86	\$34.42	\$82,341.34	\$39.59	\$93,083.83	\$44.75	Monthly
45 Lead Programmer Analyst	\$1 00,323.59	\$48.23	\$115,368.43	\$55.47	\$130,413.26	\$62.70	Monthly
46 Legislative Aide	\$51,601.11	\$24.81	\$59,329.32	\$28.52	\$67,057.54	\$32.24	Hourly
47 Legislative Analyst I	\$59,255.10	\$28.49	\$68,142.10	\$32.76	\$77,029.10	\$37.03	Monthly

SCAG Salary Schedule

	Ranges						
Classification	Minimum	Minimum	Midpoint	Midpoint	Maximum	Maximum	T' D
		Hourly		Hourly		Hourly	Time Base
51 Management Analyst	\$76,040.24	\$36.56	\$87,450.08	\$42.04	\$98,859.92	\$47.53	Monthly
52 Office Assistant	\$44,483.71	\$21.39	\$51,162.91	\$24.60	\$57,842.10	\$27.81	Hourly
53 Office Services Specialist	\$44,483.71	\$21.39	\$51,162.91	\$24.60	\$57,842.10	\$27.81	Hourly
54 0 perations Supervisor	\$84,471.30	\$40.61	\$94,255.62	\$45.32	\$104,039.94	\$50.02	Monthly
55 O perations Technician	\$44,483.71	\$21.39	\$51,162.91	\$24.60	\$57,842.10	\$27.81	Hourly
56 Operations Technician II	\$53,407.01	\$25.68	\$61,414.08	\$29.53	\$69,421.15	\$33.38	Hourly
57 O perations Technician III	\$59,674.57	\$28.69	\$68,624.42	\$32.99	\$77,574.28	\$37.30	Hourly
58 Planning Technician	\$60,758.88	\$29.21	\$69,879.39	\$33.60	\$78,999.90	\$37.98	Hourly
59 Program Manager I	\$102,074.92	\$49.07	\$117,378.14	\$56.43	\$1 32,681.37	\$63.79	Monthly
60 Program Manager II	\$109,205.74	\$52.50	\$1 25,590.61	\$60.38	\$1 41,975.48	\$68.26	Monthly
61 Programmer Analyst	\$74,581.86	\$35.86	\$85,772.84	\$41.24	\$96,963.83	\$46.62	Monthly
62 Public Affairs Specialist I	\$61,491.14	\$29.56	\$70,713.50	\$34.00	\$79,935.86	\$38.43	Monthly
63 Public Affairs Specialist II	\$73,673.60	\$35.42	\$84,724.64	\$40.73	\$95,775.68	\$46.05	Monthly
64 Public Affairs Specialist III	\$85,224.57	\$40.97	\$97,999.04	\$47.11	\$110,773.52	\$53.26	Monthly
65 Public Affairs Specialist IV	\$96,643.98	\$46.46	\$111,141.89	\$53.43	\$1 25,639.80	\$60.40	Monthly
66 Receptionist	\$44,483.71	\$21.39	\$51,162.91	\$24.60	\$57,842.10	\$27.81	Hourly
67 Records Analyst	\$76,040.24	\$36.56	\$87,450.08	\$42.04	\$98,859.92	\$47.53	Monthly
68 Regional Affairs O fficer I	\$61,491.14	\$29.56	\$70,713.50	\$34.00	\$79,935.86	\$38.43	Monthly
69 Regional Affairs O fficer II	\$73,673.60	\$35.42	\$84,724.64	\$40.73	\$95,775.68	\$46.05	Monthly
70 Regional Affairs O fficer III	\$85,224.57	\$40.97	\$97,999.04	\$47.11	\$110,773.52	\$53.26	Monthly
71 Regional Affairs Officer IV	\$96,643.98	\$46.46	\$111,141.89	\$53.43	\$1 25,639.80	\$60.40	Monthly
72 Regional Planner Specialist	\$95,398.12	\$45.86	\$109,699.82	\$52.74	\$1 24,001.53	\$59.62	Monthly
73 Senior Accountant	\$77,911.38	\$37.46	\$89,596.88	\$43.08	\$1 01,282.39	\$48.69	Monthly
74 Senior Administrative Assistant	\$59,674.57	\$28.69	\$68,624.42	\$32.99	\$77,574.28	\$37.30	Hourly
75 Senior Analyst to the Ex Director	\$91,338.62	\$43.91	\$1 05,039.42	\$50.50	\$118,740.21	\$57.09	Monthly
76 Senior Budget & Grants Analyst	\$81,986.22	\$39.42	\$94,287.88	\$45.33	\$106,589.54	\$51.24	Monthly
77 Senior Contracts Administrator	\$81,986.22	\$39.42	\$94,287.88	\$45.33	\$106,589.54	\$51.24	Monthly
78 Senior Economist	\$93,368.37	\$44.89	\$107,376.30	\$51.62	\$1 21,384.22	\$58.36	Monthly
79 Senior Graphic Designer	\$67,805.34	\$32.60	\$77,973.67	\$37.49	\$88,142.00	\$42.38	Monthly
80 Senior Human Resources Analyst	\$84,787.79	\$40.76	\$97,516.10	\$46.88	\$110,244.41	\$53.00	Monthly
81 Senior Management Analyst	\$83,646.80	\$40.21	\$96,197.63	\$46.25	\$1 08,748.45	\$52.28	Monthly
82 Senior O perations Technician	\$65,649.99	\$31.56	\$75,489.52	\$36.29	\$85,329.05	\$41.02	Monthly
83 Senior Programmer Analyst	\$90,886.60	\$43.70	\$1 04,51 0.95	\$50.25	\$118,135.29	\$56.80	Monthly
84 Senior Regional Planner	\$83,037.14	\$39.92	\$95,493.82	\$45.91	\$1 07,950.50	\$51.90	Monthly
85 Senior Regional Planner Specialist	\$1 02,074.92	\$49.07	\$117,378.14	\$56.43	\$1 32,681.37	\$63.79	Monthly
86 Transportation Modeler I	\$63,830.21	\$30.69	\$73,404.74	\$35.29	\$82,979.27	\$39.89	Monthly
87 Transportation Modeler II	\$75,474.55	\$36.29	\$86,798.40	\$41.73	\$98,122.25	\$47.17	Monthly
88 Transportation Modeler III	\$89,068.51	\$42.82	\$1 02,435.47	\$49.25	\$115,802.42	\$55.67	Monthly
89 Transportation Modeler IV	\$1 02,074.92	\$49.07	\$117,378.14	\$56.43	\$132,681.37	\$63.79	Monthly
90 Transportation Modeling Prog Mgr	\$1 09,205.74	\$52.50	\$1 25,590.61	\$60.38	\$1 41,975.48	\$68.26	Monthly
91 W eb/G raphic Designer	\$66,149.74	\$31.80	\$76,070.97	\$36.57	\$85,992.19	\$41.34	Monthly

The Southern California Association of Governments (SCAG) is the nation's largest metropolitan planning organization and council of governments. To better serve the 19 million residents and 191 cities it represents, SCAG has an office in each of its six member counties: Imperial, Los Angeles, Orange, Riverside, San Bernardino and Ventura. For more information about SCAG call (213) 236-1800 or visit us at scag.ca.gov.



INNOVATING FOR A BETTER TOMORROW

900 Wilshire Blvd., Ste. 1700 Los Angeles, CA 90017 Phone: (213) 236-1800

REGIONAL OFFICES

IMPERIAL COUNTY

1503 North Imperial Ave., Ste. 104 El Centro, CA 92243 Phone: [760] 353-7800

ORANGE COUNTY

OCTA Building 600 South Main St., Ste. 1233 Orange, CA 92868 Phone: (714) 542-3687

RIVERSIDE COUNTY

3403 10th St., Ste. 805 Riverside, CA 92501 Phone: (951) 784-1513

SAN BERNARDINO COUNTY

Santa Fe Depot

1170 West 3rd St., Ste. 140 San Bernardino, CA 92418 Phone: (909) 806-3556

VENTURA COUNTY

950 County Square Dr., Ste. 10 Ventura, CA 93003 Phone: (805) 642-2800

A please recycle 2730 January 30, 2019 4:21 PM



Southern California Association of Governments 900 Wilshire Blvd., Suite 1700, Los Angeles, CA 90017

San Bernardino County

District 7

Imperial County

MINUTES OF THE MEETING EXECUTIVE/ADMINISTRATION COMMITTEE (EAC) THURSDAY, FEBRUARY 7, 2019

THE FOLLOWING MINUTES ARE A SUMMARY OF ACTIONS TAKEN BY THE EXECUTIVE/ADMINISTRATION COMMITTEE (EAC).

The Executive/Administration Committee (EAC) of the Southern California Association of Governments (SCAG) held its regular meeting at 900 Wilshire Boulevard, Suite 1700, Los Angeles, CA 90017. A quorum was present.

Members Present

Ontario	SBCTA
Big Bear Lake	District 11
Murrieta	District 5
Duarte	District 35
	Big Bear Lake

Sup. Curt Hagman, Chair, TC

Hon. Cheryl Viegas-Walker, Vice Chair, TC El Centro District 1 Yorba Linda TCA

Hon. Peggy Huang, Chair, CEHD Hon. James Mulvihill, Vice Chair, CEHD San Bernardino

Sup. Linda Parks, Chair, EEC **Ventura County**

Sup. Luis Plancarte, Vice Chair, EEC

Hon. Clint Lorimore, Chair, LCMC Eastvale District 4 Hon. Margaret Clark, Vice Chair, LCMC District 32 Rosemead Rolling Hills Estates District 40

Hon. Judy Mitchell, President's Appt.

Member Not Present

Mr. Randall Lewis, Ex-officio Lewis Group of Companies Business Representative

Hon. Frank Navarro, President's Appt. Colton District 6 Hon. Fred Minagar, President's Appt. Laguna Nigel District 12 Hon. Carmen Ramirez, President's Appt. Oxnard District 45

VACANT Tribal Government Planning Board

Staff Present

Darin Chidsey, Interim Executive Director
Frank J. Lizarraga, Jr., General Counsel
Joann Africa, Chief Counsel
Kome Ajise, Director of Planning
Julie Loats, Chief Information Officer
Art Yoon, Director of Policy and Public Affairs
Tess Rey-Chaput, Office of Regional Council Support
Vicki Hahn, Office of Regional Council Support

CALL TO ORDER AND PLEDGE OF ALLEGIANCE

The Honorable Alan D. Wapner called the meeting to order at 9:00 a.m. The Honorable Cheryl Viegas-Walker was called upon to lead the Pledge of Allegiance. All were asked to remain standing following the Pledge of Allegiance to pay respect to the families of those members, and their family members that passed recently through a moment of silence as follows: Honorable Greg Pettis, Honorable Bill Alexander, Honorable Ron Roberts, and the mother of Honorable L. Dennis Michael.

PUBLIC COMMENT PERIOD

There was no public comment speaker.

REVIEW AND PRIORITIZE AGENDA ITEMS

There was no prioritization of agenda items.

ACTION / DISCUSSION ITEM

1. Imperial County Walk Ride Learn – Move Resolution No. 19-608-1 and Resolution No. 19-608-2 to Regional Council for Adoption.

President Wapner introduced the item and introduced Kome Ajise, Director of Planning to provide background information.

Mr. Ajise reported that the request is that the Regional Council adopt Resolution No. 19-608-1, approving the filing of a California Environmental Quality Act (CEQA) Notice of Exemption for the Imperial County Walk Ride Learn Safe Routes to School Program, subject to a 30-day public inspection period; and adopt Resolution No. 19-608-2, accepting the California Active Transportation Program Grant in the amount of \$224,000. Mr. Ajise noted that this amount is a correction to what was included in resolutions in the agenda packet. Upon approval by the Regional Council, SCAG will accept and manage the ATP funds to provide an educationally-focused program targeting students and parents.

A MOTION was made (Hagman) to move Resolution Nos. 19-608-1 and 19-608-2 as corrected to the Regional Council for adoption; and to authorize the Interim Executive Director, or his designee, to accept and manage

\$224,000 in California Active Transportation (ATP) funds upon approval from Regional Council. Motion was SECONDED (Mulvihill) and passed by the following votes:

AYE/S: Wapner, Jahn, Lane, Finlay, Hagman, Viegas-Walker, Huang, Mulvihill, Parks, Plancarte,

Lorimore, Clark, Mitchell (13).

NOE/S: None (0).

ABSTAIN: None (0).

CONSENT CALENDAR

Approval Items

2. Minutes of the Special Meeting – January 16, 2019

3. Future Communities Pilot Program

Receive and File

4. ARB SB 150 Report on SB 375 Implementation Progress

5. February State and Federal Legislative Monthly Update

6. Contracts Greater than \$5K but less than \$200K

A MOTION was made (Jahn) to approve the Consent Calendar items 2-3, and Receive and File items 4-6. Motion was SECONDED (Viegas-Walker) and passed by the following votes:

AYE/S: Wapner, Jahn, Lane, Finlay, Hagman, Viegas-Walker, Huang, Mulvihill, Parks, Plancarte,

Lorimore, Clark, Mitchell (13).

NOE/S: None (0).

ABSTAIN: None (0).

CFO MONTHLY REPORT

Basil Panas, Chief Financial Officer reported that SCAG has received the final audit reports from Caltrans for the Incurred Cost Audit, and Indirect Cost Allocation Plan0. SCAG is presently waiting for corrective action plans to be issued by Caltrans upon SCAG which is expected to be similar to the recommendations included in the final audit reports. SCAG staff is reviewing and preparing to make process changes based on these recommendations. Mr. Panas also reported that as of February 6, 2019, all but one city, and all six counties have paid their SCAG membership dues.

PRESIDENT'S REPORT

President Wapner announced the President's Report will be given at Regional Council.

EXECUTIVE DIRECTOR'S REPORT

President Wapner announced the Executive Director's Report will be given at Regional Council.

FUTURE AGENDA ITEM/S

None

ANNOUNCEMENT/S

President Wapner reiterated the plans for today's meetings as follows: Following the EAC Meeting, there will be a Joint Meeting of the Policy Committees from 9:30am-10:30am in the Regional Council Conference Room. The purpose will be to provide an overview of Connect SoCal, the 2020 Regional Transportation Plan/Sustainable Communities Strategy, and specifically consider the question "Who are we planning for?" This will be followed by meetings by each of the Policy Committees from 10:30am to 12:00pm, with the Regional Council meeting to commence at 12:15pm.

ADJOURNMENT

There being no further business, Chair Wapner adjourned the meeting at 9:15am.

[MINUTES ARE UNOFFICAL UNTIL APPROVED BY THE EAC]

			2018					2019										
MEMBERS	СІТУ	Representing	Jan (SpM)	Feb	Mar	Apr	May	Jun	Jun (Retreat)	Jul (SpM)	Aug (SpM)	Sept	Oct	Nov	Dec (SpM)	JAN (SpM)	FEB	Total Mtgs Attended To Date
Alan D. Wapner (CHAIR)	Ontario	SBCTA	1	1	1	1		1	1	1	1	1	1	1	1	1	1	14
Bill Jahn (1st VICE CHAIR)	Big Bear Lake	District 11	1	1	1	1		1	1	1	1	1	1	1	0	1	1	13
Randon Lane (2nd VICE CHAIR)	Murrieta	District 5	0	1	1	1		1	1	1	1	1	1	1	1	1	1	13
Margaret E. Finlay (IMM. PAST CHAIR)	Duarte	District 35	1	1	1	1		1	1	1	1	1	1	1	1	1	1	14
Peggy Huang (CEHD Chair)	Yorba Linda	TCA						1	1	1	1	1	1	1	1	1	1	10
James Mulvihill, CEHD Vice Chair)	San Bernardino	District 7											1	1	1	1	1	3
Linda Parks (EEC Chair)		Ventura County	1	1	1	1		1	1	1	1	0	1	1	1	0	1	12
Luis Plancarte (EEC Vice Chair)		Imperial County						1	1	1	0	1	0	1	1	1	1	8
Curt Hagman (TC Chair)		San Bernardino County	1	1	1	1		1	1	0	1	1	1	1	0	1	1	12
Cheryl Viegas-Walker (TC Vice Chair)	El Centro	District 1	1	1	1	1		1	1	1	1	0	1	1	0	1	1	12
Clint Lorimore (LCMC Chair)	Eastvale	District 4	1	1	1	1		1	1	1	1	1	0	1	0	1	1	12
Margaret Clark	Rosemead	District 32															1	1
Frank Navarro (Pres. Appointment)	Colton	District 6						1	1	1	1	0	1	1	1	1	0	8
Fred Minagar (Pres. Appointment)	Laguna Niguel	District 12														1	0	0
Judy Mitchell (Pres. Appointment)	Rolling Hills Estates	District 40						1	1	0	1	1	0	1	1	1	1	8
Carmen Ramirez (Pres. Appointment)	Oxnard	District 45	1	1	1	1		1	1	1	1	1	1	1	1	0	0	12
Randall Lewis (Ex-Officio Member)		Business Representative	1	1	1	1		1	1	1	1	1	1	1	1	1	0	13

Executive/Administration Committee (EAC) Attendance Report



Southern California Association of Governments 900 Wilshire Boulevard, Suite 1700, Los Angeles, California 90017

March 7, 2019

To: Executive/Administration Committee (EAC)

Regional Council (RC)

EXECUTIVE DIRECTOR'S APPROVAL

INTERIM

From: Basil Panas, Chief Financial Officer, Contracts, 213-236-1817,

panas@scag.ca.gov

Subject: Contract amendment that exceeds \$75,000: Contract No. 12-

019-C1, Monthly Managed Information Technology (IT)

Services

RECOMMENDED ACTION:

Approve Amendment No. 11 to Contract No. 12-019-C1, with Allied Digital Systems, LLC, (ADSL) in an amount not to exceed \$150,000 increasing contract value from \$3,218,284 to \$3,368,284 to provide monthly managed services for SCAG Modeling Infrastructure hosted on Amazon Web Services (AWS).

STRATEGIC PLAN:

This item supports the following Strategic Plan Goal 3: Be the foremost data information hub for the region.

EXECUTIVE SUMMARY:

The purpose of this amendment is to add Tier-3 Managed Services for Amazon Web Services (AWS) Infrastructure to be billed monthly (recurring billing) by ADSL at 20% of monthly AWS cloud services used. Tier-3 Managed Services provides 24-hour monitoring, notification, and resolution of issues that may impact modeling. This fee will be calculated at the end of every month from actual AWS invoice that will depend on SCAG's usage of cloud computing in that month.

This amendment exceeds \$75,000 and when combined with a previous amendment also exceeds 30% of the contract's original value. Therefore, in accordance with the SCAG Procurement Manual (dated 12/01/16) Section 8.3, it requires the Regional Council's approval.

BACKGROUND:

Staff recommends executing the following contract amendment greater than \$75,000

Amended Contract

<u>Consultant/Contract #</u> <u>Contract Amendment Purpose</u>
Allied Digital Systems, LLC,
Add monthly managed se

Add monthly managed services for Amazon Web Services Infrastructure.

\$3,368,284

(12-019-C1)





FISCAL IMPACT:

Funding of \$97,200 is available in the FY 2018-19 budget in project number 070-4851.01 (Cloud Infrastructure), and the remaining amount of \$52,800 is expected to be available in the FY 2019-20 budget.

ATTACHMENT(S):

- 1. Consultant Contract 12-019-C1 (Amend 11 COI)
- 2. Contract 12-019-C1 Amendment 11

RFP No./Contract No.

SECTION I: <u>INSTRUCTI</u>	<u>ONS</u>
Form along with the proposa	seeking contracts <u>must</u> complete and submit a SCAG Conflict of Interest al. This requirement also applies to any proposed subconsultant(s). Failure ent may cause your proposal to be declared non-responsive.
Interest Policy, the list of So three documents can be view	the questions contained in this form, please review SCAG's Conflict of CAG employees, and the list of SCAG's Regional Council members. All wed online at www.scag.ca.gov . The SCAG Conflict of Interest Policy is ess with SCAG," whereas the SCAG staff and Regional Council members out SCAG."
Any questions regard to Justine Block, SCAG Dep	ing the information required to be disclosed in this form should be directed uty Legal Counsel.
Name of Firm:	
Name of Preparer:	
Project Title:	
Date Submitted:	
SECTION II: QUESTION	
SCAG or members or	e (12) months, has your firm provided a source of income to employees of f the SCAG Regional Council, or have any employees or Regional Council vestment (including real property) in your firm?
☐ YES ☐ NO	
	ne names of those SCAG employees and/or SCAG Regional Council are of the financial interest:
Name	Nature of Financial Interest

☐ YES	□NO		
If "yes," ple	ase list name, position	, and dates of service:	
	Name	Position	Dates of Service
	o an employee of SCA	or officers of your firm related G or member of the SCAG Re	
☐ YES	□ NO		
If "yes," plea	ase list name and the na	ature of the relationship:	
	Name	R	elationship
		member of the SCAG Region trustee, employee, or any pos	al Council hold a position at
		nember of the SCAG Region	al Council hold a position at
firm as a dir	ector, officer, partner, NO	nember of the SCAG Region	al Council hold a position at
firm as a dir	ector, officer, partner, NO	member of the SCAG Region trustee, employee, or any pos	al Council hold a position at

☐ YES ☐ NO		on/offered and dellan value.
If "yes," please list name, date gift or o	_	
Name	Date	Dollar Value
Validation Statement must be completed pal, or Officer authorized to legally com	and signed by at lea	st one General Partner, Owner,
Validation Statement must be completed pal, or Officer authorized to legally com	and signed by at lea mit the proposer.	
Validation Statement must be completed pal, or Officer authorized to legally com Distinct full name)	and signed by at lea mit the proposer. ECLARATION , h	ereby declare that I am the (pos
Validation Statement must be completed pal, or Officer authorized to legally com DI inted full name)	and signed by at lea mit the proposer. ECLARATION	ereby declare that I am the (po
Validation Statement must be completed pal, or Officer authorized to legally completed to the pall of	and signed by at lea mit the proposer. ECLARATION , h of (firm name) lidation Statement of	ereby declare that I am the (pos on behalf of this entity. I hereby is correct and curre
Validation Statement must be completed pal, or Officer authorized to legally completed to be palled to be pal	and signed by at lea mit the proposer. ECLARATION , h of (firm name) lidation Statement of dated deceptive, or fraud	ereby declare that I am the (pos on behalf of this entity. I hereby is correct and curre
DI inted full name) am duly authorized to execute this Validation Statement must be completed pal, or Officer authorized to legally completed part of the part of the second part of the	and signed by at lea mit the proposer. ECLARATION , h of (firm name) lidation Statement of dated deceptive, or fraud	ereby declare that I am the (pos on behalf of this entity. I hereby is correct and curre
DI inted full name) am duly authorized to execute this Valids SCAG Conflict of Interest Form itted. I acknowledge that any false,	and signed by at lea mit the proposer. ECLARATION , h of (firm name) lidation Statement of dated deceptive, or fraud	ereby declare that I am the (pos on behalf of this entity. I hereby is correct and curre

CONTRACT 12-019-C1 AMENDMENT 11

Consultant: Allied Digital Services, LLC (ADSL)

Background & Scope of Work:

On March 22, 2012, SCAG awarded an Information Technology (IT) outsource contract to ADSL, as part of SCAG's IT outsourcing strategy, which leverages skilled outside consultants to provide on-demand, managed Information Technology services.

The purpose of this amendment is to add Tier-3 Managed Services for AWS Infrastructure to be billed monthly (recurring billing) by ADSL at 20% of the monthly AWS Infrastructure fee (that SCAG pays to Amazon directly.) This fee will be calculated at the end of every month from actual AWS invoice that will depend on SCAG's usage of cloud computing in that month. Staff estimates that these services by ADSL shall not exceed \$150,000 annually, and for this reason, is being amended to add additional funds for these services.

This amendment increases the contract value from \$3,218,284 to \$3,368,284.

Project's Benefits & Key Deliverables:

The project's benefits and key deliverables include, but are not limited to:

- Innovative IT operational systems and support and of SCAG's mission-critical activities, including cloud migration, support of modeling for RTP/SCS, Regional Data Platform, and GIS, among others;
- Standardized processes and monitoring systems that increase system uptime, reliability, and performance;
- Daily customer support of SCAG staff operations, including 24x7 help desk and off-hours response;
- Real-time monitoring and management of SCAG's information security, including firewall and endpoint protection, as well as SCAG's cloud infrastructure; and
- Continuity of current critical SCAG IT initiatives.

Strategic Plan:

This item supports SCAG's Strategic Plan Goal 4: Provide innovative information and value-added services to enhance member agencies' planning and operations and promote regional collaboration.

Amendment Amount:

Amendment 11	\$150,000
Amendment 10	\$509,500
Amendment 9 (administrative – no change to contract's value)	\$0
Amendment 8	\$397,912
Amendment 7 (administrative - no change to contract's value)	\$0
Amendment 6	\$397,912
Amendment 5 (administrative - no change to contract's value)	\$0
Amendment 4 (administrative - no change to contract's value)	\$0
Amendment 3 (administrative - no change to contract's value)	\$0
Amendment 2 (administrative - no change to contract's value)	\$0
Amendment 1 (administrative - no change to contract's value)	\$0
Original contract value	\$1,912,960
Total contract value is not to exceed	\$3,368,284

This amendment exceeds \$75,000 and when combined with a previous amendment also exceeds 30% of the contract's original value. Therefore, in accordance with the SCAG Procurement Manual (dated 12/01/16) Section 8.3, it requires the Regional

Council's approval.

Contract Period: March 22, 2012 through June 30, 2020

Project Number: 070-4851.01 \$3,368,284

Funding source: Federal Transit Administration (FTA) 5303 and Transportation

Development Act (TDA)

Funding of \$97,200 is available in the FY 2018-19 budget in project number 070-4851.01 (Cloud Infrastructure), and the remaining amount of \$52,800 is

expected to be available in the FY 2019-20 budget.

Basis for the Amendment: This amendment adds Tier-3 Managed Services for SCAG's AWS Cloud Infrastructure. This cloud infrastructure approach supports SCAG's missioncritical activities, including support for the Connect Socal vision by allowing SCAG's modeling team to run data models efficiently and with scalability to support large modeling runs. The addition of Tier-3 Managed Services will standardized process and real time monitoring systems that increase system uptime, reliability and performance for SCAG's AWS Cloud Infrastructure.

Conflict Of Interest (COI) Form - Attachment For March 7, 2019 Regional Council Approval

Approve Amendment No. 11 to Contract No. 12-019-C1, with Allied Digital Systems, LLC, in an amount not to exceed \$150,000 increasing contract value from \$3,218,284 to \$3,368,284 to add Tier-3 Managed Services for AWS Infrastructure.

The consultant team for this contract includes:

	Did the consultant disclose a conflict in the Conflict of
Consultant Name	Interest Form they submitted with its original proposal
	(Yes or No)?
ADSL (prime consultant)	No - form attached



Southern California Association of Governments 900 Wilshire Boulevard, Suite 1700, Los Angeles, California 90017

March 7, 2019

To: Regional Council (RC) INTERIM

EXECUTIVE DIRECTOR'S APPROVAL

From: Basil Panas, Chief Financial Officer, Contracts, 213-236-1817,

panas@scag.ca.gov

Subject: Contracts \$200,000 or Greater: Contract 19-020-C01, Greater

El Monte/Baldwin Park Bike Friendly Business Districts

RECOMMENDED ACTION:

Approve Contract No. 19-020-C01 in an amount not to exceed \$358,953 with Community Partners for Active San Gabriel Valley (Active SFV) to assist the San Gabriel Valley Council of Governments (SGVCOG), the cities of Baldwin Park, El Monte, and South El Monte and SCAG with developing Bike-Friendly Business District (BFBD) programs in the three (3) cities.

STRATEGIC PLAN:

This item supports the following Strategic Plan Goal 1: Produce innovative solutions that improve the quality of life for Southern Californians. 4: Provide innovative information and value-added services to enhance member agencies' planning and operations and promote regional collaboration.

EXECUTIVE SUMMARY:

The consultant will provide technical assistance to plan and develop local BFBD programs in three (3) cities in the San Gabriel Valley. This project will also implement two (2) Go Human demonstration projects in the cities of Baldwin Park, El Monte, and South El Monte to promote active transportation, engage stakeholders and local businesses, and increase the number of persons walking and biking to local businesses in each of the three (3) communities.

BACKGROUND:

Staff recommends executing the following contract \$200,000 or greater:

Consultant/Contract #	Contract Purpose	Contract
		<u>Amount</u>
Active SGV	The consultant shall implement BFBD programs	\$358,953
(19-020-C01)	in three (3) cities in the San Gabriel Valley and	
	implement two (2) Go Human demonstration	
	projects.	

FISCAL IMPACT:

Grant funds in the amount of \$358,953 are available in the FY 2018-19 budget in project 225-3564U2.10 (\$141,204) and 225-3564J2.11 (\$217,749).

ATTACHMENT(S):

1. Consultant Contract 19-020-C01





2. Contract 19-020-C01 COI

CONSULTANT CONTRACT 19-020-C01

Recommended Consultant:

Community Partners for Active San Gabriel Valley (Active SGV)

Background & Scope of Work:

For this project, the Consultant shall work with SCAG, the cities of Baldwin Park, El Monte, and South El Monte (Cities), and the San Gabriel Valley (SGV) Council of Governments to implement Bicycle-Friendly Business Districts (BFBDs) programs that make bicycling and walking safer in these cities. The development of these programs will foster new relationships with businesses and stakeholders, and will help prioritize and implement existing complete streets or bicycle master plans, and reduce vehicle-miles traveled (VMT). The Scope of Work includes tasks for stakeholder engagement, business outreach, bicycle and pedestrian counts, Go Human demonstration projects, program implementation, and performance reporting. This project helps support multijurisdictional and regional transportation planning through establishing encouragement programs in the Cities.

Project's Benefits & Key Deliverables:

The project's benefits and key deliverables include, but are not limited to:

- Developing a BFBD program in the Cities that can be easily replicated and adopted by other SGV communities, and potentially other SCAG member cities and counties;
- Delivering a Go Human demonstration project in the Cities; and
- Increasing the number of persons biking and walking to local businesses by 15% based on each city's baseline data.

Strategic Plan:

This item supports SCAG's Strategic Plan Goals 1: Produce innovative solutions that improve the quality of life for Southern Californians; and Goal 4: Provide innovative information and value-added services to enhance member agencies' planning and operations and promote regional collaboration.

Contract Amount: Total not to exceed \$358,953

Active SGV (prime consultant) \$334,027 Alta Planning (sub-consultant) \$24,926

Contract Period: Notice to Proceed through October 31, 2020

Project Number(s): 225-3564U2.10 \$141,204

225-3564J2.11 \$217,749

Funding source(s): Mobile Source Reduction Committee (MSRC) and Federal Highway

Administration (FHWA) Active Transportation Program (ATP).

\$358,953

Request for Proposal (RFP):

SCAG staff notified 3,198 firms of the release of RFP 19-020 via SCAG's Solicitation Management System website. A total of 46 firms downloaded the RFP. SCAG received the following four (4) proposals in response to the solicitation:

Kimley-Horn & Associates (1 subconsultant)	\$359,027
Steer Davies & Gleave, Inc. (3 subconsultants)	\$364,648
IBI Group (1 subconsultant)	\$549,705

Selection Process:

The Proposal Review Committee (PRC) evaluated each proposal in accordance with the criteria set forth in the RFP, and conducted the selection process in a manner consistent with all applicable federal and state contracting regulations. After evaluating the proposals, the PRC interviewed the two (2) highest ranked offerors.

The PRC consisted of the following individuals:

Active SGV (1 subconsultant)

Hannah Brunelle, Assistant Regional Planner, SCAG
Lindsey Hansen, Community Engagement Specialist, SCAG
Marisa Creter, Executive Director, San Gabriel Valley Council of Governments
Meredith Elguira, Senior Project Manager, City of El Monte
Okan Demirci, City of South El Monte

Basis for Selection:

The PRC recommended Active SGV for the contract award because the consultant:

- Demonstrated the best understanding of the project, specifically the approach to outreach strategies and experience implementing similar projects in the region;
- Proposed creative best practices to engage the cities and local stakeholders;
- Demonstrated the strongest understanding of local challenges and provided clear and effective strategies to overcome these challenges; and
- Proposed the lowest price.

Conflict Of Interest (COI) Form - Attachment For March 7, 2019 Regional Council Approval

Approve Contract No. 19-020-C01 in an amount not to exceed \$358,953 with Community Partners for Active San Gabriel Valley (Active SFV) to assist the San Gabriel Valley Council of Governments (SGVCOG), the cities of Baldwin Park, El Monte, and South El Monte and SCAG with developing Bike-Friendly Business District (BFBD) programs in the three (3) cities.

The consultant team for this contract includes:

Consultant Name	Did the consultant disclose a conflict in the Conflict of Interest Form they submitted with its original proposal (Yes or No)?
Active SGV (prime consultant)	No - form attached
Alta Planning (subconsultant)	No - form attached

RFP No. 19-020

SECTION I: INSTRUCTIONS

All persons or firms seeking contracts <u>must</u> complete and submit a SCAG Conflict of Interest Form along with the proposal. This requirement also applies to any proposed subconsultant(s). Failure to comply with this requirement may cause your proposal to be declared non-responsive.

In order to answer the questions contained in this form, please review SCAG's Conflict of Interest Policy, the list of SCAG employees, and the list of SCAG's Regional Council members. All three documents can be viewed online at www.scag.ca.gov. The SCAG Conflict of Interest Policy is located under "OPPORTUNITIES", then "Doing Business with SCAG" and scroll down under the "CONTRACTS" tab; whereas the SCAG staff may be found under "ABOUT" then "Employee Directory"; and Regional Council members can be found under "ABOUT", then scroll down to "ELECTED OFFICIALS" on the left side of the page and click on "See the list of SCAG representative and their Districts."

Any questions regarding the information required to be disclosed in this form should be directed to SCAG's Deputy Legal Counsel, especially if you answer "yes" to any question in this form, as doing so <u>MAY</u> also disqualify your firm from submitting an offer on this proposal

	reparer		Mami		inahashi					
Project Ti	tle: Gr	eater	El	Monte	/ Baldwm	Park	Bike	Friendle	Business	Districts
RFP Num	ber:	19-	020)		Date Su	bmitte	1: 12	312018	
SECTION I	I: <u>OUE</u> S	STION	<u>IS</u>							
SCAC	G or men	ibers o	f the	SCAG I		Council,	or have	any emp	loyees or Re	employees of egional Counc
	FC	× NO)							
	LS									
If "ye	s," pleas				hose SCA ancial inte		yees an	d/or SC/	AG Regional	Council
If "ye	es," please pers and t					erest:			AG Regional	Council
If "ye memb	es," please pers and t					erest:				Council

	Maria		
YES	⊠ NO		
If "yes," ple	ase list name, position,	and dates of service:	
	Name	Position	Dates of Service
	to an employee of SCAG	r officers of your firm related or member of the SCAG Reg	
YES	⊠ NO		
If "ves." ple	ase list name and the nati	ure of the relationship:	
J, P			
	Name	R	elationship
			-
a			
		ember of the SCAG Regiona rustee, employee, or any posi	
firm as a dir	rector, officer, partner, tr	rustee, employee, or any posi	
firm as a dir	rector, officer, partner, to	ture of the relationship:	
firm as a dir	NO ease list name and the na	ture of the relationship:	tion of management?

5.	or offered to	o give on behalf or ent employee of S	partners, or officers of another or through CAG or member of ommittee created by	another person, ca the SCAG Region	ampaign contribu al Council (includ	tions or gifts ding
	☐ YES	⊠ NO				
	If "yes," ple	ease list name, da	te gift or contribution	n was given/offere	d, and dollar valu	ie:
		Name	Ι	ate	Dollar Valu	1 e
SECT	ION III: <u>V</u>	ALIDATION ST	TATEMENT			
			completed and signe gally commit the pr		eneral Partner, O	wner,
			DECLARA	TION		
I am of this So I ackr	Chief Fina luly authoriz CAG Conflic nowledge tha	zed to execute thi et of Interest Form	of (firm name is Validation Staten of dated <u>\ \ \ \ \ \ \ \ \ \ \ \ \ \</u>	nent on behalf of the bound of the behalf of	his entity. I here rect and current a	eby state that as submitted.
	(2	_	11/16/	2018	
11		of Person Certifying f ginal signature requi			Date	E .
			NOTIC	E		

RFP No. 19-020

SECTION I: INSTRUCTIONS

Name of Firm: Alta Planning + Design

All persons or firms seeking contracts <u>must</u> complete and submit a SCAG Conflict of Interest Form along with the proposal. This requirement also applies to any proposed subconsultant(s). Failure to comply with this requirement may cause your proposal to be declared non-responsive.

In order to answer the questions contained in this form, please review SCAG's Conflict of Interest Policy, the list of SCAG employees, and the list of SCAG's Regional Council members. All three documents can be viewed online at www.scag.ca.gov. The SCAG Conflict of Interest Policy is located under "OPPORTUNITIES", then "Doing Business with SCAG" and scroll down under the "CONTRACTS" tab; whereas the SCAG staff may be found under "ABOUT" then "Employee Directory"; and Regional Council members can be found under "ABOUT", then scroll down to "ELECTED OFFICIALS" on the left side of the page and click on "See the list of SCAG representative and their Districts."

Any questions regarding the information required to be disclosed in this form should be directed to SCAG's Deputy Legal Counsel, especially if you answer "yes" to any question in this form, as doing so <u>MAY</u> also disqualify your firm from submitting an offer on this proposal

Name of Prepa	arer: Greg Maher		
Project Title:	Greater El Monte/Baldwin Pa	rk Bike Friendly E	Business Districts
RFP Number:	19-020	Date Submitted:	12/5/2018
SCAG or members I YES If "yes," p	e last twelve (12) months, has you members of the SCAG Regional Cheld any investment (including real NO please list the names of those SCA	Council, or have any all property) in your G employees and/o	y employees or Regional Council firm?
	and the nature of the financial inte		
Name		Nature of Fina	ancial Interest
		_	

YES	x NO		
If "yes," ple	ease list name, position	n, and dates of service:	
	Name	Position	Dates of Service
			_
			_
•	to an employee of SCA	s, or officers of your firm related AG or member of the SCAG Res	•
☐ YES	X NO		
If "yes," ple	ase list name and the n	nature of the relationship:	
	Name	R	elationship
Does an em	ployee of SCAG or a		l Council hold a position a
Does an em	ployee of SCAG or a	member of the SCAG Regiona	l Council hold a position a
Does an em firm as a dir	ployee of SCAG or a rector, officer, partner	member of the SCAG Regiona	l Council hold a position a

5.	Have you or any managers, partners or offered to give on behalf of anoth to any current employee of SCAG of contributions to a political committee	her or through another person or member of the SCAG Regi	a, campaign contributions or gifts ional Council (including
	☐ YES		
	If "yes," please list name, date gift	or contribution was given/off	ered, and dollar value:
	Name	Date	Dollar Value
SEC	FION III: VALIDATION STATEM	<u>MENT</u>	
	Validation Statement must be completed ipal, or Officer authorized to legally contact to legally contact and the statement must be completed in the statemen	•	General Partner, Owner,
		DECLARATION	
	inted full name) Greg Maher	, hereby o	leclare that I am the (position or
I am	duly authorized to execute this Valid	dation Statement on behalf o	
I ack	SCAG Conflict of Interest Form dated nowledge that any false, deceptive, t in rejection of my contract proposa	or fraudulent statements or	
	Agr.M.		11/28/2018
	Signature of Person Certifying for Propo (original signature required)	oser	Date

NOTICE



Southern California Association of Governments 900 Wilshire Boulevard, Suite 1700, Los Angeles, California 90017

March 7, 2019

INTERIM

EXECUTIVE DIRECTOR'S

APPROVAL

To: Executive/Administration Committee (EAC)

Regional Council (RC)

Basil Panas, Chief Financial Officer, Finance, 213-236-1817,

panas@scag.ca.gov

Subject: Contracts \$200,000 or Greater: 19-019-C01, Multimodal

Regional Corridor Plan for Arrow Highway

RECOMMENDED ACTION:

Approve Contract No. 19-019-C01 in an amount not to exceed \$267,820 with Alta Planning + Design to assist the San Gabriel Valley Council of Governments (SGVCOG), the Cities of San Dimas, Claremont, La Verne, Glendora, Pomona and SCAG with developing a regional corridor plan for Arrow Highway and implementing a *Go Human* demonstration project in the City of San Dimas.

STRATEGIC PLAN:

From:

This item supports the following Strategic Plan Goal 1: Produce innovative solutions that improve the quality of life for Southern Californians.

EXECUTIVE SUMMARY:

The consultant will provide technical assistance to develop a regional corridor plan for Arrow Highway, a corridor crossing five (5) cities in the San Gabriel Valley: San Dimas, Claremont, La Verne, Glendora, and Pomona. This project will also implement a Go Human demonstration project in the City of San Dimas to promote active transportation, engage stakeholders, demonstrate improvements in the Plan, and increase the number of persons walking and biking in local communities.

BACKGROUND:

Staff recommends executing the following contract \$200,000 or greater:

Consultant/Contract #	Contract Purpose	Contract Amount
Alta Planning + Design (19-019-C01)	The consultant shall develop a regional corridor plan for Arrow Highway, including five (5) cities in the San Gabriel Valley and implement one <i>Go Human</i> demonstration project in the City of San Dimas.	\$267,820

FISCAL IMPACT:

Grant funds in the amount of \$267,820 are available in the FY 2018-19 budget in Project Numbers 225.3564.10 (\$100,000) and 275.4823.01 (\$167,820).

ATTACHMENT(S):





- 1. Contract 19-019-C01 COI
- 2. Contract 19-019 Summary

RFP No. 19-019

SECTION I: INSTRUCTIONS

All persons or firms seeking contracts <u>must</u> complete and submit a SCAG Conflict of Interest Form along with the proposal. This requirement also applies to any proposed subconsultant(s). Failure to comply with this requirement may cause your proposal to be declared non-responsive.

In order to answer the questions contained in this form, please review SCAG's Conflict of Interest Policy, the list of SCAG employees, and the list of SCAG's Regional Council members. All three documents can be viewed online at www.scag.ca.gov. The SCAG Conflict of Interest Policy is located under "OPPORTUNITIES", then "Doing Business with SCAG" and scroll down under the "CONTRACTS" tab; whereas the SCAG staff may be found under "ABOUT" then "Employee Directory"; and Regional Council members can be found under "ABOUT", then scroll down to "ELECTED OFFICIALS" on the left side of the page and click on "See the list of SCAG representative and their Districts."

Any questions regarding the information required to be disclosed in this form should be directed to SCAG's Deputy Legal Counsel, especially if you answer "yes" to any question in this form, as doing so **MAY** also disqualify your firm from submitting an offer on this proposal

Nai	me of Firm:	Alta Planning + D	Design	
Nai	me of Prepa	rer: Greg Mahe	r	
Pro	ject Title:	Multimodal Region	al Corridor Plan for Arrow H	ighway
RF	P Number:	19-019	Date Submitted:	12/12/2018
SECT	ΓΙΟΝ ΙΙ: <u>Q</u>	<u>UESTIONS</u>		
1.	SCAG or 1	nembers of the SCA		ource of income to employees of y employees or Regional Council firm?
	☐ YES	X NO		
		lease list the names o	f those SCAG employees and/oinancial interest:	or SCAG Regional Council
	Name		Nature of Fina	ancial Interest
	-			

☐ YES X NO		
If "yes," please list name, posit	tion, and dates of service:	
Name	Position	Dates of Service
		_
	_	
Are you or any managers, partn	ers, or officers of your firm related	l by blood or marriage/dor
	CAG or member of the SCAG Re	
YES X NO		
If "yes," please list name and th	e nature of the relationship:	
% T		
Name	F	Relationship
Name		•
Name		Relationship
Name		<u> </u>
Does an employee of SCAG or		l Council hold a position
Does an employee of SCAG or	r a member of the SCAG Regiona	l Council hold a position
Does an employee of SCAG or firm as a director, officer, partr	r a member of the SCAG Regiona ner, trustee, employee, or any pos	l Council hold a position
Does an employee of SCAG or firm as a director, officer, partr	r a member of the SCAG Regiona ner, trustee, employee, or any pos he nature of the relationship:	l Council hold a position

5.	Have you or any managers, partr or offered to give on behalf of ar to any current employee of SCA contributions to a political comm	nother or through another person G or member of the SCAG Regi	, campaign contributions or gifts onal Council (including
	YES X NO		
	If "yes," please list name, date g	ift or contribution was given/off	ered, and dollar value:
	Name	Date	Dollar Value
		-	
SECT	TION III: VALIDATION STAT	EMENT	
	Validation Statement must be compal, or Officer authorized to legall		General Partner, Owner,
		DECLARATION	
title)	inted full name) Greg Maher Vice President	of (firm name) _Alta Plannii	leclare that I am the (position or ng + Design , and that
this S	duly authorized to execute this Va CAG Conflict of Interest Form da nowledge that any false, deceptive in rejection of my contract prope	ated <u>12/4/2018</u> is cove, or fraudulent statements or	orrect and current as submitted.
	Signature of Person Certifying for Pr		Date
	(original signature required)	•	

NOTICE

RFP No. 19-019

SECTION I: INSTRUCTIONS

Name of Firm:

All persons or firms seeking contracts <u>must</u> complete and submit a SCAG Conflict of Interest Form along with the proposal. This requirement also applies to any proposed subconsultant(s). Failure to comply with this requirement may cause your proposal to be declared non-responsive.

In order to answer the questions contained in this form, please review SCAG's Conflict of Interest Policy, the list of SCAG employees, and the list of SCAG's Regional Council members. All three documents can be viewed online at www.scag.ca.gov. The SCAG Conflict of Interest Policy is located under "OPPORTUNITIES", then "Doing Business with SCAG" and scroll down under the "CONTRACTS" tab; whereas the SCAG staff may be found under "ABOUT" then "Employee Directory"; and Regional Council members can be found under "ABOUT", then scroll down to "ELECTED OFFICIALS" on the left side of the page and click on "See the list of SCAG representative and their Districts."

Any questions regarding the information required to be disclosed in this form should be directed to SCAG's Deputy Legal Counsel, especially if you answer "yes" to any question in this form, as doing so <u>MAY</u> also disqualify your firm from submitting an offer on this proposal

Community Partners

R	FP Number: 19-019	Date Submitted: 12/12/2018
SEC	CTION II: QUESTIONS	
1.	SCAG or members of the SC	nonths, has your firm provided a source of income to employees of AG Regional Council, or have any employees or Regional Council (including real property) in your firm?
	If "yes," please list the name members and the nature of th	s of those SCAG employees and/or SCAG Regional Council are financial interest:
		Nature of Financial Interest

☐ YES	X NO		
If "yes," p	lease list name, position,	and dates of service:	
(1	Name	Position	Dates of Service
	to an employee of SCAC	or officers of your firm relate or member of the SCAG Re	
YES	X NO		
If "yes," pl	ease list name and the nat	ure of the relationship:	
	Name		Relationship
-			
firm as a d	irector, officer, partner, to	ember of the SCAG Region rustee, employee, or any pos	
firm as a d	irector, officer, partner, to	rustee, employee, or any pos	

5.	Have you or any managers, partners, or or offered to give on behalf of another or to any current employee of SCAG or me contributions to a political committee cre	through another personber of the SCAG Re	on, campaign contributions or gifts egional Council (including
	☐ YES		
	If "yes," please list name, date gift or con	ntribution was given/o	offered, and dollar value:
	Name	Date	Dollar Value
SECT	ION III: VALIDATION STATEMEN	Γ	
	alidation Statement must be completed areal, or Officer authorized to legally comm	•	ne General Partner, Owner,
	DEC	LARATION	
title) _	Paul Vandeventer President and CEO of (finally authorized to execute this Validation	m name) Commun	y declare that I am the (position or nity Partners, and that f of this entity. I hereby state that
	AG Conflict of Interest Form datedowledge that any false, deceptive, or from the confidence of		correct and current as submitted.
	n rejection of my contract proposal.	adductiff statements	on this valuation statement win
P	mex		11/30/2018
1	Signature of Person Certifying for Proposer (original signature required)		Date

NOTICE

RFP No. 19-019

SECTION I: INSTRUCTIONS

All persons or firms seeking contracts <u>must</u> complete and submit a SCAG Conflict of Interest Form along with the proposal. This requirement also applies to any proposed subconsultant(s). Failure to comply with this requirement may cause your proposal to be declared non-responsive.

In order to answer the questions contained in this form, please review SCAG's Conflict of Interest Policy, the list of SCAG employees, and the list of SCAG's Regional Council members. All three documents can be viewed online at www.scag.ca.gov. The SCAG Conflict of Interest Policy is located under "OPPORTUNITIES", then "Doing Business with SCAG" and scroll down under the "CONTRACTS" tab; whereas the SCAG staff may be found under "ABOUT" then "Employee Directory"; and Regional Council members can be found under "ABOUT", then scroll down to "ELECTED OFFICIALS" on the left side of the page and click on "See the list of SCAG representative and their Districts."

Any questions regarding the information required to be disclosed in this form should be directed to SCAG's Deputy Legal Counsel, especially if you answer "yes" to any question in this form, as doing so **MAY** also disqualify your firm from submitting an offer on this proposal

Name of Firm:	The Arroyo Group		
Name of Prepa	rer: Philip Burns		
Project Title:	Multimodal Regional Corridor Plan f	or Arrow Highway	
RFP Number:	19-019	Date Submitted:	12/04/2018
SCAG or n members h VES If "yes," pl	last twelve (12) months, has you	Council, or have an all property) in your Gemployees and/orest:	

☐ YES ☑ NO	
If "yes," please list name, position	, and dates of service:
Name	Position Dates of Service
your proposal? YES NO	G or member of the SCAG Regional Council that is consi
If "yes," please list name and the n	ature of the relationship:
If "yes," please list name and the n Name	nture of the relationship: Relationship
•	- -
•	Relationship
Name	Relationship
Name Does an employee of SCAG or a	Relationship
Name Does an employee of SCAG or a	Relationship member of the SCAG Regional Council hold a position a
Name Does an employee of SCAG or a firm as a director, officer, partner,	Relationship member of the SCAG Regional Council hold a position a trustee, employee, or any position of management?



5.	Have you or any managers, partners, or officers of your firm ever given (directly or indirectly or offered to give on behalf of another or through another person, campaign contributions or get o any current employee of SCAG or member of the SCAG Regional Council (including contributions to a political committee created by or on behalf of a member/candidate)?			
	☐ YES ☑ NO			
	f "yes," please list name, date gift or contribution was given/offered, and dollar value:			
	Name	Date	Dollar Value	
	ION III: VALIDATION STAT		Companyal Doubte on Orymon	
	Validation Statement must be compoal, or Officer authorized to legally		General Partner, Owner,	
		DECLARATION		
	nted full name) Philip Burns		leclare that I am the (position or	
/ _	Principal	of (firm name) The Arroyo Grou		
	luly authorized to execute this Va			
	CAG Conflict of Interest Form da nowledge that any false, deceptive		orrect and current as submitted.	
	in rejection of my contract propo		tins vandation statement win	
	$\mathcal{O}(10)$			
	'Vhlor	12/04/2018		
	Signature of Person Certifying for Pro		Date	
	(original signature required)	οροσοι	Date	
	,			

NOTICE

۷ttachment: Contract 19-019 Summary (Contracts \$200,000 or Greater: 19-019-C01, Multimodal regiona

CONSULTANT CONTRACT 19-019-C01

Recommended **Consultant:**

Alta Planning + Design

Background & Scope of Work: SCAG awarded the San Gabriel Valley Council of Governments (SGVCOG) a Sustainable Communities Program (SCP) grant to implement a Regional Corridor Plan (Plan) in the San Gabriel Valley. Consistent with the grant's requirements, the consultant shall evaluate Arrow Highway to assess active transportation opportunities to develop as a multimodal corridor in the San Gabriel Valley. As part of the stakeholder outreach for the Plan, the project shall also implement a Go Human demonstration project in the City of San Dimas. This project helps to support multi-jurisdictional and regional transportation planning through multimodal corridor-level analysis. This project supports vehicle-miles traveled (VMT) reduction goals, safety goals, and first/last mile plans. The Scope of Work includes tasks for stakeholder engagement, bicycle and pedestrian counts, one Go Human demonstration project, facility design, and funding and implementation strategy.

Project's Benefits & Key Deliverables: The project's benefits and key deliverables include, but are not limited to:

- Assessing active transportation opportunities to evaluate Arrow Highway to develop as a multimodal corridor in the San Gabriel Valley;
- Delivering a Go Human demonstration project in the City of San Dimas; and
- Improving access to active transportation, improving air quality and increasing safety for all roadway users through providing a safe active transportation corridor in the San Gabriel Valley.

Strategic Plan:

This item supports SCAG's Strategic Plan Goal 1: Produce innovative solutions that improve the quality of life for Southern Californians.

\$267,820 **Contract Amount:** Total not to exceed

> \$211.825 Alta Planning + Design (prime consultant) Active SGV (sub-consultant) \$25,511 Arroyo Group (sub-consultant) \$30,484

Contract Period: Notice to Proceed through March 31, 2020

Project Number(s): 225.3564.10 \$100,000

> 275.4823.01 \$167,820

Funding source(s): Mobile Source Reduction Committee (MSRC); FY18 SB1 Sustainable Communities Formula Grant; and Transportation Development Act (TDA).

Request for Proposal

(RFP):

SCAG staff notified 2,728 firms of the release of RFP 19-019 via SCAG's Solicitation Management System website. A total of 51 firms downloaded the RFP. SCAG received the following five (5) proposals in response to the solicitation:

Alta Planning + Design (2 subconsultants)

\$267,819

Tierra West (1 Subconsultant)	\$253 <i>,</i> 064
KOA Corporation (2 Subconsultants)	\$254,282
IBI Group (3 Subconsultants)	\$364,594
Steer Davies & Gleave, Inc. (3 Subconsultant)	\$425,517

Selection Process:

The Proposal Review Committee (PRC) evaluated each proposal in accordance with the criteria set forth in the RFP, and conducted the selection process in a manner consistent with all applicable federal and state contracting regulations. After evaluating the proposals, the PRC interview the three (3) highest ranked offerors.

The PRC consisted of the following individuals: Hannah Brunelle, Assistant Regional Planner, SCAG Marisa Creter, Executive Director, SGVCOG Ann Garcia, Administrative Analyst, City of San Dimas

Nancy Lo, Transportation Associate, Los Angeles Metropolitan Transportation Authority

Basis for Selection:

The PRC recommended Alta Planning + Design for the contract award because the consultant:

- Demonstrated the best understanding and technical approach;
- Has direct experience with similar projects in the plan area;
- Has experience similar implementing Go Human projects;
- Provided the best overall value for the number of labor hours proposed.

Although other firms proposed a lower prices, the PRC did not recommend these firms for contract award because these firms:

- Did not clearly demonstrate a sufficient level of effort to complete all the Tasks;
- Proposed approaches to Go Human events that were not as effective or creative as the selected consultant;
- Did not demonstrate as much experience implementing regional corridor plans or similar relevant projects.

Conflict Of Interest (COI) Form - Attachment For March 7 2019 Regional Council Approval

Approve Contract No. 19-019-C01 in an amount not to exceed \$267,820 with Alta Planning + Design to assist the San Gabriel Valley Council of Governments (SGVCOG), the Cities of San Dimas, Claremont, La Verne, Glendora, Pomona and SCAG with developing a regional corridor plan for Arrow Highway and implementing a Go Human demonstration project in the City of San Dimas.

The consultant team for this contract includes:

Consultant Name	Did the consultant disclose a conflict in the Conflict of Interest Form they submitted with its original proposal (Yes or No)?		
Alta Planning + Design (prime consultant)	Yes - form attached		
Active SGV (subconsultant)	Yes - form attached		
Arroyo Group (subconsultant)	Yes - form attached		



Southern California Association of Governments 900 Wilshire Boulevard, Suite 1700, Los Angeles, California 90017

March 7, 2019

INTERIM

EXECUTIVE DIRECTOR'S

APPROVAL

To: Executive/Administration Committee (EAC)

Regional Council (RC)

Art Yoon, Director of Policy and Public Affairs, Legislation,

(213) 236-1840, ArtYoon@scag.ca.gov

Subject: AB 185 (Grayson, Cervantes) – California Transportation

Commission: Joint Meetings

RECOMMENDED ACTION:

Support

From:

STRATEGIC PLAN:

This item supports the following Strategic Plan Goal 2: Advance Southern California's policy interests and planning priorities through regional, statewide, and national engagement and advocacy.

EXECUTIVE SUMMARY:

As of 2018, the California Transportation Commission (CTC) and the California Air Resources Board (ARB) hold joint meetings at least twice annually to coordinate the implementation of transportation policies. AB 185 would require the California Department of Housing and Community Development (HCD) to participate in those joint meetings. At its meeting on February 19, 2019, the Legislative/Communications & Membership Committee (LCMC) recommended a support position on AB 185.

BACKGROUND:

In 2017, former Governor Brown signed AB 179 (Cervantes) into law requiring the CTC and ARB meet at least twice annually to coordinate implementation of transportation policies, including interagency efforts like implementation of the California Sustainable Freight Action Plan, development of the California Transportation Plan, and the setting of greenhouse gas emission reduction targets for automobile and light truck sectors in 2020 and 2035, respectively.

During the inaugural meeting, in June 2018, it became evident from Commissioners, Board Members, and the public that key state agencies and policy areas were missing from the discussion. Stakeholders commented that the joint meetings could address issues related to land use, transportation, and access to housing. In particular, discussion could address how the lack of housing supply and rising housing costs have a significant impact on housing development growth patterns and the demands placed on transportation systems.

AB 185

Introduced by Assemblymembers Timothy Grayson (D-Concord) and Sabrina Cervantes (D-Corona) on January 10, 2019, AB 185 would require that the HCD participate in joint meetings with the CTC and CARB.



AB 185 was referred to the Assembly Committee on Transportation on February 4, 2019. A committee hearing date has not yet been scheduled.

Support Opposition

- California Transportation Commission - None

Prior Committee Action

Staff presented AB 185 to the LCMC at its February 19, 2019 meeting, after which the LCMC voted to forward a support recommendation to the Regional Council. Support for AB 185 is consistent with Regional Council-adopted policy and legislative priorities to advocate for efforts that promote the consistency within state law of the sometimes competing demands contained within SB 375 and state mandated regional housing programs.

Given the interrelated nature of land use patterns and transportation systems, facility siting and permitting, and other policy areas that require input from the Department of Housing and Community Development, there is a clear connection between housing and transportation. Staff recommends support for AB 185 to provide a more comprehensive, balanced, and informed discussion on the issues of land use, transportation, and air quality at these Joint Meetings.

FISCAL IMPACT:

None

ATTACHMENT(S):

1. AB 185 CTC Support Letter

Attachment: AB 185 CTC Support Letter (AB 185 (Grayson, Cervantes) – California Transportation Commission: Joint Meetings)

FRAN INMAN, Chair
JAMES EARP, Vice Chair
BOB ALVARADO
YVONNE B. BURKE
LUCETTA DUNN
JAMES C. GHIELMETTI
CARL GUARDINO
CHRISTINE KEHOE
JOSEPH TAVAGLIONE
PAUL VAN KONYNENBURG

SENATOR JIM BEALL, Ex Officio ASSEMBLY MEMBER JIM FRAZIER, Ex Officio

SUSAN BRANSEN, Executive Director



CALIFORNIA TRANSPORTATION COMMISSION

1120 N STREET, MS-52 SACRAMENTO, CA 95814 P. O. BOX 942873 SACRAMENTO, CA 94273-0001 (916) 654-4245 FAX (916) 653-2134 http://www.catc.ca.gov

January 30, 2019

The Honorable Timothy Grayson Member of the Assembly State Capitol, Room 4164 Sacramento, CA 95814

Re: Support for Assembly Bill 185

Dear Assembly Member Grayson:

As part of its statutory charge, the California Transportation Commission (Commission) advises the Administration and the Legislature on state transportation policies and makes recommendations for legislation to improve the transportation system.

The Commission adopted a position to support Assembly Bill (AB) 185 at its meeting on January 30, 2019. This bill requires the Department of Housing and Community Development (DHCD) to participate in joint meetings held by the Commission and the California Air Resources Board (CARB) to coordinate their implementation of transportation policies. These joint meetings are required under Chapter 737 of 2017 (AB 179, Cervantes).

At the inaugural joint meeting between the Commission and CARB held in June 2018, it was evident from Commissioner, Board Member, and public comment that key state agencies and policy areas were missing from the discussion. Given the connection between transportation and housing, DHCD's participation in these joint meetings is critical for transportation policy discussions on issues such as land use decisions, growth patterns, and facility siting and permitting. For this reason, the Commission, in its 2018 Annual Report to the Legislature, recommended legislation to include DHCD in the joint meetings.

Assembly Member Grayson

RE: Support for Assembly Bill 185

January 30, 2019

Page 2

In its 2018 Annual Report, the Commission also recommended including the California Energy Commission (CEC) in the joint meetings, given CEC's role in promoting advanced transportation technologies to achieve state environmental goals. For example, CEC currently is leading an effort to complete a statewide network of electric vehicle charging stations along key interregional highway corridors. Because CEC administers this and other transportation-related programs, the Commission respectfully requests that you consider amending AB 185 to require CEC to participate in the joint meetings as well.

The Commission commends your leadership on further coordinating the implementation of transportation policy across key state agencies. Commissioners and staff are available to provide information that may assist you in moving this legislation forward. If we can be of assistance, please contact the Commission's Executive Director, Ms. Susan Bransen, at 916-654-4245.

Sincerely,

FRAN INMAN

Chair

c: Commissioners, California Transportation Commission
Susan Bransen, California Transportation Commission, Executive Director
The Honorable Jim Beall, Senate Transportation Committee, Chair
The Honorable Shannon Grove, Senate Transportation Committee, Vice Chair
The Honorable Jim Frazier, Assembly Transportation Committee, Chair
The Honorable Vince Fong, Assembly Transportation Committee, Vice Chair
The Honorable Sabrina Cervantes, Assembly Member
Brian Annis, California State Transportation Agency, Secretary



Southern California Association of Governments 900 Wilshire Boulevard, Suite 1700, Los Angeles, California 90017

March 7, 2019

To: Executive/Administration Committee (EAC)

Regional Council (RC)

INTERIM
EXECUTIVE DIRECTOR'S
APPROVAL

From: Art Yoon, Director of Policy and Public Affairs, Legislation,

(213) 236-1840, ArtYoon@scag.ca.gov

Subject: SB 168 (Wieckowski) – Climate change: Chief Officer of Climate

Adaptation and Resilience

RECOMMENDED ACTION:

Support and Amend

STRATEGIC PLAN:

This item supports the following Strategic Plan Goal 2: Advance Southern California's policy interests and planning priorities through regional, statewide, and national engagement and advocacy.

EXECUTIVE SUMMARY:

In 2015, the Integrated Climate Adaptation and Resilience Program (ICARP) was established at the Office of Planning and Research (OPR). Senate Bill (SB) 168 would establish the Chief Officer of Climate Adaptation and Resilience to be appointed by the Governor and serve as the statewide lead for planning and coordination of climate adaptation policy and implementation. This bill would also designate the Chief Officer as the chair of the advisory council and expand the eligible range of disciplines for members of the advisory council. At its meeting on February 19, 2019, the Legislative/Communications & Membership Committee (LCMC) recommended a support and amend position on SB 168.

BACKGROUND:

In 2015, Senator Wieckowski authored SB 246, which was signed into law and directed OPR to form the ICARP. The program is designed to develop a coordinated response to the impacts of climate change across state, local, and regional levels. One main component is the State Climate Adaptation Clearinghouse, which serves as a centralized source of information and resources to assist decision-makers at the state, tribal, regional, and local levels when planning for and implementing climate adaptation and resiliency efforts across California.

Additionally, SB 246 established an advisory council of the ICARP comprised of members from a range of disciplines, in order to provide scientific and technical support, and from regional and local governments and entities. The advisory council supports OPR's goals to facilitate coordination among state, regional, and local agency efforts to adapt to the impacts of climate change by developing tools and guidance, coordinating state agency support for local and regional efforts, and informing state-led programs to better reflect the efforts and challenges faced by local and regional entities pursuing adaptation, preparedness and resilience. As a result of SB 246, the work being done at OPR contributes to the state's climate adaptation efforts by building a permanent structure



for state, local, and regional stakeholder participation and growing the resources for adaptation and resiliency action.

SB 168

Introduced by Senator Bob Wieckowski (D- Fremont) on January 28, 2019, SB 168 would establish the Chief Officer of Climate Adaptation and Resilience at OPR and make the Chief Officer the chair of the advisory council. Additionally, this bill expands the eligible range of disciplines for members of the advisory council (noted in italics).

- (b) Members of the advisory council shall have expertise in the intersection of climate change *or climate science* and areas that include, but need not be limited to, any of the following:
- (1) Public health.
- (2) Environmental quality.
- (3) Environmental justice.
- (4) Agriculture.
- (5) Transportation and housing.
- (6) Energy.
- (7) Natural resources and water.
- (8) Planning.
- (9) Recycling and waste management.
- (10) Local or regional government.
- (11) Tribal issues.
- (12) Emergency services and public safety.
- (13) Procurement.
- (14) Innovative finance and life-cycle asset management.

SB 168 was referred to the Senate committees on Environmental Quality and Natural Resources and Water on February 6, 2019. It is currently scheduled to be heard in the Senate Committee on Environmental Quality on March 20, 2019.

Support Opposition
- None - None

Prior Committee Action

Staff presented SB 168 to the LCMC at its meeting on March 20, 2019, after which the LCMC voted to forward a support recommendation to the Regional Council. Support for SB 168 is consistent with Regional Council-adopted policy and legislative priorities to support programs that provide the resources necessary for communities to prepare for the consequences of a changing climate and resulting natural disasters. In addition, the current composition of the advisory council includes a local or regional government representative. Staff recommended that SB 168 be amended to separate regional from local governments and that the category specify that a Metropolitan Planning Organization (MPO) should represent the regional level.

FISCAL IMPACT:

None





ATTACHMENT(S):

None



Southern California Association of Governments 900 Wilshire Boulevard, Suite 1700, Los Angeles, California 90017

March 7, 2019

INTERIM

EXECUTIVE DIRECTOR'S

APPROVAL

To: Executive/Administration Committee (EAC)

Community

Economic & Human Development Committee (CEHD)

Energy & Environment Committee (EEC)

Transportation Committee (TC)

Regional Council (RC)

From: Kome Ajise, Director of Planning, Sustainability, 213-236-1835,

Ajise@scag.ca.gov

Subject: SCAG Sustainable Communities Program

RECOMMENDED ACTION FOR CEHD:

Recommend that the Regional Council approve the 2018 Sustainable Communities Program (SCP) Award Recommendations and authorize staff to initiate the projects.

RECOMMENDED ACTION FOR RC:

Approve 2018 Sustainable Communities Program (SCP) Award Recommendations and authorize staff to initiate the projects.

RECOMMENDED ACTION FOR EAC, EEC AND TC:

Receive and File.

STRATEGIC PLAN:

This item supports the following Strategic Plan Goal 1: Produce innovative solutions that improve the quality of life for Southern Californians. 4: Provide innovative information and value-added services to enhance member agencies' planning and operations and promote regional collaboration.

EXECUTIVE SUMMARY:

On September 6, 2018, the Regional Council approved the guidelines and scoring criteria for the 2018 Sustainable Communities Program (SCP). The SCP is a multi-year program designed to support and implement the policies and initiatives of the 2016 Regional Transportation Plan and Sustainable Communities Strategy (RTP/SCS) and continues the themes of the previous round of funded projects.

Upon Regional Council approval, staff released the SCP Call for Proposals and received a total of sixty-one (61) project proposals valued at approximately \$12 million dollars across all project categories and types by the December 14, 2018 deadline. An additional 19 projects requesting approximately \$15.5 million were submitted through the State Active Transportation Program (ATP), and these were considered as part of the SCP as well.

Staff has completed a ranking of proposals, and has identified forty-one (41) top ranked projects



for funding totaling approximately \$9 million dollars (see attached Active Transportation SCP and ATP project lists and Integrated Land-Use/Green Region project list). The funding recommendations align with the geographic equity targets established in the Regional Active Transportation Program guidelines and provide resources to all eligible applications submitted in the Integrated Land-Use and Green Region categories. Staff is seeking RC approval of award recommendations and authorization to begin contacting project sponsors in order to develop a program schedule and initiate projects.

BACKGROUND:

Consolidated Call for Proposals

A consolidated SCP Call for Applications framework with associated guidelines and scoring criteria was developed by SCAG staff to help support innovative approaches for addressing and solving regional issues. The revised program identified specific project types that provide practical, relevant strategies for meeting SB 375 greenhouse gas (GHG) reduction targets and queue jurisdictions for future funding opportunities. This approach allows SCAG to maximize benefits from available resources within the restrictive conditions associated with funding sources. The SCP now defines nine (9) specific project types within three (3) project categories - Active Transportation, Integrated Land Use, and Green Region Initiative - that are eligible for funding or technical assistance. Any project that did not fit within one of these 9 specific project types was considered ineligible.

Rather than providing direct grants to jurisdictions, the SCP serves as a broad resource program and provides direct technical assistance to complete projects. Resources will be provided for:

- Active Transportation (AT) planning and non-infrastructure projects or programs that promote safety and encourage increased walking and biking.
- Integrated Land Use (ILU) projects will continue to focus on sustainable land use and transportation planning by providing support for agencies to establish vehicles miles traveled (VMT) baselines and thresholds for compliance with SB 743; strategies for parking pricing, reduction, and management; and planning for livable corridors and transit-oriented developments.
- Green Region Initiative (GRI) projects will provide local jurisdictions with assistance to develop heat island reduction strategies through urban greening and cool streets, and electric vehicle charging infrastructure planning.

Following the Regional Council's approval, on September 6, 2018, of the 2018 SCP guidelines and scoring criteria staff released a call for applications. By the deadline of December 14th, 2018, SCAG received a total of sixty-one (61) project proposals valued at approximately \$12M in funding across all project categories and types. An additional 19 projects requesting approximately \$15.5 million were submitted through the State Active Transportation Program, and these were considered through the SCP as well.

Evaluation Process



The evaluation process was documented in the program guidelines as follows: For AT projects, six (6) evaluation teams - one (1) per county - were established to review, score and rank applications submitted to the SCP. Each team was comprised of staff from the county transportation commissions and SCAG. Projects were ranked against other projects within their respective county, except as noted below. If a county transportation commission submitted a proposal for any of the project types, the application was reviewed and scored by SCAG staff only. Final award recommendations are based on application score and regional funding equity targets. In determining the final project list, SCAG considered both those applications submitted as part of the SCP and those submitted through the State Active Transportation Program (ATP) that were not funded at the State level.

For ILU/GRI projects five (5) evaluation teams, one (1) for each project type category, were established to review, score and rank applications submitted to the SCP. Each team was comprised of staff from partner agencies, stakeholder groups, and SCAG. Projects were ranked against other projects within their respective categories. Final award recommendations are based on application score and regional geographic equity.

Award Recommendations

Staff has completed a ranking of proposals, and is recommending forty-one (41) top ranked projects for funding totaling approximately \$9 million dollars. These highest-ranking proposals reflect stated SCP program goals, including but not limited to:

- Providing needed planning resources to local jurisdictions for sustainability planning efforts;
- Developing local plans that support the implementation of the 2016 Regional Transportation Plan/Sustainable Communities Strategy (RTP/SCS);
- Increasing the region's competitiveness for federal and state funds, including but not limited to the California Active Transportation Program and Greenhouse Gas Reduction Funds;
- Promoting regional implementation of the goals, objectives and strategies of the 2016 RTP/SCS;
- Encouraging integrated concepts and producing plans that strategically identify resources for project implementation; and
- Promoting reliable and efficient mobility for people, goods, and services, while meeting the State's GHG emission reduction goals.

Funding by Project Category		
Active Transportation	\$6,894,000	
Green Region Initiatives	\$1,300,000	
Integrated Land Use	\$950,000	
Total	\$9,144,000	





The funding recommendations align with the geographic equity targets established in the Regional Active Transportation Program guidelines and provide resources to all eligible applications submitted in the Integrated Land-Use and Green Region categories.

The attached SCP tables list the forty-one (41) projects recommended to be funded through the SCP and the total funding amount available within each project category. The majority of the projects will be administered by SCAG through the SCP. The individual project budgets will be determined through the scoping and procurement process; awards will not exceed \$250,000 for individual plans and \$500,000 for programs. As noted in Attachment A, four projects recommended to receive ATP funding will be administered by the applicant; the applicant will pursue funding allocation directly from the California Transportation Commission. All other SCP projects supported by ATP funding will be managed by SCAG. SCAG will receive and administer a single ATP grant included in the Regional ATP to support this work. Attachment B includes the full list of SCP projects to be funded by ATP as they will be reflected in the Regional ATP, which will be considered for adoption by the Transportation Committee and Regional Council in April. Attachment C lists the GRI and ILU projects awarded through the SCP.

Next Steps

Pending RC approval, staff will contact all top-ranking project applicants to discuss details of their award, define scopes of work, and develop RFPs. A project initiation schedule and expectations regarding period of performance will be determined by mid-June 2019, and will be based on project complexity, funding source, and SCAG staff capacity. Where applicable, staff will submit recommended projects to the funding partner, CTC, for approval; pursue allocation and finalize funding agreements.

FISCAL IMPACT:

Staff's work budget for the current fiscal year is included in FY 2018-19 OWP 065.00137.12 and OWP 275-4823.03. Additional funding is also anticipated to be available in FY 2019-20, pending approval of the FY 2019-20 OWP.

ATTACHMENT(S):

- 1. ATTACHMENT A: SCAG AT SCP project list
- 2. ATTACHMENT B: SCAG ATP funded project list
- 3. ATTACHMENT C: GRI-ILU-SCP Projects

SCP Project List

Applicant	County	Project Title	Project Type	Recomme nded Funding Source
Imperial County Transportation Commission	Imperial	Imperial County Regional Active Transportation Plan	Community-Wide/Area Plan	SB1
City of Calexico	Imperial	Redwood Avenue Promenade	Quick-Build	ATP
City of Long Beach	Los Angeles	South Street Complete Street	Quick-Build	ATP
City of Azusa	Los Angeles	City of Azusa: Pedestrian Master Plan	Community-Wide/Area Plan	SB1
City of Pasadena DOT	Los Angeles	Pedestrian Master Plan	Community-Wide/Area Plan	SB1
City of El Monte- Quick-Build	Los Angeles	Gateway to Downtown El Monte Complete Streets Demonstration	Quick-Build	ATP
Los Angeles County Department of Public Works* County of Los Angeles Department of Public Works	Los Angeles Los Angeles	East LA Active Transportation Education and Encouragement Program Walnut Park North-South Corridor Study	Non-Infrastructure Regional Corridors	ATP SB1
City of Avalon	Los Angeles	City of Avalon Master Active Transportation Plan	Plan	SB1
City of El Monte	Los Angeles	El Monte Vision Zero Action Plan	Safety Strategic Plan	SB1
City of Palmdale	Los Angeles	Avenue Q from Sierra Highway to 20th Street East Complete Streets Project	Regional Corridors	SB1
City of Glendale Department of Public Works Engineering Division	Los Angeles	Brand Boulevard Complete Streets Demonstration Project	Quick-Build	ATP
City of Pasadena Department of Transportation	Los Angeles	Pasadena Allen Avenue Pedestrian Safety Enhancement	Quick-Build	ATP
City of Buena Park	Orange	City of Buena Park Comprehensive Active Transportation Plan	Community-Wide/Area Plan	SB1
Orange County Transportation Authority*	Orange	Safe Travels Education Program (STEP) Campaign	Non-Infrastructure	ATP
Riverside County Department of Public Health (Injury Prevention				
Services)*	Riverside	Riverside County SRTS Program, Desert Hot Springs	Non-Infrastructure	ATP
City of Cathedral City	Riverside	Cathedral City Active Transportation Plan (ATP)	Community-Wide/Area Plan	SB1
San Bernardino Association of Governments*	San Bernardino	San Bernardino County SRTS Program	Non-Infrastructure	ATP
Omnitrans	San Bernardino	Omnitrans Safety Strategic Plan	Safety Strategic Plan	SB1
City of Ojai	Ventura	Ojai Maricopa Highway Transformation Demonstration	Quick-Build	ATP

^{*}Project was submitted through the ATP and will be administered by the sponsoring agency.

ATP Funded Project List

Applicant	County	Project Title	Total Project Cost	Funded Amount	Project Type	Recomi nded Fundir Sourc
		East LA Active Transportation Education and				
Los Angeles County Department of Public Works*	Los Angeles	Encouragement Program	\$747	\$500	Non-Infrastructure	ATP
Orange County Transportation Authority*	Orange	Safe Travels Education Program (STEP) Campaign	\$500	\$500	Non-Infrastructure	ATP
Riverside County Department of Public Health (Injury						(
Prevention Services)*	Riverside	Riverside County SRTS Program, Desert Hot Springs	\$610	\$500	Non-Infrastructure	ATP
San Bernardino Association of Governments*	San Bernardino	San Bernardino County SRTS Program	\$1,053	\$500	Non-Infrastructure	ATP
Southern California Association of Governments (SCAG)**	Various	SCAG 2019 Local Demonstration Initiative	\$2,599	\$2,599	Non-Infrastructure	АТР

*Project was submitted through the ATP and will be administered by the sponsoring agency.

^{**} Project includes six SCAG quick-build projects. Total cost includes SCAG 5% administrative fee and Go Human campaign support.

SCP Project List

Project	Jurisdiction	County
EV Readiness Plans		
Fast Charging Network Strategies		
	Anaheim	Orange
	Culver City	Los Angeles
	Long Beach	Los Angeles
	Los Angeles	Los Angeles
Initial PEV Readiness Planning		
	Artesia	Los Angeles
	Baldwin Park	Los Angeles
	Pico Rivera	Los Angeles
	Redlands	San Bernardino
San Gabriel Valley Region Cities		
	San Dimas (& 7 Cities)	Los Angeles
	Glendora	Los Angeles
	Rosemead	Los Angeles
Livable Corridor Plans		
	Fullerton	Orange
	Yucaipa	San Bernardino
Parking Management Plans		
	Beaumont	Riverside
	San Fernando	Los Angeles
SB743 Implementation Studies		
	SBCTA	San Bernardino
	Los Angeles	Los Angeles
	Temecula	Riverside
Urban Heat Island Reduction Studies		
	Long Beach	Los Angeles
	Pasadena (x2)	Los Angeles



Southern California Association of Governments 900 Wilshire Boulevard, Suite 1700, Los Angeles, California 90017

March 7, 2019

To: Executive/Administration Committee (EAC)

Regional Council (RC)

Art Yoon, Director of Policy and Public Affairs, Legislation,

(213) 236-1840, ArtYoon@scag.ca.gov

Subject: March State and Federal Legislative Monthly Update

INTERIM
EXECUTIVE DIRECTOR'S
APPROVAL

RECOMMENDED ACTION:

Receive and File

STRATEGIC PLAN:

This item supports the following Strategic Plan Goal 2: Advance Southern California's policy interests and planning priorities through regional, statewide, and national engagement and advocacy.

STATE

From:

GOVERNOR NEWSOM DELIVERS FIRST STATE OF THE STATE ADDRESS

On Tuesday, February 12, 2019, Governor Newsom delivered his first State of the State Address before a joint session of the California Legislature. While the Governor spoke about various issues, the following have a nexus to SCAG and its core principles and priorities:

High-Speed Rail

The Governor's comments over the future of California's High-Speed Rail project garnered the most media attention. Governor Newsom stated that the project, as currently planned, was too expensive. Specifically, the Governor stated that he didn't see "a path to get from Sacramento to San Diego, let alone from San Francisco to L.A. [Los Angeles]." However, the Governor expressed that he was not abandoning the project all together; he would focus on completing the project that would link the cities of Merced and Bakersfield in the Central Valley.

Furthermore, the Governor made remarks on increasing transparency measures for the project and announcing Lenny Mendonca as the next chair of the High-Speed Rail Authority. Mendonca currently serves as the Governor's Economic Development Director.

Homelessness

Governor Newsom announced that he would be appointing a new Commission on Homelessness & Supportive Housing, led by Sacramento Mayor Darrell Steinberg. The Governor also reiterated his commitment to spend \$600 million on homelessness care.

Housing



Regarding the state's housing crisis, Governor Newsom signaled his intention to meet with the 47 jurisdictions whose housing plans are out of compliance with state law. This meeting took place on Tuesday, February 19, 2019, at Long Beach City College. News reports indicate that only 20 of the 47 communities were in attendance, but the Governor stated that a second meeting was planned to include more cities.

The Governor also expressed support for an expedited review process under the California Environmental Quality Act (CEQA) to accelerate housing production.

SCAG'S 2019 LEGISLATIVE SUMMIT IN SACRAMENTO

SCAG recently completed its 2019 Legislative Summit in Sacramento, which took place February 12-13, 2019. A delegation composed of a dozen Regional Council members met with 25 state legislators and staff persons from 12 other legislative offices on Wednesday. Some of the meetings held were with the following legislators:

- Assembly Member David Chiu, Chairman of the Assembly Committee on Housing and Community Development
- Assembly Member Eduardo Garcia, Chairman of the Assembly Committee on Water, Parks, and Wildlife
- Assembly Member Jim Frazier, Chairman of the Assembly Committee on Transportation
- Senator Holly Mitchell, Chairwoman of the Senate Committee on Budget and Fiscal Review
- Senator Jim Beall, Chairman of the Senate Committee on Transportation

The SCAG delegation also heard from Senator Scott Wiener, Chairman of the Senate Committee on Housing, and Assembly Members Laura Friedman and Sharon Quirk-Silva during a dinner conversation on February 12, 2019.

Lastly, the delegation heard remarks from Keely Bosler, Director of the California Department of Finance, as well as Assembly Member Sydney Kamlager-Dove during a working breakfast on February 13, before heading to the Capitol for a full day of meetings.

FEDERAL

FISCAL YEAR (FY) 2019 OMNIBUS PACKAGE SIGNED BY THE PRESIDENT

On Friday, February 15, 2019, President Trump signed H.J. Res. 31, the "Consolidated Appropriations Act, 2019," which funded a number of federal agencies through September 30, 2019. The measure passed the Senate by a vote of 83-16, and the House of Representatives by a vote of 300-128.

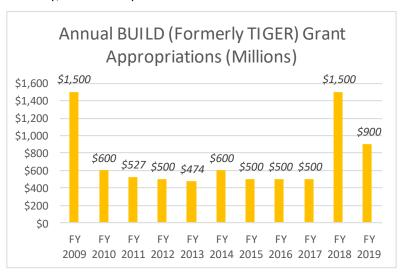
Discretionary spending authority for the Departments of Agriculture; Commerce, Justice, Science; Financial Services and General Government; Homeland Security; Interior, Environment; State, Foreign Operations; and Transportation, Housing and Urban Development (THUD) were scheduled to run out at midnight on February 15. Failure to sign H.J. Res. 31, or a continuing resolution, would have led to another partial federal government shutdown.



Transportation, Housing and Urban Development (THUD)

The THUD appropriation of the spending measure contains \$71.079 billion in discretionary budget authority, which is slightly more than FY 18 (\$70.3 billion).

The Better Utilizing Investments to Leverage Development (BUILD) Grant Program, formerly known as the TIGER Grant Program, is funded at \$900 million. This amount is \$600 million less than the \$1.5 billion enacted in FY 18, but is still more than the average of \$500 million that the TIGER Grant Program received in recent years. The measure also directs a 50-50 split between urban and rural projects.



The Federal Highway Administration's (FHWA) total budgetary resources is \$49.257 billion. Of that, obligation limitations for FHWA contract authority is set at \$45.269 billion. An additional \$3.250 billion is provided in supplementary general funds. The Federal Transit Administration (FTA) is funded at \$13.4 billion, which is \$67 million less than FY 18 enacted level. Within this amount, Capital Investment Grants are funded at \$2.6 billion, sufficient to fund all signed Full Funding Grant Agreements and continue to work on projects in the development pipeline. Transit Infrastructure Grants are funded at \$700 million to improve and modernize transit infrastructure. The Community Development Block Grant Program (CDBG) under the Department of Housing and Urban Development (HUD) is funded at \$3.3 billion.



Southern California Association of Governments 900 Wilshire Boulevard, Suite 1700, Los Angeles, California 90017

March 7, 2019

INTERIM

EXECUTIVE DIRECTOR'S

APPROVAL

To: Executive/Administration Committee (EAC)

Regional Council (RC)

Basil Panas, Chief Financial Officer, Finance, 213-236-1817,

panas@scag.ca.gov

Subject: Purchase Orders more than \$5,000 but less than \$200,000;

Contracts more than \$25,000 but less than \$200,000; and

Amendments \$5,000 but less than \$75,000

RECOMMENDED ACTION:

For Information Only - No Action Required

STRATEGIC PLAN:

From:

This item supports the following Strategic Plan Goal 7: Secure funding to support agency priorities to effectively and efficiently deliver work products.

BACKGROUND:

SCAG executed the following Purchase Orders (PO's) more than \$5,000 but less than \$200,000

<u>Vendor</u>	PO Purpose	PO Amount
The LA Hotel Downtown	2018 Economic Summit Expense	\$76,808
Mobility 21	FY19 Mobility 21 Membership Dues	\$25,000
Mileage-Based User Fee Alliance	FY19 MBUFA Member Dues	\$5,000
(MBUFA)		

SCAG executed the following Contract more than \$25,000 but less than \$200,000

Consultant/Contract #	Contract's Purpose	Amount
N/A	N/A	N/A

SCAG executed the Amendment more than \$5,000 but less than \$75,000

		Amendment
Consultant/Contract #	Amendment's Purpose	<u>Amount</u>
KOA Corporation	This amendment adds a demonstration event for	\$59,952
(18-020-C01)	the Los Angeles Department of Transportation	
	(LADOT) Safe Routes to School (SRTS) program.	
	This amendment also increases the contract	
	value from \$344,407 to \$404,359 and extends	
	the contract term from February 28, 2019 to	
	December 31, 2019.	
Civilian, Inc.	Consistent with the requirements of the Office of	\$55,536

Contract

Amendment





SCAG executed the following Contract more than \$25,000 but less than \$200,000

Consultant/Contract

(18-004-C01)

Contract's Purpose

Traffic Safety Grant, Mobile Source Air Pollution Reduction Review Committee, and General Fund (Bird Sponsorship) that funds this project, this amendment provides an additional advertising campaign which specifically helps extend the *Go Human* messaging to include new mobility options. This amendment also increases the contract value from \$1,205,633 to \$1,261,169 and extends the contract term from September 30, 2018 to December 31, 2018.

Contract Amount

ATTACHMENT(S):

- 1. Consultant 18-020-C01 Summary
- 2. Contract 18-004-C01 Summary

CONTRACT 18-020-C01 AMENDMENT 2

Consultant: KOA Corporation

Background & Scope of Work:

On July 5, 2018, SCAG awarded Contract 18-020-C01 to KOA Corporation to plan and implement four (4) Go Human Open Streets and Safety Demonstration Projects primarily in the Inland Empire as a strategy for communities to educate residents and stakeholders on active transportation safety and encouragement and showcase innovative design treatments.

This amendment adds a demonstration event for the Los Angeles Department of Transportation (LADOT) Safe Routes to School (SRTS) program. This amendment also increases the contract value from \$344,407 to \$404,359 and extends the contract term from February 28, 2019 to December 31, 2019.

Project's Benefits & Key Deliverables:

The project's benefits and key deliverables include, but are not limited to:

- This project provides opportunities where residents can experience walking and biking in a safe, low-stress and festive environment;
- This project engages communities and builds support for the development and/or implementation of bike and pedestrian plans/projects;
- This project educates participants on the benefits and strategies for incorporating active transportation into their daily activities;
- This project generates media coverage through social and traditional media outlets to educate the broader community on the benefits of active transportation and inspires a vision for a more walkable/bikable region;
- This project facilitates the development and implementation of active transportation infrastructure and programs.

Strategic Plan:

This item supports SCAG's Strategic Plan Goal 1: Produce innovative solutions that improve the quality of life for Southern Californians.

Amendment Amount:

Amendment 2 \$59,952
Amendment 1 \$8,608
Original contract value \$335,799
Total contract value is not to exceed \$404,359

This amendment does not exceed \$75,000 or 30% of the contract's original value. Therefore, in accordance with the SCAG Procurement Manual (dated 12/01/16) Section 8.3, it does not require the Regional Council's approval.

Contract Period: June 5, 2018 through December 31, 2019

Project Number: 225-3564U2.10 \$59,952

Funding source: Mobile Source Air Pollution Reduction Review Committee (MSRC)

Funding of \$59,952 is available in the FY 2018-19 budget.

Basis for the Amendment: The Consultant shall work with LADOT consultants (KOA and Nelson/Nygaard) to develop a site selection methodology to identify 3-6 school sites and event dates to host demonstration events as part of the Top 50 Schools Project. This

amendment allows for project and consultant team alignment, as well as an extension of existing efforts in conjunction with the safety demonstration materials.

CONTRACT 18-004-C01 AMENDMENT 01

Consultant: Civilian, Inc.

Background & Scope of Work:

On January 8, 2018, SCAG awarded Contract 18-004-C01 to Civilian to develop and implement a media campaign to support *Go Human*, a comprehensive Regional Active Transportation Safety and Encouragement Campaign (Campaign) to reduce vehicle versus pedestrian and bicycle collisions, while increasing levels of walking and biking in Southern California.

Consistent with the requirements of the Office of Traffic Safety Grant, Mobile Source Air Pollution Reduction Review Committee, and General Fund (Bird Sponsorship) that funds this project, this amendment provides an additional advertising campaign which specifically helps extend the *Go Human* messaging to include new mobility options. This amendment also increases the contract value from \$1,205,633 to \$1,261,169 and extends the contract term from September 30, 2018 to December 31, 2018.

Project's Benefits & Key Deliverables:

The project's benefits and key deliverables include, but are not limited to:

- An implementation plan and advertising strategy;
- Focus groups/interviews with a Summary Report of Feedback;
- Radio advertisements and advertisements through billboards, posters, online advertising, social media, digital and transit advertising;
- Media placements; and
- Advertising strategy and campaign evaluation.

Strategic Plan:

This item supports SCAG's Strategic Plan Goal 6: Deploy strategic communications to further agency priorities and foster public understanding of long-range regional planning.

Amendment Amount:

Amendment 1 \$55,536

Original contract value \$1,205,633

Total contract value is not to exceed \$1,261,169

This amendment does not exceed \$75,000 or 30% of the contract's original value. Therefore, in accordance with the SCAG Procurement Manual (dated 12/01/16) Section 8.3, it does not require the Regional Council's approval.

Contract Period: Ja

January 8, 2018 through December 31, 2018

Project Number:

800-0160.20 \$55,536

Funding source: General Fund (Bird Sponsorship)

Basis for the Amendment: SCAG received sponsorship funding from Bird Rides, Inc. (Bird) to expand the *Go Human* campaign to include graphics for new mobility options, specifically for additional graphic design work and advertising buy. By introducing scooter graphics to the *Go Human* campaign, SCAG is being responsive to mobility advancements in many of its member jurisdictions and further improving traffic safety.